# Certified Ethical Hacker (CEH) Version 9 Cert Guide

Second Edition

Michael Gregg



800 East 96th Street Indianapolis, Indiana 46240 USA

## Certified Ethical Hacker (CEH) Version 9 Cert Guide, Second Edition

Copyright ©2017 by Pearson Education, Inc.

All rights reserved. No part of this book shall be reproduced, stored in a retrieval system, or transmitted by any means, electronic, mechanical, photocopying, recording, or otherwise, without written permission from the publisher. No patent liability is assumed with respect to the use of the information contained herein. Although every precaution has been taken in the preparation of this book, the publisher and author assume no responsibility for errors or omissions. Nor is any liability assumed for damages resulting from the use of the information contained herein.

ISBN-13: 978-0-7897-5691-6 ISBN-10: 0-7897-5691-9 Library of Congress Control Number: 2017932316 Printed in the United States of America First Printing: April 2017

#### Trademarks

All terms mentioned in this book that are known to be trademarks or service marks have been appropriately capitalized. Pearson IT Certification cannot attest to the accuracy of this information. Use of a term in this book should not be regarded as affecting the validity of any trademark or service mark.

#### Warning and Disclaimer

Every effort has been made to make this book as complete and as accurate as possible, but no warranty or fitness is implied. The information provided is on an "as is" basis. The author and the publisher shall have neither liability nor responsibility to any person or entity with respect to any loss or damages arising from the information contained in this book.

#### Special Sales

For information about buying this title in bulk quantities, or for special sales opportunities (which may include electronic versions; custom cover designs; and content particular to your business, training goals, marketing focus, or branding interests), please contact our corporate sales department at corpsales@pearsoned.com or (800) 382-3419. For government sales inquiries, please contact governmentsales@pearsoned.com. For questions about sales outside the U.S., please contact intlcs@pearson.com. Editor-in-Chief Mark Taub

Product Line Manager Brett Bartow

Acquisitions Editor Michelle Newcomb

Development Editor Ellie C. Bru

Managing Editor Sandra Schroeder

Senior Project Editor Tonya Simpson

Copy Editor Bill McManus

**Indexer** Ken Johnson

Proofreader Gill Editorial Services

Technical Editor Brock Pearson

Publishing Coordinator Vanessa Evans

Cover Designer Chuti Prasertsith

Compositor Studio Galou

## **Contents at a Glance**

Introduction xxi

- **CHAPTER 1** An Introduction to Ethical Hacking 3
- CHAPTER 2 The Technical Foundations of Hacking 45
- CHAPTER 3 Footprinting and Scanning 87
- CHAPTER 4 Enumeration and System Hacking 149
- CHAPTER 5 Malware Threats 195
- CHAPTER 6 Sniffers, Session Hijacking, and Denial of Service 249
- CHAPTER 7 Web Server Hacking, Web Applications, and Database Attacks 299
- CHAPTER 8 Wireless Technologies, Mobile Security, and Attacks 355
- CHAPTER 9 IDS, Firewalls, and Honeypots 397
- CHAPTER 10 Physical Security and Social Engineering 441
- CHAPTER 11 Cryptographic Attacks and Defenses 481
- CHAPTER 12 Cloud Computing and Botnets 525
- CHAPTER 13 Final Preparation 545 Glossary 549 Index 573

#### **Online Content:**

Glossary

- APPENDIX A: Answers to the "Do I Know This Already?" Quizzes and Review Questions
- **APPENDIX B:** Memory Tables
- APPENDIX C: Memory Tables Answer Key

#### Contents

iv

Introduction xxi Chapter 1 An Introduction to Ethical Hacking 3 "Do I Know This Already?" Quiz 3 Foundation Topics 6 Security Fundamentals 6 Goals of Security 6 Risk, Assets, Threats, and Vulnerabilities 8 Backing Up Data to Reduce Risk 11 Defining an Exploit 11 Risk Assessment 12 Security Testing 13 No-Knowledge Tests (Black Box) 13 Full-Knowledge Testing (White Box) 14 Partial-Knowledge Testing (Gray Box) 14 Types of Security Tests 14 Hacker and Cracker Descriptions 16 Who Attackers Are 18 Ethical Hackers 19 Required Skills of an Ethical Hacker 20 Modes of Ethical Hacking 21 Test Plans—Keeping It Legal 24 Test Phases 25 Establishing Goals 26 Getting Approval 27 Ethical Hacking Report 28 Vulnerability Research—Keeping Up with Changes 29 Ethics and Legality 29 Overview of U.S. Federal Laws 30 Compliance Regulations 33 Payment Card Industry Data Security Standard (PCI-DSS) 34 Summary 35 Exam Preparation Tasks 35 Review All Key Topics 36

Define Key Terms 36 Hands-On Labs 36 Lab 1-1 Examining Security Policies 37 Review Questions 37 Suggested Reading and Resources 42 The Technical Foundations of Hacking Chapter 2 45 "Do I Know This Already?" Quiz 45 Foundation Topics 48 The Attacker's Process 48 Performing Reconnaissance and Footprinting 48 Scanning and Enumeration 49 Gaining Access 50 Escalation of Privilege 51 Maintaining Access 51 Covering Tracks and Planting Backdoors 51 The Ethical Hacker's Process 52 NIST SP 800-15 53 Operationally Critical Threat, Asset, and Vulnerability Evaluation 53 Open Source Security Testing Methodology Manual 54 Security and the Stack 54 The OSI Model 54 Anatomy of TCP/IP Protocols 57 The Application Layer 59 The Transport Layer 63 The Internet Layer 66 The Network Access Layer 75 Summary 76 Exam Preparation Tasks 77 Review All Key Topics 77 Complete the Tables from Memory 77 Define Key Terms 78 Exercises 78 2.1 Install a Sniffer and Perform Packet Captures - 78 2.2 List the Protocols, Applications, and Services Found at Each Layer of the Stack 79

Review Questions 80 Suggested Reading and Resources 84 Chapter 3 Footprinting and Scanning 87 "Do I Know This Already?" Quiz 87 Foundation Topics 90 Overview of the Seven-Step Information-Gathering Process 90 Information Gathering 90 Documentation 91 The Organization's Website 91 Job Boards 93 Employee and People Searches 94 EDGAR Database 97 Google Hacking 98 Usenet 103 Registrar Query 104 DNS Enumeration 107 Determining the Network Range 112 Traceroute 113 Identifying Active Machines 115 Finding Open Ports and Access Points 116 Nmap 123 SuperScan 127 THC-Amap 127 Hping 128 Port Knocking 128 War Driving 129 OS Fingerprinting 129 Active Fingerprinting Tools 131 Fingerprinting Services 133 Default Ports and Services 133 Finding Open Services 133 Mapping the Network Attack Surface 135 Manual Mapping 135 Automated Mapping 136

	Summary 137		
	Exam Preparation Tasks 138		
	Review All Key Topics 138		
Define Key Terms 138			
	Complete the Tables from Memory 139		
Command Reference to Check Your Memory			
	Exercises 140		
	3.1 Performing Passive Reconnaissance 140		
	3.2 Performing Active Reconnaissance 141		
	Review Questions 142		
	Suggested Reading and Resources 147		
Chapter 4	Enumeration and System Hacking 149		
	"Do I Know This Already?" Quiz 149		
	Foundation Topics 152		
	Enumeration 152		
	Windows Enumeration 152		
	Windows Security 155		
	NetBIOS and LDAP Enumeration 155		
	NetBIOS Enumeration Tools 158		
	SNMP Enumeration 160		
	Linux/UNIX Enumeration 161		
	NTP Enumeration 162		
	SMTP Enumeration 163		
	DNS Enumeration 163		
	System Hacking 164		
	Nontechnical Password Attacks 164		
	Technical Password Attacks 164		
	Password Guessing 165		
	Automated Password Guessing 167		
	Password Sniffing 167		
	Keylogging 168		
	Privilege Escalation and Exploiting Vulnerabilities 169		
	Exploiting an Application 170		
	Exploiting a Buffer Overflow 170		

Owning the Box 172 Windows Authentication Types 173 Cracking Windows Passwords 175 Linux Authentication and Passwords 177 Cracking Linux Passwords 180 Hiding Files and Covering Tracks 181 Rootkits 182 File Hiding 184 Summary 185 Exam Preparation Tasks 186 Review All Key Topics 186 Define Key Terms 187 Complete the Tables from Memory 187 Command Reference to Check Your Memory 187 Exercise 188 4.1 NTFS File Streaming 188 Review Questions 189 Suggested Reading and Resources 193 Chapter 5 Malware Threats 195 "Do I Know This Already?" Quiz 195 Foundation Topics 197 Viruses and Worms 197 Types and Transmission Methods of Viruses 198 Virus Payloads 200 History of Viruses 201 Well-Known Viruses 202 Virus Tools 204 Trojans 205 Trojan Types 205 Trojan Ports and Communication Methods 206 Trojan Goals 208 Trojan Infection Mechanisms 208 Effects of Trojans 210

Trojan Tools 210 Distributing Trojans 213 Covert Communication 217 Tunneling via the Internet Layer 218 Tunneling via the Transport Layer 220 Tunneling via the Application Layer 221 Port Redirection 223 Keystroke Logging and Spyware 225 Hardware Keyloggers 226 Software Keyloggers 226 Spyware 227 Malware Countermeasures 228 Detecting Malware 228 Antivirus 231 Analyzing Malware 234 Static Analysis 234 Dynamic Analysis 236 Summary 239 Exam Preparation Tasks 239 Review All Key Topics 240 Define Key Terms 240 Command Reference to Check Your Memory 240 Exercises 241 Finding Malicious Programs 241 5.1 5.2 Using Process Explorer 242 Review Questions 243 Suggested Reading and Resources 247 Chapter 6 Sniffers, Session Hijacking, and Denial of Service 249 "Do I Know This Already?" Quiz 249 Foundation Topics 252 Sniffers 252 Passive Sniffing 253 Active Sniffing 253

Address Resolution Protocol 254 ARP Poisoning and MAC Flooding 255 Tools for Sniffing 262 Wiresbark 262 Other Sniffing Tools 265 Sniffing and Spoofing Countermeasures 266 Session Hijacking 267 Transport Layer Hijacking 267 Identify and Find an Active Session 268 Predict the Sequence Number 269 Take One of the Parties Offline 270 Take Control of the Session 270 Application Layer Hijacking 271 Session Sniffing 271 Predictable Session Token ID 271 Man-in-the-Middle Attacks 272 Man-in-the-Browser Attacks 272 Client-Side Attacks 272 Session Replay Attacks 274 Session Fixation Attacks 274 Session Hijacking Tools 274 Preventing Session Hijacking 277 Denial of Service and Distributed Denial of Service 278 DoS Attack Techniques 280 Bandwidth Attacks 280 SYN Flood Attacks 281 ICMP Attacks 281 Peer-to-Peer Attacks 282 Program- and Application-Level Attacks 282 Permanent DoS Attacks 283 Distributed Denial of Service 284 DDoS Tools 285 DoS and DDOS Countermeasures 287

Summary 290 Exam Preparation Tasks 291 Review All Key Topics 291 Define Key Terms 291 Exercises 292 6.1 Scanning for DDoS Programs 292 Using SMAC to Spoof Your MAC Address 292 6.2 Review Questions 293 Suggested Reading and Resources 297 Chapter 7 Web Server Hacking, Web Applications, and Database Attacks 299 "Do I Know This Already?" Quiz 299 Foundation Topics 302 Web Server Hacking 302 Scanning Web Servers 304 Banner Grabbing and Enumeration 304 Web Server Vulnerability Identification 309 Attacking the Web Server 309 DoS/DDoS Attacks 310 DNS Server Hijacking and DNS Amplification Attacks 310 Directory Traversal 311 Man-in-the-Middle Attacks 313 Website Defacement 313 Web Server Misconfiguration 313 HTTP Response Splitting 314 Web Server Password Cracking 314 **IIS Vulnerabilities** 315 Automated Exploit Tools 316 Securing Web Servers 318 Web Application Hacking 320 Unvalidated Input 321 Parameter/Form Tampering 321 Injection Flaws 322 Cross-Site Scripting and Cross-Site Request Forgery Attacks 323

Hidden Field Attacks 325 Other Web Application Attacks 326 Attacking Web-Based Authentication 328 Web-Based Password Cracking and Authentication Attacks 329 Cookies 333 URL Obfuscation 334 Intercepting Web Traffic 335 Securing Web Applications 337 Database Hacking 339 Identifying SQL Servers 340 SQL Injection Vulnerabilities 341 SQL Injection Hacking Tools 344 Summary 345 Exam Preparation Tasks 346 Review All Key Topics 346 Exercise 346 7.1 Review CVEs and Buffer Overflows 346 Review Questions 347 Suggested Reading and Resources 352 **Chapter 8** Wireless Technologies, Mobile Security, and Attacks 355 "Do I Know This Already?" Quiz 355 Foundation Topics 358 Wireless Technologies 358 Wireless History 358 Satellite TV 358 Cordless Phones 359 Mobile Device Operation and Security 360 Mobile Device Concerns 362 Mobile Device Platforms 363 Android 364 iOS 366 Windows Phone 367 BlackBerry 367 Mobile Device Management and Protection 368

Bluetooth 368 Wireless LANs 370 Wireless LAN Basics 370 Wireless LAN Frequencies and Signaling 372 Wireless LAN Security 373 Wireless LAN Threats 376 Eavesdropping 378 Configured as Open Authentication 378 Rogue and Unauthorized Access Points 379 Denial of Service (DoS) 380 Wireless Hacking Tools 381 Discover Wi-Fi Networks 381 Perform GPS Mapping 383 Wireless Traffic Analysis - 383 Launch Wireless Attacks 383 Crack and Compromise the Wi-Fi Network 384 Securing Wireless Networks 384 Defense in Depth 384 Site Survey 386 Robust Wireless Authentication 388 Misuse Detection 389 Summary 389 Exam Preparation Tasks 390 Review All Key Topics 390 Define Key Terms 390 Review Questions 391 Suggested Reading and Resources 394 Chapter 9 IDS, Firewalls, and Honeypots 397 "Do I Know This Already?" Quiz 397 Foundation Topics 400 Intrusion Detection Systems 400 IDS Types and Components 400 Pattern Matching and Anomaly Detection 403 Snort 404

IDS Evasion 407 Flooding 408 Insertion and Evasion 408 Session Splicing 408 Shellcode Attacks 409 Other IDS Evasion Techniques 409 IDS Evasion Tools 411 Firewalls 412 Firewall Types 412 Network Address Translation 413 Packet Filters 414 Application and Circuit-Level Gateways 416 Stateful Inspection 416 Identifying Firewalls 417 Bypassing Firewalls 421 Honeypots 428 Types of Honeypots 429 Detecting Honeypots 430 Summary 431 Exam Preparation Tasks 432 Review All Key Topics 432 Define Key Terms 432 Review Questions 433 Suggested Reading and Resources 437 Physical Security and Social Engineering 441 Chapter 10 "Do I Know This Already?" Quiz 441 Foundation Topics 444 Physical Security 444 Threats to Physical Security 444 Physical Security for Documentation and Storage Media 448 Equipment Controls 449 Locks 449 Fax Machines 454 Area Controls 456

Location Data and Geotagging 456 Facility Controls 458 Personal Safety Controls 461 Fire Prevention, Detection, and Suppression 461 Physical Access Controls 462 Authentication 462 Defense in Depth 463 Social Engineering 463 Six Types of Social Engineering 464 Person-to-Person Social Engineering 464 Computer-Based Social Engineering 465 Phishing, Social Networking, and Targeted Attacks 465 Reverse Social Engineering 468 Policies and Procedures 468 Employee Hiring and Termination Policies 469 Help Desk Procedures and Password Change Policies 469 Employee Identification 469 Privacy Policies 470 Governmental and Commercial Data Classification 470 User Awareness 471 Summary 473 Exam Preparation Tasks 473 Review All Key Topics 473 Define Key Terms 474 Exercise 474 10.1 Encrypting Data at Rest for Added Physical Security 474 Review Questions 475 Suggested Reading and Resources 479 Chapter 11 Cryptographic Attacks and Defenses 481 "Do I Know This Already?" Quiz 482 Foundation Topics 484 Functions of Cryptography 484 History of Cryptography 485 Algorithms 487

Symmetric Encryption 488 Data Encryption Standard (DES) 489 Advanced Encryption Standard (AES) 492 Rivest Cipher 492 Asymmetric Encryption (Public Key Encryption) 492 RSA 493 Diffie-Hellman 494 ElGamal 494 Elliptic Curve Cryptography (ECC) 494 Hashing 495 Digital Signature 496 Steganography 497 Digital Certificates 502 Public Key Infrastructure 503 Trust Models 504 Single-Authority Trust 505 Hierarchical Trust 505 Web of Trust 506 506 Protocols, Applications, and Attacks Encryption Cracking and Tools 509 Weak Encryption 512 Encryption-Cracking Tools 514 Summary 515 Exam Preparation Tasks 515 Review All Key Topics 515 Define Key Terms 516 Exercises 516 11.1 Examining an SSL Certificate 516 11.2 Using PGP 517 11.3 Using a Steganographic Tool to Hide a Message 518 Review Questions 518 Suggested Reading and Resources 523

Chapter 12	Cloud Computing and Botnets 525
	"Do I Know This Already?" Quiz 525
	Foundation Topics 528
	Cloud Computing 528
	Cloud Computing Issues and Concerns 530
	Cloud Computing Attacks 532
	Cloud Computing Security 533
	Botnets 533
	Botnet Countermeasures 536
	Summary 539
	Exam Preparation Tasks 539
	Review All Key Topics 539
	Define Key Terms 540
	Exercise 540
	12.1 Scanning for DDoS Programs 540
	Review Questions 541
	Suggested Reading and Resources 543
Chapter 13	Final Preparation 545
	Hands-on Activities 545
	Suggested Plan for Final Review and Study 545
	Summary 547
Glossary 54	19
Index 573	
Online Conte	nt:
Glossary	
Appendix A	Answers to the "Do I Know This Already?" Quizzes and Review Questions
Appendix B:	Memory Tables
Appendix C:	Memory Tables Answer Key

## About the Author

**Michael Gregg** (CISSP, SSCP, CISA, MCSE, MCT, CTT+, A+, N+, Security+, CCNA, CASP, CISA, CISM, CEH, CHFI, and GSEC) is the founder and president of Superior Solutions, Inc., a Houston, Texas-based IT security consulting firm. Superior Solutions performs security assessments and penetration testing for Fortune 1000 firms. The company has performed security assessments for private, public, and governmental agencies. Its Houston-based team travels the country to assess, audit, and provide training services.

Michael is responsible for working with organizations to develop cost-effective and innovative technology solutions to security issues and for evaluating emerging technologies. He has more than 20 years of experience in the IT field and holds two associate's degrees, a bachelor's degree, and a master's degree. In addition to coauthoring the first, second, and third editions of *Security Administrator Street Smarts*, Michael has written or co-authored 14 other books, including *Build Your Own Security Lab: A Field Guide for Network Testing* (Wiley, 2008); *Hack the Stack: Using Snort and Ethereal to Master the 8 Layers of an Insecure Network* (Syngress, 2006); *Certified Ethical Hacker Exam Prep 2* (Que, 2006); and *Inside Network Security Assessment: Guarding Your IT Infrastructure* (Sams, 2005).

Michael has been quoted in newspapers such as the *New York Times* and featured on various television and radio shows, including NPR, ABC, CBS, Fox News, and others, discussing cyber security and ethical hacking. He has created more than a dozen IT security training classes. He has created and performed video instruction on many security topics, such as cyber security, CISSP, CISA, Security+, and others.

When not consulting, teaching, or writing, Michael enjoys 1960s muscle cars and has a slot in his garage for a new project car.

You can reach Michael by email at MikeG@thesolutionfirm.com.

## Dedication

In loving memory of my mother-in-law, Elvira Estrello Cuellar, who always stood behind me, encouraged me, and prayed that all my dreams would come true.

## Acknowledgments

I would like to offer a big thank-you to Christine, for her help and understanding during the long hours that such a project entails. I also want to thank Curley, Betty, and all of my family. A special thanks to the people of Pearson IT Certification, who helped make this project a reality.

Finally, I would like to acknowledge all the dedicated security professionals who contributed "In the Field" elements for this publication. They include Darla Bryant, Jim Cowden, Laura Chappell, Clement Dupuis, Rodney Fournier, Pete Herzog, Bryce Galbraith, Steve Kalman, George Mays, Shawn Merdinger, Mark "Fat Bloke" Osborn, Donald L. Pipkin, Shondra Schneider, and Allen Taylor.

## We Want to Hear from You!

As the reader of this book, *you* are our most important critic and commentator. We value your opinion and want to know what we're doing right, what we could do better, what areas you'd like to see us publish in, and any other words of wisdom you're willing to pass our way.

We welcome your comments. You can email or write to let us know what you did or didn't like about this book—as well as what we can do to make our books better.

Please note that we cannot help you with technical problems related to the topic of this book.

When you write, please be sure to include this book's title and author as well as your name and email address. We will carefully review your comments and share them with the author and editors who worked on the book.

Email: feedback@pearsonitcertification.com

Mail: Pearson IT Certification ATTN: Reader Feedback 800 East 96th Street Indianapolis, IN 46240 USA

## **Reader Services**

Register your copy of *Certified Ethical Hacker (CEH) Version 9 Cert Guide* at www.pearsonitcertification.com for convenient access to downloads, updates, and corrections as they become available. To start the registration process, go to www.pearsonitcertification.com/register and log in or create an account\*. Enter the product ISBN 9780789756916 and click Submit. When the process is complete, you will find any available bonus content under Registered Products.

\*Be sure to check the box that you would like to hear from us to receive exclusive discounts on future editions of this product.

## Introduction

The EC-Council Certified Ethical Hacker (CEH) exam has become the leading ethical hacking certification available today. CEH is recognized by both employers and the industry as providing candidates with a solid foundation of hands-on security testing skills and knowledge. The CEH exam covers a broad range of security concepts to prepare candidates for the technologies that they are likely to be working with if they move into a role that requires hands-on security testing.

Let's talk some about what this book is. It offers you the information for what you need to know to pass the exam. It's highly recommend that you spend time with the tools and software discussed in the book. You should also complete a number of practice tests to become more comfortable with the type of questions that you will see on the exam and get used to completing 125 questions in four hours. Depending on your personal study habits or learning style, you might benefit from buying this book *and* taking a class.

Cert Guides are meticulously crafted to give you the best possible learning experience for the particular characteristics of the technology covered and the actual certification exam. The instructional design implemented in the Cert Guides reflects the nature of the CEH certification exam. The Cert Guides provide you with the factual knowledge base you need for the exams, and then take it to the next level with exercises and exam questions that require you to engage in the analytic thinking needed to pass the CEH exam.

EC-Council recommends that the typical candidate for this exam have a minimum of 2 years of experience in IT security. In addition, EC-Council recommends that candidates have preexisting knowledge of networking, TCP/IP, and basic computer knowledge.

Now let's briefly discuss what this book is not. It is not a book designed to teach you advanced hacking techniques or the latest hack. This book's goal is to prepare you for the CEH 312-50 exam, and it is targeted to those with some networking, OS, and systems knowledge. It provides basics to get you started in the world of ethical hacking and prepare you for the exam. Those wanting to become experts in this field should be prepared for additional reading, training, and practical experience.

## How to Use This Book

This book uses several key methodologies to help you discover the exam topics on which you need more review, to help you fully understand and remember those details, and to help you prove to yourself that you have retained your knowledge of those topics. Therefore, this book does not try to help you pass the exams only by memorization but by truly learning and understanding the topics. The book includes many features that provide different ways to study so you can be ready for the exam. If you understand a topic when you read it but do not study it any further, you probably will not be ready to pass the exam with confidence. The features included in this book give you tools that help you determine what you know, review what you know, better learn what you don't know, and be well prepared for the exam. These tools include

- "Do I Know This Already?" Quizzes: Each chapter begins with a quiz that helps you determine the amount of time you need to spend studying that chapter. The answers are provided in Appendix A, "Answers to the 'Do I Know This Already?' Quizzes and Review Questions," available for download on the companion website.
- Foundation Topics: These are the core sections of each chapter. They explain the tools, hacking concepts, and their configuration for the topics in that chapter.
- Exam Preparation Tasks: This section lists a series of study activities that you should complete after reading the "Foundation Topics" section. Each chapter includes the activities that make the most sense for studying the topics in that chapter. The activities include
  - Review All Key Topics: The Key Topic icon appears next to the most important items in the "Foundation Topics" section of the chapter. The Review All Key Topics activity lists the key topics from the chapter and their page numbers. Although the contents of the entire chapter could be on the exam, you should definitely know the information listed in each key topic. Review these topics carefully.
  - Define Key Terms: Although certification exams might be unlikely to ask a question such as "Define this term," the CEH 312-50 exam requires you to learn and know a lot of tools and how they are used. This section lists some of the most important terms from the chapter, asking you to write a short definition and compare your answer to the Glossary.
  - Complete the Tables from Memory: Like most certification guides from Pearson IT Certification, this book purposefully organizes information into tables and lists for easier study and review. Rereading these tables can prove very useful before the exam. However, it is easy to skim over the tables without paying attention to every detail, especially when you remember having seen the table's contents when reading the chapter.

Instead of simply reading the tables in the various chapters, Appendix B, "Memory Tables," and Appendix C, "Memory Tables Answer Key," provide another review tool. Appendix B lists partially completed versions of many of the tables from the book. You can open Appendix B (a PDF on

the companion website page to this book) and print the appendix. For review, attempt to complete the tables.

Appendix C, also a PDF located on the companion website page, lists the completed tables to check yourself. You can also just refer to the tables as printed in the book.

- Exercises: One or more sample exercises at the end of each chapter list a series of tasks for you to practice, which apply the lessons from the chapter in a real-world setting.
- Command Reference to Check Your Memory: Chapters 3, 4, and 5 each include a command table that lists commonly used tools and their corresponding commands and descriptions.
- Review Questions: Each chapter includes review questions to help you confirm that you understand the content you just covered. The answers are provided in Appendix A, "Answers to the 'Do I Know This Already?' Quizzes and Review Questions."

## **Companion Website**

This book's companion website gives you access to the Pearson Test Prep software (both online and Windows desktop versions) with two full practice exams, a PDF of the Glossary, and PDFs of Appendixes A, B, and C. To access the companion website, simply follow these steps:

- 1. Register your book by going to http://www.pearsonitcertification.com/register and entering the ISBN: 9780789756916.
- 2. Respond to the challenge questions.
- 3. Go to your account page and click the **Registered Products** tab.
- 4. Click the Access Bonus Content link under the product listing.

## **Pearson Test Prep Practice Test Software**

This book comes complete with the Pearson Test Prep practice test software containing two full exams. These practice tests are available to you either online or as an offline Windows application. To access the practice exams that were developed with this book, please see the instructions in the card inserted in the sleeve in the back of the book. This card includes a unique access code that enables you to activate your exams in the Pearson Test Prep software.

#### Accessing the Pearson Test Prep Software Online

The online version of this software can be used on any device with a browser and connectivity to the Internet, including desktop machines, tablets, and smartphones. To start using your practice exams online, simply follow these steps:

- 1. Go to http://www.pearsontestprep.com.
- 2. Select Pearson IT Certification as your product group.
- **3.** Enter your email/password for your account. If you don't have a Pearson IT Certification account, you will need to establish one by going to http://www.pearsonitcertification.com/join.
- 4. In the My Products tab, click the Activate New Product button.
- **5.** Enter the access code printed on the insert card in the back of your book to activate your product.
- **6.** The product will now be listed in your My Products page. Click the **Exams** button to launch the exam settings screen and start your exam.

#### Accessing the Pearson Test Prep Software Offline

If you wish to study offline, you can download and install the Windows version of the Pearson Test Prep software. There is a download link for this software on the book's companion website, or you can just enter this link in your browser:

http://www.pearsonitcertification.com/content/downloads/pcpt/engine.zip

To access the book's companion website and the software, simply follow these steps:

- 1. Register your book by going to: http://www.pearsonitcertification.com/ register and entering the ISBN: 9780789756916.
- 2. Respond to the challenge questions.
- 3. Go to your account page and click the Registered Products tab.
- 4. Click the Access Bonus Content link under the product listing.
- **5.** Click the **Install Pearson Test Prep Desktop Version** link under the Practice Exams section of the page to download the software.
- 6. After the software finishes downloading, unzip all the files on your computer.
- **7.** Double-click the application file to start the installation, and follow the onscreen instructions to complete the registration.
- 8. When the installation is complete, launch the application and click the Activate Exam button on the My Products tab.

- 9. Click the Activate a Product button in the Activate Product Wizard.
- **10.** Enter the unique access code found on the card in the sleeve in the back of your book and click the **Activate** button.
- **11.** Click **Next** and then click **Finish** to download the exam data to your application.
- **12.** You can now start using the practice exams by selecting the product and clicking the **Open Exam** button to open the exam settings screen.

Note that the offline and online versions will synch together, so saved exams and grade results recorded on one version will be available to you on the other as well.

#### **Customizing Your Exams**

Once you are in the exam settings screen, you can choose to take exams in one of three modes:

- Study Mode
- Practice Exam Mode
- Flash Card Mode

Study Mode allows you to fully customize your exams and review the answers as you are taking the exam. This is typically the mode you would use first to assess your knowledge and identify information gaps. Practice Exam Mode locks certain customization options, as it is presenting a realistic exam experience. Use this mode when you are preparing to test your exam readiness. Flash Card Mode strips out the answers and presents you with only the question stem. This mode is great for late-stage preparation when you really want to challenge yourself to provide answers without the benefit of seeing multiple-choice options. This mode will not provide the detailed score reports that the other two modes will, so it should not be used if you are trying to identify knowledge gaps.

In addition to these three modes, you will be able to select the source of your questions. You can choose to take exams that cover all of the chapters or you can narrow your selection to just a single chapter or the chapters that make up specific parts in the book. All chapters are selected by default. If you want to narrow your focus to individual chapters, simply deselect all the chapters and then select only those on which you wish to focus in the Objectives area.

You can also select the exam banks on which to focus. Each exam bank comes complete with a full exam of questions that cover topics in every chapter. The two exams printed in the book are available to you as well as two additional exams of unique questions. You can have the test engine serve up exams from all four banks or just from one individual bank by selecting the desired banks in the exam bank area.

There are several other customizations you can make to your exam from the exam settings screen, such as the time of the exam, the number of questions served up, whether to randomize questions and answers, whether to show the number of correct answers for multiple-answer questions, or whether to serve up only specific types of questions. You can also create custom test banks by selecting only questions that you have marked or questions on which you have added notes.

#### **Updating Your Exams**

If you are using the online version of the Pearson Test Prep software, you should always have access to the latest version of the software as well as the exam data. If you are using the Windows desktop version, every time you launch the software, it will check to see if there are any updates to your exam data and automatically download any changes that were made since the last time you used the software. This requires that you are connected to the Internet at the time you launch the software.

Sometimes, due to many factors, the exam data may not fully download when you activate your exam. If you find that figures or exhibits are missing, you may need to manually update your exams.

To update a particular exam you have already activated and downloaded, simply click the **Tools** tab and click the **Update Products** button. Again, this is only an issue with the desktop Windows application.

If you wish to check for updates to the Pearson Test Prep exam engine software, Windows desktop version, simply click the **Tools** tab and click the **Update Application** button. This will ensure you are running the latest version of the software engine.

#### **Premium Edition eBook and Practice Tests**

This book includes an exclusive offer for 70 percent off the Premium Edition eBook and Practice Tests edition of this title. See the coupon code included with the cardboard sleeve for information on how to purchase the Premium Edition.

#### **End-of-Chapter Review Tools**

Chapters 1 through 12 each have several features in the "Exam Preparation Tasks" and "Review Questions" sections at the end of the chapter. You might have already worked through these in each chapter. However, you might also find it helpful to use these tools again as you make your final preparations for the exam.

## **Goals and Methods**

The most important and somewhat obvious goal of this book is to help you pass the CEH exam. In fact, if the primary objective of this book was different, the book's title would be misleading; however, the methods used in this book to help you pass the CEH exam are designed to also make you much more knowledgeable about how penetration testers do their job. While this book and the practice tests together have more than enough questions to help you prepare for the actual exam, the method in which they are used is not to simply make you memorize as many questions and answers as you possibly can.

One key methodology used in this book is to help you discover the exam topics and tools that you need to review in more depth. Remember that the CEH exam will expect you to understand not only hacking concepts but also common tools. So, this book does not try to help you pass by memorization, but helps you truly learn and understand the topics and when specific tools should be used. This book will help you pass the CEH exam by using the following methods:

- Helping you discover which test topics you have not mastered
- Providing explanations and information to fill in your knowledge gaps
- Supplying exercises and scenarios that enhance your ability to recall and deduce the answers to test questions
- Providing practice exercises on the topics and the testing process via test questions in the practice tests

## Who Should Read This Book?

This book is not designed to be a general security book or one that teaches network defenses. This book looks specifically at how attackers target networks, what tools attackers use, and how these techniques can be used by ethical hackers. Overall, this book is written with one goal in mind: to help you pass the exam.

So, why should you want to pass the CEH exam? Because it's one of the leading entry-level hacking certifications. It is also featured as part of DoD Directive 8140, and having the certification might mean a raise, a promotion, or other recognition. It's also a chance to enhance your résumé and to demonstrate that you are serious about continuing the learning process and that you're not content to rest on your laurels. Or one of many other reasons.

## **Strategies for Exam Preparation**

Although this book is designed to prepare you to take and pass the CEH certification exam, there are no guarantees. Read this book, work through the questions and exercises, and when you feel confident, take the practice exams and additional exams provided in the test software. Your results should tell you whether you are ready for the real thing.

When taking the actual certification exam, make sure that you answer all the questions before your time limit expires. Do not spend too much time on any one question. If you are unsure about the answer to a question, answer it as best as you can, and then mark it for review.

Remember that the primary objective is not to pass the exam but to understand the material. When you understand the material, passing the exam should be simple. Knowledge is a pyramid; to build upward, you need a solid foundation. This book and the CEH certification are designed to ensure that you have that solid foundation.

Regardless of the strategy you use or the background you have, the book is designed to help you get to the point where you can pass the exam with the least amount of time required. For instance, there is no need for you to practice or read about scanning and Nmap if you fully understand the tool already. However, many people like to make sure that they truly know a topic and therefore read over material that they already know. Several book features will help you gain the confidence that you need to be convinced that you know some material already, and to help you know what topics you need to study more.

## How This Book Is Organized

Although this book could be read cover to cover, it is designed to be flexible and allow you to easily move between chapters and sections of chapters to cover just the material that you need more work with. Chapter 1 provides an overview of ethical hacking and reviews some basics. Chapters 2 through 12 are the core chapters. If you do intend to read them all, the order in the book is an excellent sequence to use.

The core chapters, Chapters 2 through 12, cover the following topics:

- Chapter 2, "The Technical Foundations of Hacking"—This chapter discusses basic techniques that every security professional should know. This chapter reviews TCP/IP and essential network knowledge.
- **Chapter 3, "Footprinting and Scanning"**—This chapter discusses the basic ideas behind target selection and footprinting. The chapter reviews what type of information should be researched during footprinting and how passive and active footprinting and scanning tools should be used.

- Chapter 4, "Enumeration and System Hacking"—This chapter covers enumeration, a final chance to uncover more detailed information about a target before system hacking. System hacking introduces the first step at which the hacker is actually exploiting a vulnerability in systems.
- Chapter 5, "Malware Threats"—This chapter examines all types of malware, including Trojans, worms, and viruses, and examines how malware is analyzed. This can include both static and dynamic analysis of malicious code.
- Chapter 6, "Sniffers, Session Hijacking, and Denial of Service"—This chapter covers sniffing tools such as Wireshark. The chapter examines the difference in passive and active sniffing. It also reviews session hijacking and DoS, DDoS, and botnet techniques.
- Chapter 7, "Web Server Hacking, Web Applications, and Database Attacks"—This chapter covers the basics of web hacking, application attacks, and how SQL injection works.
- Chapter 8, "Wireless Technologies, Mobile Security, and Attacks"— This chapter examines the underlying technology of wireless technologies, mobile devices, Android, iOS, and Bluetooth.
- Chapter 9, "IDS, Firewalls, and Honeypots"—This chapter discusses how attackers bypass intrusion detection systems and firewalls. This chapter also reviews honeypots and honeynets and how they are used to jail attackers.
- Chapter 10, "Physical Security and Social Engineering"—This chapter covers the fundamentals of social engineering attacks and introduces the concept that not all attacks are technical in nature. Attacks can be technical, social, or even physical. Finally, this chapter reviews important concepts of penetration testing.
- Chapter 11, "Cryptographic Attacks and Defenses"—This chapter covers the fundamentals of attacking cryptographic systems and how tools such as encryption can be used to protect critical assets.
- Chapter 12, "Cloud Computing and Botnets"—This chapter covers the fundamentals of cloud computing and reviews common cloud modeling types. The chapter reviews common cloud security issues and examines penetration testing concerns. The chapter also examines botnets and examines how they are used, detected, and dealt with.



#### This chapter covers the following topics:

- Security Fundamentals: You need to understand the security triad confidentiality, integrity, and availability—because they form the basis on which all security is built.
- Security Testing: It is important to realize that ethical hackers differ from hackers in that ethical hackers perform activities only after obtaining written permission from the client that different types of tests can be performed.
- Hacker and Cracker Descriptions: Hackers can be known by many names. You should know these and what motivates various types of hacking attacks.
- Ethical Hackers: Ethical hackers perform security tests to strengthen the organization for which they work. You need to know the standards by which they work to perform their jobs ethically and effectively.
- **Test Plans—Keeping It Legal:** Test plans and deliverables usually include reports and data that detail the types of vulnerabilities discovered.
- Ethics and Legality: Knowledge of the legal environment is critical because you must ensure and maintain proper legal standing. In the United States, federal laws 18 U.S. Code Sections 1029 and 1030 are two such laws.

This chapter introduces you to the world of ethical hacking. Ethical hacking is a form of legal hacking done with the permission of an organization to help increase its security. This chapter discusses many of the business aspects of penetration (pen) testing. How should a pen test be performed, what types can be performed, what the legal requirements are, and what type of report should be delivered are all basic items that you need to know before you perform any type of security testing. However, first, you need to review some security basics. That's right, as my mom always said, "You must walk before you can run!" This chapter starts with a discussion of confidentiality, integrity, and availability. Next, it moves on to the subject of risk analysis, and it finishes up with the history of hacking and a discussion of some of the pertinent laws.

## An Introduction to Ethical Hacking

**CAUTION** Nothing contained in this book is intended to teach or encourage the use of security tools or methodologies for illegal or unethical purposes. Always act in a responsible manner. Make sure you have written permission from the proper individuals before you use any of the tools or techniques described in this book. Always obtain permission before installing any security tools on a network.

## "Do I Know This Already?" Quiz

The "Do I Know This Already?" quiz allows you to assess whether you should read this entire chapter thoroughly or jump to the "Exam Preparation Tasks" section. If you are in doubt about your answers to these questions or your own assessment of your knowledge of the topics, read the entire chapter. Table 1-1 lists the major headings in this chapter and their corresponding "Do I Know This Already?" quiz questions. You can find the answers in Appendix A, "Answers to the 'Do I Know This Already?' Quizzes and Review Questions."

Foundation Topics Section	Questions	
Security Fundamentals	1	
Security Testing	8–10	
Hacker and Cracker Descriptions	3, 4, 7	
Ethical Hackers	5	
Test Plans—Keeping It Legal	6	
Ethics and Legality	2	

 Table 1-1
 "Do I Know This Already?" Section-to-Question Mapping

**CAUTION** The goal of self-assessment is to gauge your mastery of the topics in this chapter. If you do not know the answer to a question or are only partially sure of the answer, you should mark that question as wrong for purposes of the self-assessment. Giving yourself credit for an answer you incorrectly guess skews your self-assessment results and might provide you with a false sense of security.

- 1. What are the three main tenants of security?
  - a. Confidentiality, integrity, and availability
  - b. Authorization, authentication, and accountability
  - c. Deter, delay, and detect
  - d. Acquire, authenticate, and analyze
- **2.** Which of the following laws pertains to accountability for public companies relating to financial information?
  - a. FISMA
  - **b.** SOX
  - **c.** 18 U.S.C. 1029
  - **d.** 18 U.S.C. 1030
- **3.** Which type of testing occurs when individuals know the entire layout of the network?
  - a. Black box
  - **b.** Gray box
  - **c.** White box
  - **d.** Blind testing
- 4. Which type of testing occurs when you have no knowledge of the network?
  - a. Black box
  - **b.** Gray box
  - **c.** White box
  - **d.** Blind testing
- **5.** Which form of testing occurs when insiders are not informed of the pending test?
  - a. Black box
  - **b.** Gray box
  - **c.** White box
  - d. Blind testing

- 6. How is ethical hacking different from simple hacking?
  - a. Ethical hackers never launch exploits.
  - **b.** Ethical hackers have written permission.
  - **c.** Ethical hackers act with malice.
  - d. Ethical hackers have permission.
- 7. Which type of hacker is considered a good guy?
  - **a.** White hat
  - **b.** Gray hat
  - c. Black hat
  - d. Suicide hacker
- 8. Which type of hacker is considered unethical?
  - **a.** White hat
  - **b.** Gray hat
  - **c.** Black hat
  - **d.** Brown hat
- **9.** Which type of hacker will carry out an attack even if the result could be a very long prison term?
  - a. White hat
  - **b.** Gray hat
  - c. Black hat
  - d. Suicide hacker
- **10.** Which type of hacker performs both ethical and unethical activities?
  - a. White hat
  - **b.** Gray hat
  - c. Black hat
  - d. Suicide hacker

### **Foundation Topics**

## **Security Fundamentals**

Security is about finding a balance, as all systems have limits. No one person or company has unlimited funds to secure everything, and we cannot always take the most secure approach. One way to secure a system from network attack is to unplug it and make it a standalone system. Although this system would be relatively secure from Internet-based attackers, its usability would be substantially reduced. The opposite approach of plugging it in directly to the Internet without any firewall, antivirus, or security patches would make it extremely vulnerable, yet highly accessible. So, here again, you see that the job of security professionals is to find a balance somewhere between security and usability. Figure 1-1 demonstrates this concept. What makes this so tough is that companies face many more different challenges today than in the past. Whereas many businesses used to be bricks and mortar, they are now bricks and clicks. Modern businesses face many challenges, such as the increased sophistication of cyber criminals and the evolution of advanced persistent threats.

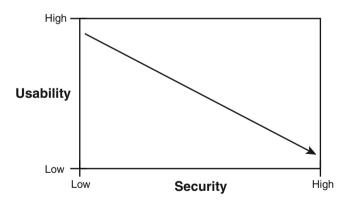


Figure 1-1 Security Versus Usability

To find this balance and meet today's challenges, you need to know what the goals of the organization are, what security is, and how to measure the threats to security. The next section discusses the goals of security.



#### **Goals of Security**

There are many ways in which security can be achieved, but it's universally agreed that the security triad of confidentiality, integrity, and availability (CIA) form the basic building blocks of any good security initiative.

Confidentiality addresses the secrecy and privacy of information. Physical examples of confidentiality include locked doors, armed guards, and fences. In the logical world, confidentiality must protect data in storage and in transit. For a real-life example of the failure of confidentiality, look no further than the recent news reports that have exposed how several large-scale breaches in confidentiality were the fault of corporations, such as Yahoo's loss of a billion passwords that occurred in the 2012 and 2013 timeframe and was reported in 2016 or the August 2016 revelation that more than 68 million Dropbox users had their usernames and passwords compromised in 2012. The graphic shown in Figure 1-2 from www.informationisbeautiful.net shows the scope of security breaches over the past several years. It offers a few examples of the scope of personally identifiable information (PII) that has been exposed.

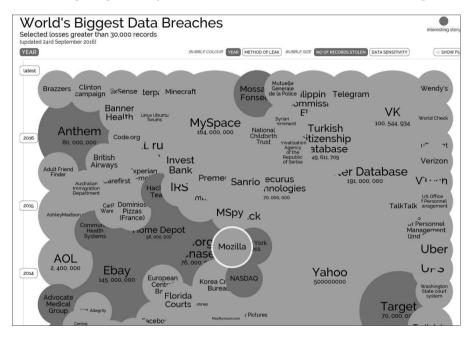


Figure 1-2 World's Biggest Data Breaches as of September 2016

Integrity is the second piece of the CIA security triad. Integrity provides for the correctness of information. It allows users of information to have confidence in its correctness. Correctness doesn't mean that the data is accurate, just that it hasn't been modified in storage or transit. Integrity can apply to paper or electronic documents. It is much easier to verify the integrity of a paper document than an electronic one. Integrity in electronic documents and data is much more difficult to protect than in paper ones. Integrity must be protected in two modes: storage and transit. Information in storage can be protected if you use access and audit controls. Cryptography can also protect information in storage through the use of hashing algorithms. Real-life examples of this technology can be seen in programs such as Tripwire, MD5Sum, and Windows Resource Protection (WRP). Integrity in transit can be ensured primarily by the protocols used to transport the data. These security controls include hashing and cryptography.

Availability is the third leg of the CIA triad. Availability simply means that when a legitimate user needs the information, it should be available. As an example, access to a backup facility 24×7 does not help if there are no updated backups from which to restore. Similarly, cloud storage is of no use if the cloud provider is down. Service-level agreements (SLA) are one way availability can be ensured, and backups are another. Backups provide a copy of critical information should files and data be destroyed or equipment fail. Failover equipment is another way to ensure availability. Systems such as redundant array of inexpensive disks (RAID) and services such as redundant sites (hot, cold, and warm) are two other examples. Disaster recovery is tied closely to availability, as it's all about getting critical systems up and running quickly. Denial of service (DoS) is an attack against availability. Figure 1-3 shows an example of the CIA triad.

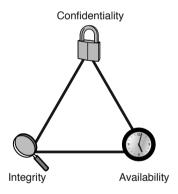


Figure 1-3 The CIA Triad

#### Risk, Assets, Threats, and Vulnerabilities

As with any new technology topic, to better understand the security field, you must learn the terminology that is used. To be a security professional, you need to understand the relationship between risk, threats, assets, and vulnerabilities.

Risk is the probability or likelihood of the occurrence or realization of a threat. There are three basic elements of risk: assets, threats, and vulnerabilities. To deal with risk, the U.S. federal government has adopted a risk management framework (RMF). The RMF process is based on the key concepts of mission- and risk-based, cost-effective,

and enterprise information system security. NIST Special Publication 800-37, "Guide for Applying the Risk Management Framework to Federal Information Systems," transforms the traditional Certification and Accreditation (C&A) process into the sixstep Risk Management Framework (RMF). Let's look at the various components that are associated with risk, which include assets, threats, and vulnerabilities.

An asset is any item of economic value owned by an individual or corporation. Assets can be real—such as routers, servers, hard drives, and laptops—or assets can be virtual, such as formulas, databases, spreadsheets, trade secrets, and processing time. Regardless of the type of asset discussed, if the asset is lost, damaged, or compromised, there can be an economic cost to the organization.

**NOTE** No organization can ever be 100 percent secure. There will always be some risk left over. This is known as residual risk, the amount of risk left after safeguards and controls have been put in place to protect the asset.

A threat sets the stage for risk and is any agent, condition, or circumstance that could potentially cause harm, loss, or damage, or compromise an IT asset or data asset. From a security professional's perspective, threats can be categorized as events that can affect the confidentiality, integrity, or availability of the organization's assets. These threats can result in destruction, disclosure, modification, corruption of data, or denial of service. Examples of the types of threats an organization can face include the following:

- Natural disasters, weather, and catastrophic damage: Hurricanes, such as Matthew (which hit Florida and the U.S. East Coast in 2016), storms, weather outages, fire, flood, earthquakes, and other natural events compose an ongoing threat.
- Hacker attacks: An insider or outsider who is unauthorized and purposely attacks an organization's components, systems, or data.
- **Cyberattack:** Attackers who target critical national infrastructures such as water plants, electric plants, gas plants, oil refineries, gasoline refineries, nuclear power plants, waste management plants, and so on. Stuxnet is an example of one such tool designed for just such a purpose.
- Viruses and malware: An entire category of software tools that are malicious and are designed to damage or destroy a system or data. Cryptowall and Sality are two example of malware.
- Disclosure of confidential information: Anytime a disclosure of confidential information occurs, it can be a critical threat to an organization if that disclosure causes loss of revenue, causes potential liabilities, or provides a competitive advantage to an adversary.

Denial of service (DoS) or distributed DoS (DDoS) attacks: An attack against availability that is designed to bring the network or access to a particular TCP/IP host/server to its knees by flooding it with useless traffic. Today, most DoS attacks are launched via botnets, whereas in the past tools such as the Ping of Death or Teardrop may have been used. Like malware, hackers constantly develop new tools so that Storm and Mariposa are replaced with other more current threats.

**NOTE** If the organization is vulnerable to any of these threats, there is an increased risk of successful attack.

A vulnerability is a weakness in the system design, implementation, software, or code, or the lack of a mechanism. A specific vulnerability might manifest as anything from a weakness in system design to the implementation of an operational procedure. Vulnerabilities might be eliminated or reduced by the correct implementation of safeguards and security countermeasures.

Vulnerabilities and weaknesses are common mainly because there isn't any perfect software or code in existence. Vulnerabilities can be found in each of the following:

- Applications: Software and applications come with tons of functionality. Applications may be configured for usability rather than for security. Applications may be in need of a patch or update that may or may not be available. Attackers targeting applications have a target-rich environment to examine. Just think of all the applications running on your home or work computer.
- **Operating systems:** This operating system software is loaded in workstations and servers. Attacks can search for vulnerabilities in operating systems that have not been patched or updated.
- Misconfiguration: The configuration file and configuration setup for the device or software may be misconfigured or may be deployed in an unsecure state. This might be open ports, vulnerable services, or misconfigured network devices. Just consider wireless networking. Can you detect any wireless devices in your neighborhood that have encryption turned off?
- Shrinkwrap software: The application or executable file that is run on a workstation or server. When installed on a device, it can have tons of functionality or sample scripts or code available.

Vulnerabilities are not the only concern the ethical hacker will have. Ethical hackers must also understand how to protect data. One way to protect data is through backup.

#### **Backing Up Data to Reduce Risk**

One way to reduce risk is by backing up data. While backups won't prevent problems such as ransomware, they can help mitigate the threat. The method your organization chooses depends on several factors:

- How often should backups occur?
- How much data must be backed up?
- How will backups be stored and transported offsite?
- How much time do you have to perform the backup each day?

The following are the three types of backup methods. Each backup method has benefits and drawbacks. Full backups take the longest time to create, whereas incremental backups take the least.

- Full backups: During a full backup, all data is backed up, and no files are skipped or bypassed; you simply designate which server to back up. A full backup takes the longest to perform and the least time to restore when compared to differential or incremental backups because only one set of tapes is required.
- **Differential backups:** Using differential backup, a full backup is typically done once a week and a daily differential backup is completed that copies all files that have changed since the last full backup. If you need to restore, you need the last full backup and the most recent differential backup.
- Incremental backups: This backup method works by means of a full backup scheduled for once a week, and only files that have changed since the previous full backup or previous incremental backup are backed up each day. This is the fastest backup option, but it takes the longest to restore. Incremental backups are unlike differential backups. When files are copied, the archive bit is reset; therefore, incremental backups back up only changes made since the last incremental backup.

### **Defining an Exploit**

An *exploit* refers to a piece of software, a tool, a technique, or a process that takes advantage of a vulnerability that leads to access, privilege escalation, loss of integrity, or denial of service on a computer system. Exploits are dangerous because all software has vulnerabilities; hackers and perpetrators know that there are vulnerabilities and seek to take advantage of them. Although most organizations attempt to find and fix vulnerabilities, some organizations lack sufficient funds for securing their networks. Sometimes you may not even know the vulnerability exists, and that is

known as zero day exploit. Even when you do know there is a problem, you are burdened with the fact that a window exists between when a vulnerability is discovered and when a patch is available to prevent the exploit. The more critical the server, the slower it is usually patched. Management might be afraid of interrupting the server or afraid that the patch might affect stability or performance. Finally, the time required to deploy and install the software patch on production servers and workstations exposes an organization's IT infrastructure to an additional period of risk.

**NOTE** If you are looking for a good example of exploit code, consider the Mirai botnet. This exploit allowed hackers to take control of Internet of Things (IoT) devices with default usernames and passwords. While not the biggest botnet, it was able to exploit over 500,000 IoT devices in a very short period of time. Read more about it at http://www.computerweekly.com/news/450400311/Mirai-IoT-botnet-code-releaseraises-fears-of-surge-in-DDoS-attacks.

#### **Risk Assessment**

A risk assessment is a process to identify potential security hazards and evaluate what would happen if a hazard or unwanted event were to occur. There are two approaches to risk assessment: qualitative and quantitative. Qualitative risk assessment methods use scenarios to drive a prioritized list of critical concerns and do not focus on dollar amounts. Example impacts might be identified as critical, high, medium, or low. Quantitative risk assessment assigns a monetary value to the asset. It then uses the anticipated exposure to calculate a dollar cost. These steps are as follows:

- Step 1. Determine the single loss expectancy (SLE): This step involves determining the single amount of loss you could incur on an asset if a threat becomes realized or the amount of loss you expect to incur if the asset is exposed to the threat one time. SLE is calculated as follows: SLE = asset value × exposure factor. The exposure factor (EF) is the subjective, potential portion of the loss to a specific asset if a specific threat were to occur.
- **Step 2.** Evaluate the annual rate of occurrence (ARO): The purpose of evaluating the ARO is to determine how often an unwanted event is likely to occur on an annualized basis.
- **Step 3.** Calculate the annual loss expectancy (ALE): This final step of the quantitative assessment seeks to combine the potential loss and rate per year to determine the magnitude of the risk. This is expressed as annual loss expectancy (ALE), which is calculated as follows: ALE = SLE × ARO.

CEH exam questions might ask you to use the SLE and ALE risk formulas. As an example, a question might ask, "If you have data worth \$500 that has an exposure

factor of 50 percent due to lack of countermeasures such as antivirus, what would the SLE be?" You would use the following formula to calculate the answer:

 $SLE \times EF = SLE$ , or  $$500 \times .50 = $250$ 

As part of a follow-up test question, could you calculate the annualized loss expectance (ALE) if you knew that this type of event typically happened four times a year? Yes, as this would mean the ARO is 4. Therefore:

ALE = SLE × ARO or \$250 × 4 = \$1,000

This means that, on average, the loss is \$1,000 per year.

Because the organization cannot provide complete protection for all of its assets, a system must be developed to rank risk and vulnerabilities. Organizations must seek to identify high-risk and high-impact events for protective mechanisms. Part of the job of an ethical hacker is to identify potential vulnerabilities to these critical assets, determine potential impact, and test systems to see whether they are vulnerable to exploits while working within the boundaries of laws and regulations.

**TIP** Although it's important to know the steps involved in hacking, it's just as important to know the formulas used for risk assessment. These include:  $SLE = AV \times EF$  and  $ALE = SLE \times ARO$ .



# **Security Testing**

Security testing is the primary job of ethical hackers. These tests might be configured in such way that the ethical hackers have no knowledge, full knowledge, or partial knowledge of the target of evaluation (TOE).

**NOTE** The term *target of evaluation* is widely used to identify an IT product or system that is the subject of an evaluation. The EC-Council and some security guidelines and standards use the term to describe systems that are being tested to measure their CIA.

The goal of the security test (regardless of type) is for the ethical hacker to test the TOE's security controls and evaluate and measure its potential vulnerabilities.

#### No-Knowledge Tests (Black Box)

No-knowledge testing is also known as black box testing. Simply stated, the security team has no knowledge of the target network or its systems. Black box testing simulates an outsider attack, as outsiders usually don't know anything about the network or systems they are probing. The attacker must gather all types of information about the target to begin to profile its strengths and weaknesses. The advantages of black box testing include the following:

- The test is unbiased because the designer and the tester are independent of each other.
- The tester has no prior knowledge of the network or target being examined. Therefore, there are no preconceptions about the function of the network.
- A wide range of reconnaissance work is usually done to footprint the organization, which can help identify information leakage.
- The test examines the target in much the same way as an external attacker.

The disadvantages of black box testing include the following:

- Performing the security tests can take more time than partial- or fullknowledge testing.
- It is usually more expensive because it takes more time to perform.
- It focuses only on what external attackers see, whereas in reality many attacks are launched by insiders.

#### Full-Knowledge Testing (White Box)

White box testing takes the opposite approach of black box testing. This form of security test takes the premise that the security tester has full knowledge of the network, systems, and infrastructure. This information allows the security tester to follow a more structured approach and not only review the information that has been provided but also verify its accuracy. So, although black box testing will usually spend more time gathering information, white box testing will spend that time probing for vulnerabilities.

#### Partial-Knowledge Testing (Gray Box)

In the world of software testing, gray box testing is described as a partial-knowledge test. EC-Council literature describes gray box testing as a form of internal test. Therefore, the goal is to determine what insiders can access. This form of test might also prove useful to the organization because so many attacks are launched by insiders.

### **Types of Security Tests**

Several different types of security tests can be performed. These can range from those that merely examine policy to those that attempt to hack in from the Internet

and mimic the activities of true hackers. These security tests are also known by many names, including the following:

- Vulnerability testing
- Network evaluations
- Red-team exercises
- Penetration testing
- Host vulnerability assessment
- Vulnerability assessment
- Ethical hacking

No matter what the security test is called, it is carried out to make a systematic examination of an organization's network, policies, and security controls. Its purpose is to determine the adequacy of security measures, identify security deficiencies, provide data from which to predict the effectiveness of potential security measures, and confirm the adequacy of such measures after implementation. Security tests can be defined as one of three types:

**NOTE** Although the CEH exam focuses on one type of security test, you should be aware of the different types so that you are fully able to meet any challenge presented to you.

- High-level assessment/audit: Also called a level I assessment, it is a topdown look at the organization's policies, procedures, and guidelines. This type of vulnerability assessment or audit does not include any hands-on testing. The purpose of a top-down assessment is to answer three questions:
  - Do the applicable policies, procedures, and guidelines exist?
  - Are they being followed?
  - Is their content sufficient to guard against potential risk?
- Network evaluation: Also called a level II assessment, it has all the elements specified in a level I assessment, and it includes hands-on activities. These hands-on activities include information gathering, scanning, vulnerability-assessment scanning, and other hands-on activities. Throughout this book, tools and techniques used to perform this type of assessment are discussed.
- Penetration test: Unlike assessments and evaluations, penetration tests are adversarial in nature. Penetration tests are also referred to as level III

assessments. These events usually take on an adversarial role and look to see what the outsider can access and control. Penetration tests are less concerned with policies and procedures and are more focused on finding low-hanging fruit and seeing what a hacker can accomplish on this network. This book offers many examples of the tools and techniques used in penetration tests.

Just remember that penetration tests are not fully effective if an organization does not have the policies and procedures in place to control security. Without adequate policies and procedures, it's almost impossible to implement real security. Documented controls are required. If none are present, you should evaluate existing practices.

Security policies are the foundation of the security infrastructure. There can be many different types of polices, such as access control, password, user account, email, acceptable use, and incident response. As an example, an incident response plan consists of actions to be performed in responding to and recovering from incidents. There are several slightly different approaches to incident response. The EC-Council approach to incident response follows the steps shown in Figure 1-4.

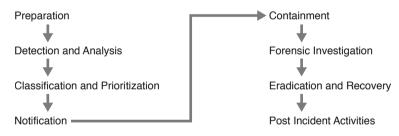


Figure 1-4 The Incident Response Process

You might be tasked with building security policies based on existing activities and known best practices. Good and free resources for accomplishing such a task are the SANS policy templates, available at http://www.sans.org/security-resources/ policies/. How do ethical hackers play a role in these tests? That's the topic of the next section.

# **Hacker and Cracker Descriptions**

To understand your role as an ethical hacker, it is important to know the players. Originally, the term *hacker* was used for a computer enthusiast. A hacker was a person who enjoyed understanding the internal workings of a system, computer, and computer network. Over time, the popular press began to describe hackers as individuals who broke into computers with malicious intent. The industry responded by developing the word *cracker*, which is short for criminal hacker. The term cracker was developed to describe individuals who seek to compromise the security of a system without permission from an authorized party. With all this confusion over how to distinguish the good guys from the bad guys, the term *ethical hacker* was coined. An ethical hacker is an individual who performs security tests and other vulnerability-assessment activities to help organizations secure their infrastructures. Sometimes ethical hackers are referred to as white hat hackers.

Hacker motives and intentions vary. Some hackers are strictly legitimate, whereas others routinely break the law. Let's look at some common categories:

- White hat hackers: These individuals perform ethical hacking to help secure companies and organizations. Their belief is that you must examine your network in the same manner as a criminal hacker to better understand its vulnerabilities.
- Black hat hackers: These individuals perform illegal activities.
- Gray hat hackers: These individuals usually follow the law but sometimes venture over to the darker side of black hat hacking. It would be unethical to employ these individuals to perform security duties for your organization because you are never quite clear where they stand. Think of them as the character of Luke in *Star Wars*. While wanting to use the force of good, he is also drawn to the dark side.
- Suicide hackers: These are individuals that may carry out an attack even if they know there is a high chance that they will get caught and serve a long prison term.

**NOTE** Sometimes security professionals have crossed the line between ethical and unethical and not even known it. For example, in 2012, Andrew Auernheimer, who believed he was acting as an ethical hacker, exposed security flaws at AT&T and was charged with one count under the Computer Fraud and Abuse Act (CFAA). While he was convicted and sentenced to 41 months in prison, he argued on appeal that the techniques used were the same as those of ethical hackers. In April 2014, the U.S. Court of Appeals for the Third Circuit issued an opinion vacating Auernheimer's conviction, and while the judges did not address the substantive question on the legality of the site access, they were skeptical of the original conviction, noting that no circumvention of passwords had occurred and that only publicly accessible information was obtained. You can read more at http://www.techworm.net/2014/04/notorious-athacker-andrew-weev.html.

Key Topic Hackers usually follow a fixed methodology that includes the following steps:

- 1. Reconnaissance and footprinting: Can be both passive and active.
- **2. Scanning and enumeration:** Can include the use of port scanning tools and network mappers.
- **3.** Gaining access: The entry point into the network, application, or system.
- **4. Maintaining access:** Techniques used to maintain control, such as escalation of privilege.
- **5.** Covering tracks: Planting rootkits, backdoors, and clearing logs are activities normally performed at this step.

Now let's turn our attention to who these attackers are and what security professionals are up against.

**TIP** Although it's important to know the steps involved in hacking, it is just as important to know what tools are used at a specific step. Questions on the CEH exam may ask you what tools are used at a specific step.

#### Who Attackers Are

Ethical hackers are up against several types of individuals in the battle to secure the network. The following list presents some of the more commonly used terms for these attackers:

- Phreakers: The original hackers. These individuals hacked telecommunication and PBX systems to explore the capabilities and make free phone calls. Their activities include physical theft, stolen calling cards, access to telecommunication services, reprogramming of telecommunications equipment, and compromising user IDs and passwords to gain unauthorized use of facilities, such as phone systems and voicemail.
- Script kiddies: A term used to describe often younger attackers who use widely available freeware vulnerability-assessment tools and hacking tools that are designed for attacking purposes only. These attackers usually do not have programming or hacking skills and, given the techniques used by most of these tools, can be defended against with the proper security controls and risk-mitigation strategies.
- **Disgruntled employees:** Employees who have lost respect and integrity for the employer. These individuals might or might not have more skills than the script kiddie. Many times, their rage and anger blind them. They rank as a

potentially high risk because they have insider status, especially if access rights and privileges were provided or managed by the individual.

- Software crackers/hackers: Individuals who have skills in reverse engineering software programs and, in particular, licensing registration keys used by software vendors when installing software onto workstations or servers. Although many individuals are eager to partake of their services, anyone who downloads programs with cracked registration keys is breaking the law and can be a greater potential risk and subject to malicious code and malicious software threats that might have been injected into the code.
- Cyberterrorists/cybercriminals: An increasing category of threat that can be used to describe individuals or groups of individuals who are usually funded to conduct clandestine or espionage activities on governments, corporations, and individuals in an unlawful manner. These individuals are typically engaged in sponsored acts of defacement: DoS/DDoS attacks, identity theft, financial theft, or worse, compromising critical infrastructures in countries, such as nuclear power plants, electric plants, water plants, and so on. These attacks may take months or years and are described as advanced persistent threats (APT).
- System crackers/hackers: Elite hackers who have specific expertise in attacking vulnerabilities of systems and networks by targeting operating systems. These individuals get the most attention and media coverage because of the globally affected malware, botnets, and Trojans that are created by system crackers/hackers. System crackers/hackers perform interactive probing activities to exploit security defects and security flaws in network operating systems and protocols.

Now that you have an idea who the adversary is, let's briefly discuss ethical hackers.

# **Ethical Hackers**

Ethical hackers perform penetration tests. They perform the same activities a hacker would but without malicious intent. They must work closely with the host organization to understand what the organization is trying to protect, who they are trying to protect these assets from, and how much money and resources the organization is willing to expend to protect the assets.

By following a methodology similar to that of an attacker, ethical hackers seek to see what type of public information is available about the organization. Information leakage can reveal critical details about an organization, such as its structure, assets, and defensive mechanisms. After the ethical hacker gathers this information, it is evaluated to determine whether it poses any potential risk. The ethical hacker further probes the network at this point to test for any unseen weaknesses. Penetration tests are sometimes performed in a double-blind environment. This means that the internal security team has not been informed of the penetration test. This serves an important purpose, allowing management to gauge the security team's responses to the ethical hacker's probing and scanning. Did they notice the probes, or have the attempted attacks gone unnoticed?

Now that the activities performed by ethical hackers have been described, let's spend some time discussing the skills that ethical hackers need, the different types of security tests that ethical hackers perform, and the ethical hacker rules of engagement.

### Key Topic Required Skills of an Ethical Hacker

Ethical hackers need hands-on security skills. Although you do not have to be an expert in everything, you should have an area of expertise. Security tests are usually performed by teams of individuals, where each individual has a core area of expertise. These skills include the following:

- Routers: Knowledge of routers, routing protocols, and access control lists (ACLs). Certifications such as Cisco Certified Network Associate (CCNA) and Cisco Certified Internetworking Expert (CCIE) can be helpful.
- Microsoft: Skills in the operation, configuration, and management of Microsoft-based systems. These can run the gamut from Windows 7 to Windows Server 2012. These individuals might be Microsoft Certified Solutions Associate (MCSA) or Microsoft Certified Solutions Expert (MCSE) certified.
- Linux: A good understanding of the Linux/UNIX OS. This includes security setting, configuration, and services such as Apache. These individuals may be Fedora or Linux+ certified.
- Firewalls: Knowledge of firewall configuration and the operation of intrusion detection systems (IDS) and intrusion prevention systems (IPS) can be helpful when performing a security test. Individuals with these skills may be certified as a Cisco Certified Network Associate Security Professional (CCNA) or Check Point Certified Security Administrator (CCSA).
- **Programming:** Knowledge of programming, including SQL, programming languages such as C++, Ruby, C#, and C, and scripting languages such as PHP and Java.
- Mainframes: Although mainframes do not hold the position of dominance they once had in business, they still are widely used. If the organization being assessed has mainframes, the security teams would benefit from having someone with that skill set on the team.

- Network protocols: Most modern networks are Transmission Control Protocol/Internet Protocol (TCP/IP). Someone with good knowledge of networking protocols, as well as how these protocols function and can be manipulated, can play a key role in the team. These individuals may possess certifications in other operating systems or hardware or may even possess a CompTIA Network+, Security+, or Advanced Security Practitioner (CASP) certification.
- Project management: Someone will have to lead the security test team, and if you are chosen to be that person, you will need a variety of the skills and knowledge types listed previously. It can also be helpful to have good project management skills. The parameters of a project are typically time, scope, and cost. After all, you will be defining the project scope when leading a pen test team. Individuals in this role may benefit from having Project Management Professional (PMP) certification.

On top of all this, ethical hackers need to have good report writing skills and must always try to stay abreast of current exploits, vulnerabilities, and emerging threats, as their goal is to stay a step ahead of malicious hackers.

#### Modes of Ethical Hacking

With all this talk of the skills that an ethical hacker must have, you might be wondering how the ethical hacker can put these skills to use. An organization's IT infrastructure can be probed, analyzed, and attacked in a variety of ways. Some of the most common modes of ethical hacking are described here:

- **Information gathering:** This testing technique seeks to see what type of information is leaked by the company and how an attack might leverage this information.
- External penetration testing: This ethical hack seeks to simulate the types of attacks that could be launched across the Internet. It could target Hypertext Transfer Protocol (HTTP), Simple Mail Transfer Protocol (SMTP), Structured Query Language (SQL), or any other available service.
- Internal penetration testing: This ethical hack simulates the types of attacks and activities that could be carried out by an authorized individual with a legitimate connection to the organization's network.
- Network gear testing: Firewall, IDS, router, and switches.
- **DoS testing:** This testing technique can be used to stress test systems or to verify their ability to withstand a DoS attack.

- Wireless network testing: This testing technique looks at wireless systems. This might include wireless networking systems, RFID, ZigBee, Bluetooth, or any wireless device.
- **Application testing:** Application testing is designed to examine input controls and how data is processed. All areas of the application may be examined.
- Social engineering: Social engineering attacks target the organization's employees and seek to manipulate them to gain privileged information. Employee training, proper controls, policies, and procedures can go a long way in defeating this form of attack.
- **Physical security testing:** This simulation seeks to test the organization's physical controls. Systems such as doors, gates, locks, guards, closed circuit television (CCTV), and alarms are tested to see whether they can be bypassed.
- Authentication system testing: This simulated attack is tasked with assessing authentication controls. If the controls can be bypassed, the ethical hacker might probe to see what level of system control can be obtained.
- Database testing: This testing technique is targeted toward SQL servers.
- **Communication system testing:** This testing technique examines communications such as PBX, Voice over IP (VoIP), modems, and voice communication systems.
- Stolen equipment attack: This simulation is closely related to a physical attack because it targets the organization's equipment. It could seek to target the CEO's laptop or the organization's backup tapes. No matter what the target, the goal is the same: extract critical information, usernames, and passwords.

Every ethical hacker must abide by the following rules when performing the tests described previously. If not, bad things can happen to you, which might include loss of job, civil penalty, or even jail time:

- Never exceed the limits of your authorization: Every assignment will have rules of engagement. This document includes not only what you are authorized to target but also the extent that you are authorized to control such system. If you are only authorized to obtain a prompt on the target system, downloading passwords and starting a crack on these passwords would be in excess of what you have been authorized to do.
- **Protect yourself by setting up damage limitations:** There has to be a nondisclosure agreement (NDA) between the client and the tester to protect them both. You should also consider liability insurance and an errors and omissions policy. Items such as the NDA, rules of engagement, project scope, and

resumes of individuals on the penetration testing team may all be bundled together for the client into one package.

Be ethical: That's right; the big difference between a hacker and an ethical hacker is the word *ethics*. Ethics is a set of moral principles about what is correct or the right thing to do. Ethical standards sometimes differ from legal standards in that laws define what we must do or not do, whereas ethics define what we should do or not do.

### In the Field: The OSSTMM-An Open Methodology

In January 2001, the Institute for Security and Open Methodologies (ISECOM) released the Open Source Security Testing Methodology Manual (OSSTMM). Hundreds of people contributed knowledge, experience, and peer review to the project. Eventually, as the only publicly available methodology that tested security from the bottom of operations and up (as opposed to from the policy on down), it received the attention of businesses, government agencies, and militaries around the world. It also scored success with little security start-ups and independent ethical hackers who wanted a public source for client assurance of their security testing services.

The primary purpose of the OSSTMM is to provide a scientific methodology for the accurate characterization of security through examination and correlation in a consistent and reliable way. Great effort has been put into the OSSTMM to ensure reliable cross-reference to current security management methodologies, tools, and resources. This manual is adaptable to penetration tests, ethical hacking, security assessments, vulnerability assessments, red-teaming, blue-teaming, posture assessments, and security audits. Your primary purpose for using it should be to guarantee facts and factual responses, which in turn ensures your integrity as a tester and the organization you are working for, if any. The end result is a strong, focused security test with clear and concise reporting. The main site for the nonprofit organization, ISECOM, that maintains the OSSTMM and many other projects is http://www.isecom.org.

This In the Field note was contributed by Pete Herzog, managing director, ISECOM.

Maintain confidentiality: During security evaluations, you will likely be exposed to many types of confidential information. You have both a legal and a moral duty to treat this information with the utmost privacy. You should not share this information with third parties and should not use it for any unapproved purposes. There is an obligation to protect the information sent between the tester and the client. This has to be specified in an NDA.

Do no harm: It's of utmost importance that you do no harm to the systems you test. Again, a major difference between a hacker and an ethical hacker is that an ethical hacker should do no harm. Misused security tools can lock out critical accounts, cause denial of service, and crash critical servers or applications. Take care to prevent these events unless that is the goal of the test.

# Test Plans-Keeping It Legal

Most of us make plans before we take a big trip or vacation. We think about what we want to see, how we plan to spend our time, what activities are available, and how much money we can spend and not regret it when the next credit card bill arrives. Ethical hacking is much the same minus the credit card bill. Many details need to be worked out before a single test is performed. If you or your boss is tasked with managing this project, some basic questions need to be answered, such as what's the scope of the assessment, what are the driving events, what are the goals of the assessment, what will it take to get approval, and what's needed in the final report.

Before an ethical hacking test can begin, the scope of the engagement must be determined. Defining the scope of the assessment is one of the most important parts of the ethical hacking process. At some point, you will be meeting with management to start the discussions of the how and why of the ethical hack. Before this meeting ever begins, you will probably have some idea what management expects this security test to accomplish. Companies that decide to perform ethical hacking activities don't do so in a vacuum. You need to understand the business reasons behind this event. Companies can decide to perform these tests for various reasons. The most common reasons include the following:

- A breach in security: One or more events have occurred that highlight a lapse in security. It could be that an insider was able to access data that should have been unavailable, or it could be that an outsider was able to hack the organization's web server.
- Compliance with state, federal, regulatory, or other law or mandate: Compliance with state or federal laws is another event that might be driving the assessment. Companies can face huge fines and executives can face potential jail time if they fail to comply with state and federal laws. The Gramm-Leach-Bliley Act (GLBA), Sarbanes-Oxley (SOX), and Health Insurance Portability and Accountability Act (HIPAA) are three such laws. SOX requires accountability for public companies relating to financial information. HIPAA requires organizations to perform a vulnerability assessment. Your organization might decide to include ethical hacking into this test regime. One such standard that the organization might be attempting to comply with is ISO/IEC 27002. This information security standard was first published in

December 2000 by the International Organization for Standardization and the International Electrotechnical Commission. This code of practice for information security management is considered a security standard benchmark and includes the following 14 main elements:

- Information Security Policies
- Organization of Information Security
- Human Resource Security
- Asset Management
- Access Control
- Cryptography
- Physical and environmental security
- Operation security
- Communication security
- System acquisition, development, and maintenance
- Supplier relationships
- Information security incident management
- Information security aspects of business continuity management
- Compliance
- Due diligence: Due diligence is another reason a company might decide to perform a pen test. The new CEO might want to know how good the organization's security systems really are, or it could be that the company is scheduled to go through a merger or is acquiring a new firm. If so, the pen test might occur before the purchase or after the event. These assessments are usually going to be held to a strict timeline. There is only a limited amount of time before the purchase, and if performed afterward, the organization will probably be in a hurry to integrate the two networks as soon as possible.

### **Test Phases**

Security assessments in which ethical hacking activities will take place are composed of three phases: scoping the project, in which goals and guidelines are established, performing the assessment, and performing post-assessment activities, including the report and remediation activities. Figure 1-5 shows the three phases of the assessment and their typical times.

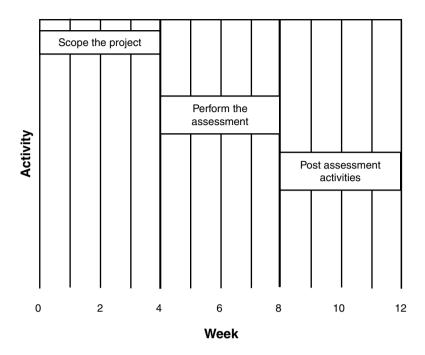


Figure 1-5 Ethical hacking phases and times.

### **Establishing Goals**

The need to establish goals is critical. Although you might be ready to jump in and begin hacking, a good plan will detail the goals and objectives of the test. Common goals include system certification and accreditation, verification of policy compliance, and proof that the IT infrastructure has the capability to defend against technical attacks.

Are the goals to certify and accredit the systems being tested? Certification is a technical evaluation of the system that can be carried out by independent security teams or by the existing staff. Its goal is to uncover any vulnerabilities or weaknesses in the implementation. Your goal will be to test these systems to make sure that they are configured and operating as expected, that they are connected to and communicate with other systems in a secure and controlled manner, and that they handle data in a secure and approved manner.

If the goals of the penetration test are to determine whether current policies are being followed, the test methods and goals might be somewhat different. The security team will be looking at the controls implemented to protect information being stored, being transmitted, or being processed. This type of security test might not have as much hands-on hacking but might use more social engineering techniques and testing of physical controls. You might even direct one of the team members to perform a little dumpster diving.

The goal of a technical attack might be to see what an insider or outsider can access. Your goal might be to gather information as an outsider and then use that data to launch an attack against a web server or externally accessible system.

Regardless of what type of test you are asked to perform, you can ask some basic questions to help establish the goals and objectives of the tests, including the following:

- What is the organization's mission?
- What specific outcomes does the organization expect?
- What is the budget?
- When will tests be performed: during work hours, after hours, on weekends?
- How much time will the organization commit to completing the security evaluation?
- Will insiders be notified?
- Will customers be notified?
- How far will the test proceed? Root the box, gain a prompt, or attempt to retrieve another prize, such as the CEO's password?
- Whom do you contact should something go wrong?
- What are the deliverables?
- What outcome is management seeking from these tests?



## **Getting Approval**

Getting approval is a critical event in the testing process. Before any testing actually begins, you need to make sure that you have a plan that has been approved in writing. If this is not done, you and your team might face unpleasant consequences, which might include being fired or even facing criminal charges.

**NOTE** Written approval is the most critical step of the testing process. *Never* perform tests without written approval.

If you are an independent consultant, you might also get insurance before starting any type of test. Umbrella policies and those that cover errors and omissions are commonly used in the field. These types of liability policies can help protect you should anything go wrong.

To help make sure that the approval process goes smoothly, ensure that someone is the champion of this project. This champion or project sponsor is the lead contact to upper management and your contact person. Project sponsors can be instrumental in helping you gain permission to begin testing and to provide you with the funding and materials needed to make this a success.

**NOTE** Management support is critical if a security test is to be successful.



### **Ethical Hacking Report**

Although you have not actually begun testing, you do need to start thinking about the final report. Throughout the entire process, you should be in close contact with management to keep them abreast of your findings. There shouldn't be any big surprises when you submit the report. While you might have found some serious problems, they should be discussed with management before the report is written and submitted. The goal is to keep management in the loop and advised of the status of the assessment. If you find items that present a critical vulnerability, stop all tests and immediately inform management. Your priority should always be the health and welfare of the organization.

The report itself should detail the results of what was found. Vulnerabilities should be discussed, as should the potential risk they pose. Although people aren't fired for being poor report writers, don't expect to be promoted or praised for your technical findings if the report doesn't communicate your findings clearly. The report should present the results of the assessment in an easily understandable and fully traceable way. The report should be comprehensive and self-contained. Most reports contain the following sections:

- Introduction
- Statement of work performed
- Results and conclusions
- Recommendations

Because most companies are not made of money and cannot secure everything, rank your recommendations so that the ones with the highest risk/highest probability appear at the top of the list.

The report needs to be adequately secured while in electronic storage. Use encryption. The printed copy of the report should be marked *Confidential*, and while it is in

its printed form, take care to protect the report from unauthorized individuals. You have an ongoing responsibility to ensure the safety of the report and all information gathered. Most consultants destroy reports and all test information after a contractually obligated period of time.

**NOTE** The report is a piece of highly sensitive material and should be protected in storage and when in printed form.

#### Vulnerability Research—Keeping Up with Changes

If you are moving into the IT security field or are already working in IT security, you probably already know how quickly things change in this industry. That pace of change requires the security professional to keep abreast of new/developing tools, techniques, and emerging vulnerabilities. Although someone involved in security in the 1990s might know about Code Red or Nimda, that will do little good to combat ransomware or a Java watering hole attack. Because tools become obsolete and exploits become outdated, you want to build up a list of websites that you can use to keep up with current vulnerabilities. The sites listed here are but a few you should review:

- National Vulnerability Database: http://nvd.nist.gov/
- Security Tracker: http://securitytracker.com/
- HackerWatch: http://www.hackerwatch.org/
- Dark Reading: http://www.darkreading.com/
- Exploit Database: http://www.exploit-db.com/
- HackerStorm: http://hackerstorm.co.uk/
- SANS Reading Room: http://www.sans.org/reading\_room/
- SecurityFocus: http://www.securityfocus.com/

**NOTE** At the end of each chapter is a more complete list of websites and URLs you should review.

#### Key Topic

# **Ethics and Legality**

The word *ethics* is derived from the Greek word *ethos* (character) and from the Latin word *mores* (customs). Laws and ethics are much different in that ethics cover the gray areas that laws do not always address. Most professions, including EC-Council,

have highly detailed and enforceable codes of ethics for their members. Some examples of IT organizations that have codes of ethics include

- EC-Council: https://www.eccouncil.org/code-of-ethics
- (ISC)<sup>2</sup>: https://www.isc2.org/ethics/default.aspx
- ISACA: http://www.isaca.org/Certification/Code-of-Professional-Ethics/ Pages/default.aspx

To become a CEH, you must have a good understanding of ethical standards because you might be presented with many ethical dilemmas during your career. You can also expect to see several questions relating to ethics on the CEH exam.

Recent FBI reports on computer crime indicate that unauthorized computer use has continued to climb. A simple review of the news on any single day usually indicates reports of a variety of cybercrime and network attacks. Hackers use computers as a tool to commit a crime or to plan, track, and control a crime against other computers or networks. Your job as an ethical hacker is to find vulnerabilities before the attackers do and help prevent the attackers from carrying out malicious activities. Tracking and prosecuting hackers can be a difficult job because international law is often ill-suited to deal with the problem. Unlike conventional crimes that occur in one location, hacking crimes might originate in India, use a system based in Singapore, and target a computer network located in Canada. Each country has conflicting views on what constitutes cybercrime. Even if hackers can be punished, attempting to prosecute them can be a legal nightmare. It is hard to apply national borders to a medium such as the Internet that is essentially borderless.

**TIP** Some individuals approach computing and hacking from the social perspective and believe that hacking can promote change. These individuals are known as hactivists ("hacker activists") and use computers and technology for hi-tech campaigning and social change. They believe that defacing websites and hacking servers is acceptable as long as it promotes their goals. Regardless of their ethics and motives, hacking remains illegal, and hackers are subject to the same computer crime laws as any other criminal.

#### **Overview of U.S. Federal Laws**

Although some hackers might have the benefit of bouncing around the globe from system to system, your work will likely occur within the confines of the host nation. The United States and some other countries have instigated strict laws to deal with hackers and hacking. During the past 10 to 15 years, the U.S. federal government has taken a much more active role in dealing with computer crime, Internet activity,

privacy, corporate threats, vulnerabilities, and exploits. These are laws you should be aware of and not become entangled in. Hacking is covered under the U.S. Code Title 18: Crimes and Criminal Procedure: Part 1: Crimes: Chapter 47: Fraud and False Statements: Sections 1029 and 1030. Each section is described here:

- Section 1029, Fraud and related activity with access devices: This law gives the U.S. federal government the power to prosecute hackers who knowingly and with intent to defraud produce, use, or traffic in one or more counterfeit access devices. Access devices can be an application or hardware that is created specifically to generate any type of access credentials, including passwords, credit card numbers, long-distance telephone service access codes, PINs, and so on for the purpose of unauthorized access.
- Section 1030, Fraud and related activity in connection with computers: The law covers just about any computer or device connected to a network or Internet. It mandates penalties for anyone who accesses a computer in an unauthorized manner or exceeds one's access rights. This is a powerful law because companies can use it to prosecute employees when they use the capability and access that companies have given them to carry out fraudulent activities.

### The Evolution of Hacking Laws

In 1985, hacking was still in its infancy in England. Because of the lack of hacking laws, some British hackers believed that there was no way they could be prosecuted. Triludan the Warrior was one of these individuals. Besides breaking into the British Telecom system, he also broke an admin password for Prestel. Prestel was a dialup service that provided online services, shopping, email, sports, and weather reports. One user of Prestel was His Royal Highness, Prince Phillip. Triludan broke into the prince's mailbox, along with various other activities, such as leaving the Prestel system admin messages and taunts.

Triludan the Warrior was caught on April 10, 1985, and was charged with five counts of forgery, as no hacking laws existed. After several years and a \$3.5 million legal battle, Triludan was eventually acquitted. Others were not so lucky because in 1990, parliament passed the Computer Misuse Act, which made hacking attempts punishable by up to 5 years in jail. Today, the United Kingdom, along with most of the Western world, has extensive laws against hacking.

**TIP** 18 U.S. Code Sections 1029 and 1030 are the main statutes that address computer crime in U.S. federal law. You want to understand their basic coverage and penalties.

The punishment described in Sections 1029 and 1030 for hacking into computers ranges from a fine or imprisonment for no more than 1 year up to a fine and imprisonment for no more than 20 years. This wide range of punishment depends on the seriousness of the criminal activity and what damage the hacker has done and whether you are a repeat offender. Other federal laws that address hacking include the following:

- Electronic Communication Privacy Act: Mandates provisions for access, use, disclosure, interception, and privacy protections of electronic communications. The law encompasses U.S. Code Sections 2510 and 2701. According to the U.S. Code, *electronic communications* "means any transfer of signs, signals, writing, images, sounds, data, or intelligence of any nature transmitted in whole or in part by a wire, radio, electromagnetic, photo electronic, or photo optical system that affects interstate or foreign commerce." This law makes it illegal for individuals to capture communication in transit or in storage. Although these laws were originally developed to secure voice communications, they now cover email and electronic communication.
- **Computer Fraud and Abuse Act of 1984:** The Computer Fraud and Abuse Act (CFAA) of 1984 protects certain types of information that the government maintains as sensitive. The Act defines the term *classified computer*, and imposes punishment for unauthorized or misused access into one of these protected computers or systems. The Act also mandates fines and jail time for those who commit specific computer-related actions, such as trafficking in passwords or extortion by threatening a computer. In 1992, Congress amended the CFAA to include malicious code, which was not included in the original Act.
- The Cyber Security Enhancement Act of 2002: This Act mandates that hackers who carry out certain computer crimes might now get life sentences in prison if the crime could result in another's bodily harm or possible death. This means that if hackers disrupt a 911 system, they could spend the rest of their days in prison.
- The Uniting and Strengthening America by Providing Appropriate Tools Required to Intercept and Obstruct Terrorism (USA PATRIOT) Act of 2001: Originally passed because of the World Trade Center attack on September 11, 2001, it strengthens computer crime laws and has been the subject of some controversy. This Act gives the U.S. government extreme latitude in pursuing criminals. The Act permits the U.S. government to monitor hackers without a warrant and perform sneak-and-peek searches.
- The Federal Information Security Management Act (FISMA): This was signed into law in 2002 as part of the E-Government Act of 2002, replacing the Government Information Security Reform Act (GISRA). FISMA was

enacted to address the information security requirements for government agencies other than those involved in national security. FISMA provides a statutory framework for securing government-owned and -operated IT infrastructures and assets.

- Federal Sentencing Guidelines of 1991: Provides guidelines to judges so that sentences are handed down in a more uniform manner.
- Economic Espionage Act of 1996: Defines strict penalties for those accused of espionage.

**NOTE** Ethical hackers need to know that U.S. laws are not the only legal guidelines. Most nations have cybercrime laws on the books that address using a computer or network in the commission of a crime or the targeting of another computer or network.

#### **Compliance Regulations**

Although it's good to know what laws your company or client must abide by, ethical hackers should have some understanding of compliance regulations, too. In the United States, laws are passed by Congress. Regulations can be created by executive department and administrative agencies. The first step is to understand what regulations your company or client needs to comply with. Common ones include those shown in Table 1-2.

Name of Law/ Framework	Areas Addressed or Regulated	Responsible Agency or Entity
Sarbanes-Oxley (SOX) Act	Corporate financial information	Securities and Exchange Commission (SEC)
Gramm-Leach-Bliley Act (GLBA)	Consumer financial information	Federal Trade Commission (FTC)
Health Insurance Portability and Accountability Act (HIPAA)	Established privacy and security regulations for the healthcare industry	Department of Health and Human Services (HHS)
ISO/IEC 27001:2013	Operates as a risk management standard and provides requirements for establishing, implementing, and maintaining an information security management system	International Organization for Standardization (ISO)

 Table 1-2
 Compliance Regulations and Frameworks

Name of Law/ Framework	Areas Addressed or Regulated	Responsible Agency or Entity
Children's Internet Protection Act (CIPA)	Controls Internet access to pornography in schools and libraries	Federal Trade Commission (FTC)
Payment Card Industry Data Security Standard (PCI-DSS)	Controls on credit card processors	Payment Card Industry (PCI)

Typically, you will want to use a structured approach such as the following to evaluate new regulations that may lead to compliance issues:

- **Step 1.** Interpret the law or regulation and the way it applies to the organization.
- **Step 2.** Identify the gaps in the compliance and determine where the organization stands regarding the mandate, law, or requirement.
- **Step 3.** Devise a plan to close the gaps identified.
- **Step 4.** Execute the plan to bring the organization into compliance.

Let's look at one specific industry standard that CEH candidates should be aware of because it is global in nature and is a testable topic.

### Payment Card Industry Data Security Standard (PCI-DSS)

PCI-DSS is a standard that most security professionals must understand because it applies in many different countries and to industries around the world. It is a proprietary information security standard that addresses credit card security. It applies to all entities that handle credit card data, such as merchants, processors, acquirers, and any other party that stores, processes, or transmits credit card data. PCI-DSS mandates a set of 12 high-level requirements that prescribe operational and technical controls to protect cardholder data. The requirements follow security best practices and are aligned across six goals:

- Build and maintain a secure network that is PCI compliant
- Protect cardholder data
- Maintain a vulnerability management program
- Implement strong access control measures
- Regularly monitor and test networks
- Maintain an information security policy

For companies that are found to be in noncompliance, the fines can range from \$5,000 to \$500,000 and are levied by banks and credit card institutions.

## Summary

This chapter established that security is based on the CIA triad of confidentiality, integrity, and availability. The principles of the CIA triad must be applied to IT networks and their data. The data must be protected in storage and in transit.

Because the organization cannot provide complete protection for all of its assets, a system must be developed to rank risk and vulnerabilities. Organizations must seek to identify high-risk and high-impact events for protective mechanisms. Part of the job of an ethical hacker is to identify potential threats to these critical assets and test systems to see whether they are vulnerable to exploits.

The activities described are security tests. Ethical hackers can perform security tests from an unknown perspective (black box testing) or with all documentation and knowledge (white box testing). The type of approach to testing that is taken will depend on the time, funds, and objective of the security test. Organizations can have many aspects of their protective systems tested, such as physical security, phone systems, wireless access, insider access, and external hacking.

To perform these tests, ethical hackers need a variety of skills. They not only must be adept in the technical aspects of networks but also must understand policy and procedure. No single ethical hacker will understand all operating systems, networking protocols, or application software. That's okay, though, because security tests typically are performed by teams of individuals, with each person bringing a unique skill or set of skills to the table.

So, even though god-like knowledge isn't required, an ethical hacker does need to understand laws pertaining to hackers and hacking and understand that the most important part of the pretest activities is to obtain written authorization. No test should be performed without the written permission of the network or service. Following this simple rule will help you stay focused on the legitimate test objectives and avoid any activities or actions that might be seen as unethical/unlawful.

# **Exam Preparation Tasks**

As mentioned in the section "How to Use This Book" in the Introduction, you have a couple of choices for exam preparation: the exercises here, Chapter 13, "Final Preparation," and the exam simulation questions in the Pearson Test Prep Software Online.

# **Review All Key Topics**

Review the most important topics in this chapter, noted with the Key Topic icon in the outer margin of the page. Table 1-3 lists a reference of these key topics and the page numbers on which each is found.



Table 1-3	Key Topics for Chapter 1
-----------	--------------------------

Key Topic Element	Description	Page Number
Section	Goals of security	6
Section	Security testing	13
List	Categories of hackers	17
Section	Required skills of an ethical hacker	20
Section	Getting approval	27
Section	Ethical hacking report	28
Section	Ethics and legality	29

## **Define Key Terms**

Define the following key terms from this chapter and check your answers in the glossary:

asset, availability, black box testing, confidentiality, denial of service (DoS), exploit, gray box testing, integrity, RAID, risk, target of engagement (TOE), threat, vulnerability, and white box testing

# Hands-On Labs

As an ethical hacker, it is important to not only be able to test security systems but also understand that a good policy structure drives effective security. While this chapter discusses policy, laws, and rules of engagement, now is a good time to review the SANS Information Security Policy Templates page. These templates should be useful when you are helping an organization promote the change to a more secure setting.

#### **Equipment Needed**

A computer and Internet connection

Estimated Time: 15 minutes

#### Lab 1-1 Examining Security Policies

- **Step 1.** Go to the SANS Information Security Policy Templates page located at https://www.sans.org/security-resources/policies.
- **Step 2.** Click the **Network Security** category, and then click the **Acquisition Assessment Policy** hyperlink.
- **Step 3.** Click the **PDF** hyperlink and review the Acquisition Assessment Policy. It defines responsibilities regarding corporate acquisitions and the minimum requirements of an acquisition assessment to be completed by the information security group.
- **Step 4.** Return to the main Policy Templates page, click the **Old/Retired** category, click the **Risk Assessment Policy** hyperlink, click **PDF**, and review the template. This policy template defines the requirements and provides the authority for the information security team to identify, assess, and remediate risks to the organization's information infrastructure associated with conducting business.
- **Step 5.** Return to the main Policy Templates page, click the **General** category, click the **Ethics Policy** hyperlink, click **PDF**, and review the template. This template discusses ethics and defines the means to establish a culture of openness, trust, and integrity in the organization.

# **Review Questions**

- 1. You have been asked to perform a penetration test for a local company. You have had several meetings with the client and are now almost ready to begin the assessment. Which of the following is the document that would contain verbiage which describes what type of testing is allowed and when you will perform testing and limits your liabilities as a penetration tester?
  - a. Nondisclosure agreement
  - **b.** Rules of engagement
  - c. Service-level agreement
  - **d.** Project scope
- 2. Which of the following addresses the secrecy and privacy of information?
  - a. Integrity
  - **b.** Confidentially
  - c. Availability
  - d. Authentication

**3.** You are part of a pen testing team that has been asked to assess the risk of an online service. Management is concerned as to what the cost would be if there was an outage and how frequent these outages might be. Your objective is to determine whether there should be additional countermeasures. Given the following variables, which of the following amounts is the resulting annualized loss expectancy (ALE)?

Single loss expectancy = \$2,500

Exposure factor = .9

Annual rate of occurrence = .4

Residual risk = \$300

- **a.** \$960
- **b.** \$120
- **c.** \$1,000
- **d.** \$270
- **4.** Who are the individuals who perform legal security tests while sometimes performing questionable activities?
  - **a.** Gray hat hackers
  - **b.** Ethical hackers
  - c. Crackers
  - **d.** White hat hackers
- **5.** Which of the following is the most important step for the ethical hacker to perform during the pre-assessment?
  - **a.** Hack the web server.
  - **b.** Obtain written permission to hack.
  - **c.** Gather information about the target.
  - **d.** Obtain permission to hack.

- **6.** Which of the following is one primary difference between a malicious hacker and an ethical hacker?
  - **a.** Malicious hackers use different tools and techniques than ethical hackers use.
  - **b.** Malicious hackers are more advanced than ethical hackers because they can use any technique to attack a system or network.
  - **c.** Ethical hackers obtain permission before bringing down servers or stealing credit card databases.
  - d. Ethical hackers use the same methods but strive to do no harm.
- **7.** This type of security test might seek to target the CEO's laptop or the organization's backup tapes to extract critical information, usernames, and passwords.
  - **a.** Insider attack
  - **b.** Physical entry
  - **c.** Stolen equipment
  - **d.** Outsider attack
- **8.** Which of the following best describes an attack that altered the contents of two critical files?
  - a. Integrity
  - **b.** Confidentially
  - c. Availability
  - d. Authentication
- **9.** Which individuals believe that hacking and defacing websites can promote social change?
  - a. Ethical hackers
  - b. Gray hat hackers
  - c. Black hat hackers
  - d. Hactivists

- **10.** After the completion of the pen test, you have provided the client with a list of controls to implement to reduce the identified risk. What term best describes the risk that remains after the controls have been implemented?
  - a. Gap analysis
  - **b.** Total risk
  - **c.** Inherent risk
  - **d.** Residual risk
- **11.** This type of security test usually takes on an adversarial role and looks to see what an outsider can access and control.
  - a. Penetration test
  - b. High-level evaluation
  - **c.** Network evaluation
  - d. Policy assessment
- **12.** Assume you performed a full backup on Monday and then an incremental backup on Tuesday and Wednesday. If there was on outage on Thursday, what would you need to restore operations?
  - a. The full backup from Monday
  - b. Both incremental backups from Tuesday and Wednesday
  - c. The full backup from Monday and Wednesday's incremental backup
  - **d.** The full backup from Monday and both incremental backups from Tuesday and Wednesday
- **13.** During a security review you have discovered that there are no documented security policies for the area you are assessing. Which of the following would be the most appropriate course of action?
  - a. Identify and evaluate current practices
  - **b.** Create policies while testing
  - **c.** Increase the level of testing
  - d. Stop the audit

- 14. Your company performs PCI-DSS audits and penetration testing for thirdparty clients. During an approved pen test you have discovered a folder on an employee's computer that appears to have hundreds of credit card numbers and other forms of personally identifiable information (PII). Which of the following is the best course of action?
  - a. Contact the employee and ask why they have the data.
  - **b.** Make a copy of the data and store it on your local machine.
  - c. Stop the pen test immediately and contact management.
  - d. Continue the pen test and include this information in your report.
- **15.** During which step of the incident response process would you be tasked with building the team, identifying roles, and testing the communication system?
  - a. Containment
  - **b.** Recovery
  - **c.** Preparation
  - d. Notification
- **16.** Clark is a talented coder and as such has found a vulnerability in a well-known application. Unconcerned about the ethics of the situation, he has developed an exploit that can leverage this unknown vulnerability. Based on this information, which of the following is most correct?
  - **a.** Clark is a suicide hacker.
  - **b.** Clark has violated U.S. Code Section 1027.
  - c. Clark has developed a zero day.
  - **d.** Clark is a white hat hacker.
- **17.** Your ethical hacking firm has been hired to conduct a penetration test. Which of the following documents limits what you can discuss publicly?
  - **a.** Nondisclosure agreement
  - **b.** PCI-DSS
  - **c.** Memorandum of understanding
  - d. Terms of engagement

- **18.** Which of the following is a common framework applied by business management and other personnel to identify potential events that may affect the enterprise, manage the associated risks and opportunities, and provide reasonable assurance that objectives will be achieved?
  - a. NIST SP 800-37
  - **b.** Qualitative risk assessment
  - c. PC-DSS
  - d. Risk management framework
- **19.** Your ethical hacking firm has been hired to conduct a penetration test. Which of the following documents limits the scope of your activities?
  - **a.** Nondisclosure agreement
  - **b.** PCI-DSS
  - **c.** Memorandum of understanding
  - d. Terms of engagement
- **20.** Which of the following is a proprietary information security standard that requires organizations to follow security best practices and use 12 high-level requirements, aligned across six goals?
  - a. SOX
  - **b.** FISMA
  - c. PCI-DSS
  - d. Risk Management Framework

# **Suggested Reading and Resources**

https://www.eccouncil.org/programs/certified-ethical-hacker-ceh: EC-Council CEH certification details

http://www.informationisbeautiful.net/visualizations/worlds-biggest-databreaches-hacks/: Top IT security breaches

http://searchnetworking.techtarget.com/tutorial/Network-penetration-testing-guide: Guide to penetration testing

https://www.rapid7.com/resources/how-to-respond-to-an-incident/: Incident response methodologies

http://securityaffairs.co/wordpress/49624/hacking/cyber-red-team-blueteam.html: Description of hacking teams including pen testers, blue teams, and red teams

http://www.hackerlaw.org/?page\_id=55: U.S. hacker laws

https://tools.ietf.org/html/rfc1087: Ethics and the Internet

https://www.owasp.org/index.php/Main\_Page: The Open Web Application Security Project

https://www.owasp.org/index.php/Penetration\_testing\_methodologies: Various pen testing methodologies

http://blogs.getcertifiedgetahead.com/quantitative-risk-assessment/: Quantitative risk assessment

https://www.pcisecuritystandards.org/documents/PCI%20SSC%20Quick%20 Reference%20Guide.pdf: A guide to PCI-DSS



# Index

### Symbols

+.htr exploit, 315-316

#### Numbers

007 Shell application layer tunneling, 222 Internet layer tunneling, 220
1G cell phones, 360-363
2G cell phones, 361
3DES (3Data Encryption Standard), symmetric encryption, 488, 491
3G cell phones, 361-362
4G cell phones, 361-362
18 USC 1028 (U.S. federal law), 361
18 USC 1029 (U.S. federal law), 361
802.11 standard and WLAN, 372

# A

Abel password-extraction tool, 176 Absinthe, 345, 367 access attacker's process gaining access, 50 maintaining access, 51 cloud computing, 530 ethical hacker's process, 52 gaining, 18, 50

maintaining, 18, 51 physical access and Trojans, 209 ace locks, physical security, 452 ACK storms, 270 ACK values (active fingerprinting), 131 AckCmd, application layer tunneling, 222 active fingerprinting ACK values, 131 bogus flag probe, 130 FIN probe, 130 fragmentation handling, 131 IPID sampling, 130 ISN sampling, 130 Nmap, 131-132 Queso, 131 TCP initial window, 130 TCP option, 131 type of service, 131 Winfingerprint, 132 Xprobe2, 132 active machines, identifying, 115 active sniffing, 252-253 ARP, 254 DAI, 266 poisoning, 255-257 spoofing, 255-257 DHCP redirect attacks, 259 snooping, 259-260, 266 DNS, 261

MAC flooding, 258-259 spoofing, 260 activity blockers, 232 activity profiling, DoS/DDoS attacks, 287 Acunetix Web Vulnerability Scanner, web server security, 320 AD (Active Directory), 155 Adleman, Leonard, 493 ADMutate, IDS evasion, 411 ADS (Alternate Data Streams), file hiding, 184 advertising, spyware and, 227 **AES** (Advanced Encryption Standard), symmetric encryption, 490-492 Agobot, 212. See also Phatbot Aircrack-ng Suite, WLAN and, 383 AirSnare, 389 Airsnarf, WLAN and, 383 AirSnort, WEP cracking, 384 AirTraf, 384 Aitel, Dave, 317 alarms (delay), physical security, 451 ALE (Annual Loss Expectancy), risk assessment, 12-13 algorithms (encryption), 486-487 Allied Haxor Elite, Trojans and, 210 Amazon, memes, 200 Amitis Trojan, 212 amplification attacks (DNS), web server hacking, 310-311 analyzing malware dynamic analysis, 237-239 static analysis, 234-236 Microsoft Baseline Security Analyzer, web server security, 319 signatures (pattern-matching IDS) via Snort, 406 wireless traffic, WLAN and, 383

Anderson, James, 400 Android mobile device platform, 364-366 AndroRAT, 366 anomaly detection, IDS, 403 antennas, 377 antidetection routines (viruses), 200 antimalware analyzing malware dynamic analysis, 237-239 static analysis, 234-236 detecting malware, 228-231, 234 Registry, scanning for changes, 228 system file verification, 228 Tripwire, 228 antispyware, 227 antivirus programs activity blockers, 232 EICAR and, 232 heuristic scanning programs, 232 integrity checking, 232 Jotti's malware scanning service, 232 online virus/malware scanning sites, 233 signature-scanning programs, 231 virus prevention plans, 230-231 **AP** (Access Points) rogue AP, WLAN, 379 scanning, 116-117 Hping, 128 idle scanning, 119 IPID scanning, 120 Nmap, 123-126 SuperScan, 127 TCP scanning, 118-119 THC-Amap, 127 UDP scanning, 122 war driving, 129 spoofing, WLAN, 379 unauthorized AP, WLAN, 379 **API** (Application Programming Interface), malware detection, 230

AppDetectivePRO, web application security, 339 appenders, viruses, 200 Apple iOS mobile device platform, 366-367 Trojans and, 213 application layer firewalls, 416, 422 tunneling and covert communication, 221-222 application layer (OSI model), 55 application layer (TCP model), session hijacking client-side attacks, 272-274 man-in-the-browser attacks, 272 man-in-the-middle attacks, 272, 277 predicting session token ID, 271 session fixation attacks, 274 session replay attacks, 274 session sniffing, 271 application layer (TCP/IP model), 59 common ports/protocols table, 60-61 DHCP, 61 DNS, 62 FTP, 61 HTTP, 63 **SMTP**, 62 **SNMP**, 63 Telnet, 61 **TFTP. 63** application-level attacks, 282-283 applications mobile devices, sandbox issues, 363 rootkits, 182-183 testing (ethical hacking), 22 web applications, 298, 320 authentication attacks, 328-329 brute-force attacks, 329 buffer overflows, 326-327 CSRF, 323-324 dictionary attacks, 329

Direct OS commands, 327 DoS attacks, 327 Hex encoding, 328 hidden field attacks, 325-326 hybrid attacks, 329 injection flaws, 322 parameter/form tampering, 321-322 password cracking, 329-334 path traversal, 328 scanning tools, 338 securing, 337-339 session fixation, 327 SOAP injection, 327 Unicode encoding, 328 unvalidated input, 321 URL encoding, 328 URL obfuscation, 334-335 WAF, 335 web traffic interception, 335-337 XSS, 323 approval, getting (test plans), 27 Aramco (Saudi Arabian Oil Co.), permanent DoS attacks, 283 archived web pages, viewing, 92 Arduino microcontrollers, picking electronic locks, 454 area controls (physical security), 456, 459 Argo, 448 ARO (Annual Rate of Occurrence), risk assessment, 12-13 ARP (Address Resolution Protocol), 57 active sniffing, 254 Arpwatch, 266 DAI, 266 DNS and, 254 MAC addresses and, 254 poisoning, 255-257 Proxy ARP, 76 replies, 255

requests, 255 spoofing, 255-257 Arpwatch, 266 assessments ethical hacker's process, 52 organizational security process, 52 risk, 12-13 assets, defined, 9 asymmetric encryption, 484, 487-488, 492 Diffie-Hellman, 494 ECC, 494-495 ElGamal, 494 RSA, 493 trapdoor functions, 493 AT&T, 17 ATBASH and the history of cryptography, 485 attachments (email) social engineering and, 465 Trojans and, 209 attack surfaces (networks), mapping automated mapping, 136-137 manual mapping, 135 attacker's process access gaining, 50 maintaining, 51 backdoors, 51 covering tracks, 51 enumeration, 49 escalation of privileges, 51 footprinting, 48 reconnaissance, 48 scanning, 49 auditing cloud computing, 530 Elcomsoft Wireless Security Auditor, 384 organizational security process, 53 RATS, web application security, 338 web server security, 319

Auditpol, 181 Auernheimer, Andrew, 17 AUP (Acceptable Usage Policies), 469 Aurora exploits, 172 authentication authentication attacks cloud computing, 532 flood attacks, 381 biometric authentication acceptance of, 167 CER, 166 FAR. 166 FRR, 166 strength of, 166 certificate-based authentication, 329 cryptography and, 485 de-authentication flood attacks, 381 EAP, WLAN and, 388 forms-based authentication, 329 Kerberos authentication, 168 Linux authentication, 177-180 message digest authentication, 328 OSA, WLAN, 378 passwords, 166 physical security, 462-463 SKA, 378 system testing (ethical hacking), 22 VPN, 485 weak authentication, 485 web application hacking certificate-based authentication, 329 forms-based authentication, 329 message digest authentication, 328 web servers, password cracking, 314 Windows authentication, 168, 173-174 WordPress, 330 authenticity, 485 authority (social engineering), 464 authorization ethical hacking, legality of, 22 third-party authorization attacks, 465

automated exploit tools, web server hacking, 316-317 automated password guessing, 167 availability (CIA triad), 8 Avatar rootkit, 182 Azazel rootkit, 183

#### В

backdoors, 207 attacker's process, 51 ICMP backdoors application layer tunneling, 222 Internet layer tunneling, 220 undocumented firewalls, 423 backups, 8 differential backups, 11 documentation security continuous backups, 449 differential backups, 448 full backups, 448 incremental backups, 449 full backups, 11 incremental backups, 11 bad passwords list, 331 bandwidth attacks, 280 Chargen, 281 DoS/DDoS attacks, 287 Fraggle, 281 BangleDoS, DDoS attacks, 286 banking systems, cryptography, 513 **Banking Trojans**, 535 banner grabbing, 420-421 HTTPrint, 134 Netcat, 134 Telnet, 133 web server hacking, 303-309 Base64, weak encryption, 512 Bash, 109 bastion hosts, 428

**BCP** (Business Continuity Plans), cloud computing, 531 Beast Trojan, 212 **BeEF (Browser Exploitation** Framework), web server hacking, 317 **BER (Basic Encoding Rules), LDAP** enumeration, 156 Berners-Lee, Tim, 302 best practices/standards, ethical hacker's process NIST SP 800-15, 53 OCTAVE, 53 OSSTMM, 54 Big Brother, status monitoring, 98 binary numbers, converting IP addresses to, 424 BinText static malware analysis, 234 biometric access control (physical security, authentication), 462-463 biometric authentication acceptance of, 167 CER, 166 FAR, 166 FRR, 166 strength of, 166 BitLocker, 509 black box (no-knowledge) testing, 13-14, 339 black hat hackers, defined, 17 black hole filtering, DoS/DDoS attacks, 287 BlackBerry mobile device platform, 367 **BlackHole RAT (Remote-Access** Trojans), 211 blackouts, 446 BlackWidow, web server hacking, 308 blind SQL injection attacks, 342 block ciphers (DES), 490 Blowfish, symmetric encryption, 488 BlueBug, 370 BlueScanner, 370 Bluesniff, 369

Bluetooth technology, 199, 368-369 bogons, NAT, 413 bogus flag probe (active fingerprinting), 130 bollards (physical security, facility controls), 460 bot herders, defined, 533 botnets, 524 Citadel botnets, 535 countermeasures egress filtering, 538 IDS, 537 IPID analysis, 538 ISP and legitimate traffic, 538 mitigation, 538 TCP window size, 538 tracebacks, 538 TTL inspection, 538 crimeware kits, 535 DDoS attacks, 537 defined, 533 fast-flux botnets, 534 financial-based attacks, 536 form grabbers, 535 HTML injection, 535 installing, 536 IoT and, 537 IRC servers, 534 Mirai botnet, 12 money mules, 536 Silentbanker botnets, 535 SYN flood attacks, 538 TAN grabbers, 535 box, owning the, 172 Brain, history of viruses, 201 breaches (security), cloud computing, 531 British law, hacking and, 31 broadcast MAC addresses, 76 brownouts, 446 browsers (web)

application layer (TCP) hijacking, 272 browser bugs, Trojans and, 209 man-in-the-browser attacks, 272 brute-force attacks, 176, 329, 495, 512 Brutus encryption-cracking tool, 330, 514 Bryant, Darla, 425 **BSQL Hacker**, 344 BTCrack, 369 buffer overflows, 170-171 buffers, defined, 326 heap-based overflows, 326 SQL2.exe, 345 vulnerable C functions, 326-327 web application hacking, 326-327 **Bugs and Kisses, 368** bump attacks, mobile devices, 363 bump keys, 452 Burger, Ralf, 201 **BurnEye wrappers**, 214 **Burp Proxy** web application hacking, 321 web server hacking, 317 web traffic interception, 335 **Burp Suite** cookies, 333 session hijacking, 276 web application hacking, 330 BYOD policies (mobile devices), 364

# С

CA (Certificate Authority), PKI framework, 503 Caesar's cipher (ROT3) and the history of cryptography, 485 Caffrey, Aaron, 210 Cain and Abel, 257, 384 Cain password-extraction tool, 176 Camillagate, 360 cantennas, 377 Canvas automated exploit tool, 317 Capsa Network Analyzer, dynamic malware analysis, 237 Capt. Midnight, HBO hack, 359 capture filters, 264 capture-the-flag websites, 545 carriers (steganography), 498 CartoReso, mapping network attack surfaces, 136 catastrophic damage (natural disasters), 9 CBC (Cipher Block Chaining) mode (DES), 490 CCTV (Closed-Circuit TV) and area controls (physical security), 456, 459 CEH (Certified Ethical Hacker) exam preparation hands-on activities, 545 suggested study plans, 545-546 cell phones 1G, 360-363 2G, 361 2.5G, 361 3G, 361-362 4G, 361-362 Cellebrite forensic tool, 363 cloning, 360 concerns application sandbox issues, 363 bump attacks, 363 BYOD policies, 364 data confidentiality, 364 data disposal, 364 data exfiltration, 362 data leakage, 364 device support, 364 geolocation/location-based services, 362 jailbreaking, 363, 366-367 malware, 362 mixing personal/private data, 364 spoofing cell towers, 363

eavesdropping, 360 geotagging/location data, 456 managing, 368 platforms Android, 364-366 BlackBerry, 367 iOS. 366-367 Windows Phone, 367 securing, 368 spread spectrum technologies, 361 subscription fraud, 360 triangulation/GPS tracking, 457-458 tumbling attacks, 360 Cellebrite mobile device forensic tool, 363 **CER** (Crossover Error Rates), biometric authentication, 166 certificate servers, PKI framework, 504 certificates certificate-based authentication, web application hacking, 329 digital certificates, 502-503 signed certificates, PKI, 506 CFAA (Computer Fraud and Abuse Act), 17 CFB (Cipher Feedback) mode (DES), 491 Chaos Computer Club, history of viruses, 201 Chappell, Laura, 277 Chargen bandwidth attacks, 281 Charles, Prince, 360 chats, IRC and Trojans, 209 Chkrootkit, 184 chosen cipher-text attacks, 510 chosen plain-text attacks, 510 CIA triad availability, 8 confidentiality, 7 integrity, 7

Cialdini, Robert, 464 **CIPA** (Children's Internet Protection Act), 34 cipher locks (programmable), physical security, 451 cipher text (encryption), 486, 510 circuit-level gateways, 416 Citadel botnets, 535 classifying data cloud computing, 530 commercial data classification and social engineering, 471 government data classification and social engineering, 470-471 clickjacking, 316 client-side attacks application layer (TCP) hijacking, 272-274 **CSRF**, 272 JavaScript and, 272-274 XSS, 272 cloning cell phones, 360 cloud computing, 524 authentication attacks, 532 concerns access, 530 auditing, 530 data classification, 530 dedicated servers, 531 DR/BCP, 531 employee training, 530 encryption, 531 provider viability, 531 regulatory requirements, 530 security breaches, 531 shared servers, 531 SLA, 531 DBaaS model, 529 DDoS attacks, 532 deployment models, 528 DNS attacks, 532

hybrid clouds, 528 IaaS model, 528 MaaS model, 529 man-in-the-middle attacks, 532 PaaS model, 529 SaaS model, 529 security control layers, 533 session hijacking, 532 session riding, 532 side-channel attacks, 532 social engineering, 532 SQL injection, 532 wrapping attacks, 532 XSS, 532 clusters, 198 Code Red worm, 202 cognitive passwords, 469 Cohen, Fred, 201 collisions (hashing), 496 combination locks, physical security, 451 command injection, web application hacking, 322 commercial data classification and social engineering, 471 communication system testing (ethical hacking), 22 community clouds, 528 company directories, footprinting/scanning information-gathering process, 92 compliance regulations, 33-34 Computer Fraud and Abuse Act of 1984, 32 **Computer Management Console** (Microsoft), malware detection, 229 computer-based social engineering, 465 phishing, 466-467 SMiShing, 466 spear phishing, 466-467 whaling, 466

Conficker worm, 203 confidentiality, 470 CIA triad, 7 data disclosure of, 9 mobile devices, 364 defined. 484 ethical hacking, legality of, 23 consistency (social engineering), 464 continuous backups, documentation security, 449 Control Point, 223 converting IP addresses to binary numbers, 424 cookies Burp Suite, 333 Cookie Cadger, session hijacking, 276 CookieSpy, 333 password cracking, web application hacking, 333-334 cordless phones, 359 Core Impact automated exploit tool, 318 covering tracks, 18 attacker's process, 51 ethical hacker's process, 52 file hiding, 184-185 logs clearing log files, 181 disabling, 181 rootkits, 182-184 covert communication, 194-195 covert channels, 115, 217 Pirate Bay, The, 223 storage channel attacks, 217 TCSEC and, 217 timing attacks, 217 tunneling application layer, 221-222 Internet layer, 218-220 port redirection, 223-225 transport layer, 220-221

Cowden, Jim, 223 coWPAtty, 384 cracking defined, 17 encryption brute-force attacks, 512 Brutus tool, 514 chosen cipher-text attacks, 510 chosen plain-text attacks, 510 cipher-text only attacks, 510 CryptoTool, 514 Hashcat tool, 514 inference attacks, 509 John the Ripper, 514 known plain-text attacks, 510 man-in-the-middle attacks, 510 Poodlebleed, 511 replay attacks, 510 rubber hose attacks, 510 side-channel attacks, 510 THC-Hydra tool, 514 weak encryption, 512-513 passwords Brutus tool, 514 cookies, 333-334 CryptoTool, 514 Hashcat tool, 514 *Fohn the Ripper*, 514 Linux passwords, 180-181 preteen style, 332 SQLbf, 344 THC-Hydra tool, 514 web application hacking, 329-334 web server hacking, 314 Windows passwords, 175-177 software crackers, defined, 19 system crackers, defined, 19 Wi-Fi networks, 384 WPA encryption, 384

crimeware kits, 535 CRL (Certificate Revocation Lists), PKI framework, 503 crosscut shredders, documentation security, 448 cross-frame scripting, 316 Cryptcat, 221 crypters, Trojans and, 215-216 cryptography, 8, 481 authentication, 485 authenticity, 485 BitLocker, 509 brute-force attacks, 512 chosen cipher-text attacks, 510 chosen plain-text attacks, 510 cipher-text only attacks, 510 cloud computing, 532 defined, 484 EFS, 509 encryption algorithms, 486-487 asymmetric encryption, 484, 487-488, 492-495 banking systems and, 513 brute-force attacks, 512 Brutus tool, 514 chosen cipher-text attacks, 510 chosen plain-text attacks, 510 cipher text, 486 cipher-text only attacks, 510 confidentiality, 484 cryptographic keys, 486 CryptoTool, 514 defined, 484, 487 EFS, 509 Hashcat tool, 514 history of, 487 inference attacks, 509 John the Ripper, 514 known plain-text attacks, 510 man-in-the-middle attacks, 510

plain text, 486 Poodlebleed, 511 public key encryption. See asymmetric encryption replay attacks, 510 rubber hose attacks, 510 side-channel attacks, 510 SSLv3, 511 substitution ciphers, 486 symmetric encryption, 484-492 THC-Hydra tool, 514 weak encryption, 512-513 hashing collisions, 496 digital certificates, 502-503 digital signatures, 496 hash values, 495 integrity, 485 MD5, 496 SHA-1, 496 steganography, 497-502 history of, 485-487 inference attacks, 509 integrity, defined, 485 IPsec, 508 known plain-text attacks, 510 LAN Turtles, 507 man-in-the-middle attacks, 510, 532 nonrepudiation, 485 PGP, 507 PKI CA, 503 certificate servers, 504 CRL, 503 RA, 504 trust models, 504-506 X.509 standard, 504 **PPTP**, 509 replay attacks, 510 rubber hose attacks, 510

side-channel attacks, 510 S/MIME, 507 SSH, 507 SSL, 508 CryptoTool encryption-cracking tool, 514 CSMA/CA (Carrier Sense Multiple Access/Collision Avoidance), WLAN, 372 CSMA/CD Ethernet, WLAN, 372 CSRF (Cross-Site Request Forgery), 272, 323-324 CurrPorts, malware detection, 229 Cyber Security Enhancement Act of 2002, 32 cyberattacks, 9 cybercriminals, defined, 19 cyberterrorists, defined, 19 Cydia, 367 CypherX Crypter, 216

#### D

Daemen, Joan, 492 DAI (Dynamic ARP Inspection), 266 data classifying cloud computing, 530 commercial data and social engineering, 471 government data and social engineering, 470-471 confidentiality, mobile devices, 364 disposal, mobile devices, 364 exfiltration, mobile devices, 362 hiding, 206 leakage, mobile devices, 364 data link layer (Layer 2), OSI model, 56 databases hacking, 298, 339 SQL injection attacks, 341-344 SQL server identification, 340-341

hierarchical database management system, 340 network database management system, 340 object-oriented database management system, 340 popular applications, 340-341 relational database management system, 340 testing (ethical hacking), 22 Datapipe, port redirection, 224 DBaaS (Database as a Service) cloud computing model, 529 DDoS (Distributed Denial of Service) attacks, 248, 284-285 botnets, 537 cloud computing, 532 countermeasures activity profiling, 287 black hole filtering, 287 DoS prevention services, 287 egress filtering, 288-289 load balancing, 287 maximizing bandwidth, 287 mitigation, 289 throttling, 287 tracking attack sources, 289 tools BangleDoS, 286 Dereil, 286 DoS HTTP, 286 HOIC, 286 LOIC, 286 Pandora, 286 TFN, 285 Trinoo, 286 web server hacking, 310 DDoS (Distributed DoS) attacks, 10 dedicated servers, cloud computing, 531 defacing websites, web server hacking, 313

Defense in Depth (physical security), 384-386, 463 delay alarms, physical security, 451 deleting data from mobile devices, 364 Dendroid, 366 deny all, 50 Der Spiegel, 183 Dereil, DDoS attacks, 286 DES (Data Encryption Standard), 489 block ciphers, 490 CBC mode, 490 CFB mode, 491 ECB mode, 490 OFB mode, 491 rounds, 490 stream ciphers, 490 symmetric encryption, 488 destruction of physical assets and physical security, 445 device locks, physical security, 452 **DHCP** (Dynamic Host Configuration Protocol), 61 redirect attacks, 259 snooping, 259-260, 266 dictionary attacks, 175 SQLDict, 344 web application hacking, 329 differential backups, 11, 448 Diffie, Dr. W asymmetric encryption, 492-494 Diffie-Hellman encryption, 494 Dig, 111-112 digital certificates, 502-503 digital signatures, 496 digital watermarks, 502 Direct OS commands, web application hacking, 327 directories (company), footprinting/ scanning information-gathering process, 92

directory (path) traversal, web server hacking, 311-313 **DIRECTV, 358-359** disaster recovery, 8, 531 disasters (natural), 9 disclosure of confidential information, 9 disgruntled employees as hackers, 18 DISH Network, 358-359 display filters, 264 **DLL** injection, 169, 175 DMZ (Demilitarized Zones), 136, 416-417, 428 DNS (Domain Name Service), 62 application layer tunneling, 221 ARP and, 254 attacks amplification attacks, 310-311 cloud computing, 532 server hijacking, 310-311 cache poisoning, 261 DNSSEC, 266 enumeration, 107-111, 163 IPv4 DNS records/types, 108-109 queries, 105 reverse DNS lookups, 267 spoofing, 261 web server hacking, 310-311 zone transfers, 163 dnscat, 221 **DNSChanger**, 213 **DNSSEC (DNS Security Extensions)**, DNS spoofing, 266 "do no harm," legality of ethical hacking, 24 documentation footprinting information-gathering process, 91 scanning information-gathering process, 91 security backups, 448-449 shredders, 448

dogs (physical security, facility controls), 460 domain proxies, 107 doors (physical security, area controls), 456 DoS IDS and, 410 testing (ethical hacking), 21 DoS (Denial of Service) attacks, 8, 206, 248 application-level attacks, 283 authentication flood attacks, 381 bandwidth attacks, 280-281 booter sites, 279 countermeasures, 288 activity profiling, 287 black hole filtering, 287 DoS prevention services, 287 egress filtering, 289 load balancing, 287 maximizing bandwidth, 287 mitigation, 289 throttling, 287 tracking attack sources, 289 DDoS attacks, 10, 284 botnets, 537 cloud computing, 532 countermeasures, 287-289 tools, 285-286 web server hacking, 310 de-authentication flood attacks, 381 equipment destruction attacks, 381 hacktivism and, 280 ICMP attacks, 282 methodology of, 278 network-jamming attacks, 381 peer-to-peer attacks, 282 permanent DoS attacks (phlashing attacks), 283-284 program-level attacks, 282-283 Smurf attacks, 282

SYN flood attacks, 281 web application hacking, 327 web server hacking, 310 WLAN, 380-381 DoS HTTP, DDoS attacks, 286 double decode directory (path) traversal, 312 **Double DES (3Data Encryption** Standard), symmetric encryption, 491 **DR/BCP** (Disaster Recovery/Business Continuity Plans), cloud computing, 531 DroidSheep, 366 Dropbox, 7 droppers, 227 Dsniff, 265 **DSSS (Direct-Sequence Spread** Spectrum), 373 dual-homed host firewalls, 417 DumpSec, LDAP enumeration, 158 dumpster diving, 48, 164, 448 Dupuis, Clement, 387 dynamic malware analysis, 237

#### Ε

E-banking, 206 **EAP** (Extensible Authentication Protocol), WLAN and, 388 earthquakes and physical security, 445 eavesdropping 1G cell phones, 360 WLAN, 378 eBLASTER, 226 ECB (Electronic Code Book) mode (DES), 490 ECC (Elliptic Curve Cryptography), 494-495 echo replies, 115 echo requests, 115 Economic Espionage Act of 1996, 33 EDGAR database, footprinting/scanning information-gathering process, 97

EFS (Encrypting File System), 509 egress filtering botnets and, 538 DoS/DDoS attacks, 289 **EICAR** (European Institute of Computer Antivirus Research), 232 **Elcomsoft Wireless Security Auditor**, 384 **Electronic Communications Privacy Act**, 32, 470 electronic locks, 454 ElGamal encryption, 494 email attachments social engineering and, 465 Trojans and, 209 phishing attacks, 467 SMTP, 60 employees cloud computing training, 530 disgruntled employees, as hackers, 18 hiring/termination policies and social engineering, 469 ID badges, 469 NDA, 469 physical security, 447 searches, footprinting/scanning information-gathering process, 94-97 encapsulation, TCP/IP model, 58 encryption algorithms, 486-487 asymmetric encryption, 484, 487-488, 492 Diffie-Hellman, 494 ECC, 494-495 ElGamal, 494 RSA, 493 trapdoor functions, 493 banking systems and, 513 cipher text, 486 cloud computing, 531 confidentiality, defined, 484

cracking brute-force attacks, 512 Brutus tool, 514 chosen cipher-text attacks, 510 chosen plain-text attacks, 510 cipher-text only attacks, 510 CryptoTool, 514 Hashcat tool, 514 inference attacks, 509 John the Ripper, 514 known plain-text attacks, 510 man-in-the-middle attacks, 510 Poodlebleed, 511 replay attacks, 510 rubber hose attacks, 510 side-channel attacks, 510 THC-Hydra tool, 514 weak encryption, 512-513 cryptographic keys, 486 defined, 484, 487 EFS, 509 history of, 487 plain text, 486 public key encryption. See asymmetric encryption session hijacking, 277 sniffers and, 263 SSLv3, breaking via Poodlebleed, 511 substitution ciphers, 486 symmetric encryption, 484-486 3DES, 488, 491 AES, 490-492 Blowfish, 488 DES, 488-491 Double DES, 491 key distribution, 489 RC, 492 RC4, 488, 492 RC5, 488, 492 RC6, 488 Rijndael, 488, 492 SAFER, 488

Videocipher II satellite encryption, 358 weak encryption Base64, 512 Uuencode, 513 XOR, 512 web server hacking, 316 web server security, 319 WPA encryption, cracking, 384 Enigma, history of cryptography, 487 enrollment periods (biometric access control), 463 enum4linux command, Linux enumeration, 162 enumeration, 18 attacker's process, 49 defined, 148, 152 DNS enumeration, 163 footprinting/scanning informationgathering process, 107-111 LDAP enumeration, 155-160 Linux enumeration, 161-162 NTP enumeration, 162-163 SMTP enumeration, 163 SNMP enumeration Network Performance Monitor, 161 snmpwalk, 160 SNScan, 161 UNIX enumeration, 161-162 web server hacking, 303-309 Windows enumeration, 152-155 equipment destruction attacks, 381 failure and physical security, 445 equipment controls (physical security), 445 delay alarms, 451 fax machines, 454-455 locks, 449-454 visibility shields, 451

error-based SQL injection attacks, 342 escalation of privilege attacker's process, 51 DLL injection, 169 horizontal escalation, 172 vertical escalation, 172 EtherFlood, MAC flooding, 258 Ethernet, WLAN, 372 ethical hacking application testing, 22 assessments, 52 authentication system testing, 22 communication system testing, 22 covering tracks, 52 database testing, 22 defined, 17-19 "do no harm," 24 DoS testing, 21 external penetration testing, 21 gaining access, 52 information gathering, 21 internal penetration testing, 21 legality of authorization, 22 confidentiality, 23 defining ethics, 23 NDA. 22 maintaining access, 52 modes of, 21-22 network gear testing, 21 NIST SP 800-15, 53 OCTAVE, 53 OSSTMM, 54 permissions, 52 physical security testing, 22 reconnaissance, 52 reports, 28-29, 52 scanning, 52 security testing, 53-54 skill requirements, 20-21

standards/practices, 53-54 stolen equipment attacks, 22 wireless network testing, 22 ethics, 23, 29-30 Ettercap ARP spoofing, 257 session hijacking, 274-277 **European Union Privacy Law, 470** evil-twin attacks, 379. See also man-inthe-middle attacks exam preparation hands-on activities, 545 suggested study plans, 545-546 ExploitDB website, identifying web server vulnerabilities, 309 exploiting vulnerabilities, 169 buffer overflow, 170-171 StickyKeys, 170 exploits +.htr exploit, 315-316 automated exploit tools, web server hacking, 316-317 defined, 11-12 exploit database website, 50 Unicode Web Traversal, 203 web resources, 50 external penetration testing (ethical hacking), 21 eye-recognition systems (biometric access control), 463

#### F

Facebook, dangers of, 97 FaceNiff, 366 facial scans (biometric access control), 462 facility controls (physical security) bollards, 460 dogs, 460 fences, 458-459 guards, 459

lighting, 459 mantraps, 460 turnstiles, 460 failover equipment, 8 failure (equipment) and physical security, 445 FakeToken, 366 false positives, IDS and, 409 **Family Education Rights and Privacy** Act, 470 FAR (False Acceptance Rates) biometric access control, 463 biometric authentication, 166 fast infections, 199 fast-flux botnets, 534 faults (power anomalies), 446 fax machines, physical security, 454-455 Federal Sentencing Guidelines of 1991, 33 fences (physical security, facility controls), 458-459 FGdump password-extraction tool, 175 FHSS (Frequency-Hopping Spread Spectrum), 373 files hiding, 184-185 infections, 198 injection, web application hacking, 322 system files, verifying, 228 filetype (Google search term), 99 FIN probe (active fingerprinting), 130 financial-based botnet attacks, 536 finger command, Linux enumeration, 162 finger-printing layer, BurnEye wrappers, 214 fingerprinting active fingerprinting ACK values, 131 bogus flag probe, 130 FIN probe, 130

fragmentation handling, 131 IPID sampling, 130 ISN sampling, 130 Nmap, 131-132 Queso, 131 TCP initial window, 130 TCP options, 131 type of service, 131 Winfingerprint, 132 Xprobe2, 132 biometric access control, 462 default ports/services, 133 open services, 133-135 passive fingerprinting, 129 fire physical security, 444 prevention/detection/suppression (physical security), 461 Firesheep, session hijacking, 276 firewalking, 412, 419 firewalls, 396, 412 application layer firewalls, 416 bypassing application layer, 422 *HTTP*, 422 HTTPS, 422 ICMP, 422 inside attacks, 423, 427 internal backing, 423, 427 Internet layer, 421 misconfigured firewalls, 423 physical security, 423 poor policies, 423 proxy servers, 423 secondary connections, 423 social engineering, 423 syslog services, 424 TFTP, 425 transport layer, 422 tunneling, 423

UDP, 422 undocumented firewalls, 423 circuit-level gateways, 416 connecting, 424 DMZ, 416-417 dual-homed host firewalls, 417 ethical hacker skill requirements, 20 identifying banner grabbing, 420-421 firewalking, 419 port scanning, 417-418 NAT, 413 packet filters, 414-417 screened host firewalls, 417 stateful inspection firewalls, 416-417 WAF, 335 **FISMA** (Federal Information Security Management Act), 32 Flame virus, 199 Flappy Bird, 468 Flawfinder, web application security, 338 Flexilis, BlueSniper rifle, 369 flood attacks authentication flood attacks, 381 de-authentication flood attacks, 381 IDS and, 408 MAC flooding, 258-259 floods (natural disasters) and physical security, 444 FOCA, 101 footprinting, 18 active machines, identifying, 115 AP scanning, 116-117 Hping, 128 idle scanning, 119 IPID scanning, 120 Nmap, 123-126 SuperScan, 127 TCP scanning, 118-119 THC-Amap, 127

UDP scanning, 122 war driving, 129 attacker's process, 48 fingerprints active fingerprinting, 130-132 default ports/services, 133 open services, 133-135 passive fingerprinting, 129 information-gathering process, 90 DNS enumeration, 107-111 documentation, 91 EDGAR database, 97 employee/people searches, 94-97 Google hacking, 98-103 job boards, 93-94 organization websites, 91-93 registrar queries, 104-107 Usenet, 103-104 mapping attack surfaces automated mapping, 136-137 manual mapping, 135 network ranges, determining, 112-114 port scanning, 116-117 Hping, 128 idle scanning, 119 IPID scanning, 120 Nmap, 123-126 port knocking, 128 SuperScan, 127 TCP scanning, 118-119 *THC-Amap*, 127 UDP scanning, 122 war driving, 129 forensics Cellebrite mobile device forensic tool, 363 man-in-the-middle attacks, 276 forms authentication, 329

form grabbers, botnets, 535

form/parameter tampering, 321-322 web application hacking, 321-322 Fournier, Rodney, 93 FPipe, port redirection, 225 FQDN (Fully Qualified Domain Names), 62 Fraggle bandwidth attacks, 281 fragmentation active fingerprinting, 131 IP, 68-70 overlapping fragmentation attacks, 70 fraud, U.S. federal laws, 31-32 free speech and the Internet, 93 freeware, Trojans and, 209 FRR (False Rejection Rates) biometric access control, 463 biometric authentication, 166 FTP (File Transfer Protocol), 61, 425 FTP Trojans, 206 full backups, 11, 448 full-knowledge (white box) testing, 14 fuzzing, 339

#### G

gaining access, 18 Galbraith, Bryce, 234 geolocation/location-based services, mobile devices, 362 geotagging/location data (physical security), 456 GFI LanGuard, web server security, 318-320 Gh0st RAT (Remote-Access Trojans), 212, 467 GHDB (Google Hacking Database), 101 Ghost Keylogger, 226 GhostNet spear phishing attack, 467 GID (Group ID), 154 Gilmore, John, 511 Gingrich, Newt, 360 GLBA (Gramm-Leach-Bliley Act), 33

goals, test plans, 26-27 Gonzalez, Albert, 339 Google Android mobile device platform, 364-366 Google Groups, 103 hacking, 98-103 search terms, 99 government data classification and social engineering, 470-471 GPS (Global Positioning System) mapping and WLAN, 383 tracking/smartphone triangulation, 457-458 grabbing banners, 303-309, 420-421 gray box (partial-knowledge) testing, 14 gray hat hackers, defined, 17 Green, Julian, 210 guards (physical security, facility controls), 459 guessing passwords, 165-167

# Η

hackers, defined, 16 black hat hackers, 17 cybercriminals, 19 cyberterrorists, 19 disgruntled employees, 18 ethical hackers, 17-21 gray hat hackers, 17 phreakers, 18 script kiddies, 18 software hackers, 19 suicide hackers, 17 system hackers, 19 white hat hackers, 17 hacking laws, evolution of, 31 hacktivism, DoS attacks, 280 hacktivists, 30 Hamster, session hijacking, 276 hand geometry (biometric access control), 462

hardware keyloggers, 225-226 Hashcat encryption-cracking tool, 514 hashing, 167 collisions, 496 digital certificates, 502-503 digital signatures, 496 hash values, 495 integrity, defined, 485 MD5, 496 SHA-1, 496 steganography carriers, 498 defined, 497 digital watermarks, 502 laser printers, 501 operation of, 498-499 tools, 499-502 Have I Been Pwned? website, 165 Havij, SQL injection, 345 HBO, 359 headers **ICMP. 218** IPv4, 67 IPv6, 67 TCP headers, 117-118 heap spraying, 172 heap-based buffer overflows, 326 Heartbleed, 508 Hell Raiser, 213 Hellman, Dr. M.E. asymmetric encryption, 492-494 Diffie-Hellman encryption, 494 help desk procedures and social engineering, 469 Hennard, George, 460 heuristic scanning antivirus programs, 232 Hex encoding, web application hacking, 328 hidden field attacks, web application hacking, 325-326

hiding data, 206 files, 184-185 HIDS (Host-based IDS), 400 hierarchical database management system, 340 hierarchical trust model (PKI), 505 high-level assessments/audits (Level I assessments), security testing, 15 hijacking DNS servers, 310-311 sessions, 56, 248, 267 application layer (TCP) hijacking, 271-277 cloud computing, 532 encryption, 277 preventing, 277 transport layer (TCP) bijacking, 267-270 HIPAA (Health Insurance Portability and Accountability Act), 33, 470 hiring/termination policies and social engineering, 469 Hitprint, web server hacking, 308-309 hoax viruses, 199 HOIC (High Orbit Ion Cannon), DDoS attacks, 286 honeynets, 428 honeypots, 428 defined, 396 detecting, 430-431 types of, 429-430 hopcount ramping (firewalking), 419 horizontal privilege escalation, 172 host routing, WLAN, 380 Hping AP scanning, 128 firewalls, port scanning, 418 port scanning, 128

HTML (Hypertext Markup Language) HTML injection, botnets, 535 web servers, 302 HTTP (Hypertext Transfer Protocol), 63 application layer tunneling, 221 DoS HTTP, DDoS attacks, 286 firewalls, bypassing, 422 GET requests, session hijacking, 276 response splitting, web server hacking, 314 tunneling, 223, 411 web servers, 302 HTTPrint, banner grabbing, 134 HTTPS (HTTP over SSL) application layer tunneling, 221 firewalls, bypassing, 422 Hunt, session hijacking, 276 hurricanes (tropical storms) and physical security, 444 hybrid attacks password attacks, 175 web application hacking, 329 Hyena GUI tool, LDAP enumeration, 158

IaaS (Infrastructure as a Service) cloud computing model, 528
IANA (Internet Assigned Numbers Authority), 104, 117
IBM Internet Scanner, web server security, 320
ICANN (Internet Corporation for Assigned Names and Numbers), 104
IceSword, malware detection, 229
ICMP (Internet Control Message Protocol), 70-71
backdoors application layer tunneling, 222 Internet layer tunneling, 220

firewalls, bypassing, 422 headers, 218 ICMPSend application layer tunneling, 222 Internet layer tunneling, 220 ping command and, 218 Smurf attacks, 282 traceroute, 72-74 IDA Pro static malware analysis, 234 identifying active machines, 115 firewalls banner grabbing, 420-421 firewalking, 419 port scanning, 417-418 phishing attacks, 467 SQL servers, database hacking, 340-341 web server vulnerabilities, 309 identity, Windows security, 154, 158 idle scanning, 119-121 **IDP** (Intrusion Detection Prevention), 412 IDS (Intrusion Detection Systems), 396 anomaly detection, 403 botnets and, 537 components of, 400 evasion ADMutate, 411 DoS, 410 false positives, 409 flooding, 408 HTTP tunneling, 411 insertion attacks, 408 invalid RST, 410 Mendax, 411 Nessus, 411 NIDSbench, 411 obfuscation, 410

post-connection SYN, 410 pre-connection SYN, 410 session splicing, 408-409 shellcode attacks, 409 tools, 411-412 HIDS, 400 NIDS, 400 pattern-matching IDS (signatures), 403-406, 410 port scans, 49 protocol-decoding IDS, 403 Snort, 410 components of, 404 keywords, 405 rules, 405-406 signature analysis, 406 true/false matrix, 401 tuning, 401-402 WLAN and, 389 IFrame attacks, 274 **IIS (Internet Information Services)** IIS Lockdown, 319 vulnerabilities, 315-316 web servers backing, 315-316 security, 319 WebDAV, 315 Iliad, The, 205 IM (Instant Messaging), Trojans and, 209 ImageHide stenographic tool, 500 implementation, organizational security process, 52 important user attacks, 464 in person attacks, 465 incident response process, 16 incremental backups, 11, 449 infection routines (viruses), 200 inference attacks, 509

information-gathering ethical hacking, 21 footprinting/scanning, 90 DNS enumeration, 107-111 documentation, 91 EDGAR database, 97 employee/people searches, 94-97 Google hacking, 98-103 job boards, 93-94 organization websites, 91-93 registrar queries, 104-107 Usenet, 103-104 injection attacks (SQL), 339-344 injection flaws, web application hacking, 322 inrushes (power anomalies), 446 insertion attacks, IDS and, 408 insider attacks, bypassing firewalls, 423, 427 inSSIDer, Wi-Fi network discovery, 382 integrity checking, 232 CIA triad, 7 defined, 485 intercepting web traffic, web application hacking, 335-337 internal hacking, bypassing firewalls, 423, 427 internal penetration testing (ethical hacking), 21 Internet, free speech and, 93 Internet layer firewalls, bypassing, 421 tunneling, covert communication and, 218-220 Internet layer (TCP/IP model), 66 ICMP, 70-74 IP fragmentation, 68-70 source routing, 72

IPv4 addressing, 67-68 headers, 67 IPv6 headers, 67 traceroute, 72-74 intitle (Google search term), 99 inurl (Google search term), 99 invalid RST, IDS and, 410 iOS mobile device platform, 366-367 IoT (Internet of Things) botnets and, 537 physical security and, 447 Shodan website, 447 **IP** (Internet Protocol) addresses, converting to binary numbers, 424 fragmentation, 68-70 IPv4 addressing, 67-68 DNS records/types, 108-109 headers, 67 IPv6 headers, 67 overlapping fragmentation attacks, 70 source routing, 72 IPC\$ share, 156 **IPID (Internet Protocol ID)** ACK scans, 122 botnets and, 538 FTP Bounce scans, 122 open port, 120 port closed, 121 RPC scans, 122 sampling (active fingerprinting), 130 Window scans, 122 IPIP, 56 IPsec (IP Security), 508 **IRC (Internet Relay Chats)** servers, botnets, 534 Trojans and, 209

iris recognition (biometric access control), 463
ISAPI DLL buffer-overflow attacks, 315
ISN (Initial Sequence Number) sampling (active fingerprinting), 130
ISO/IEC 27001:2013, 33
ISP (Internet Service Providers), botnets and legitimate traffic, 538

#### J

JAD (Java Application Descriptor) files, BlackBerry exploits, 367 jailbreaking mobile devices, 363, 366-367 jammers, network-jamming attacks, 381 Jaschan, Sven, 203 Java watering-hole attacks, 172 JavaScript, client-side attacks, 272-274 job boards, footprinting/scanning information-gathering process, 93-94 John the Ripper encryption-cracking, 514 password-extraction, 176, 180-181 Jotti's malware scanning service, 232 Jumper RAT (Remote-Access Trojans), 212

# K

Kali Linux, 137, 545-546 Kalman, Steve, 290 KerbCrack, 168 Kerberos authentication, 168 Windows authentication, 173-174 kernel rootkits, 182-183 KeyGhost keylogger, 169, 226 keyloggers, 194 eBLASTER, 226 Ghost Keylogger, 226 hardware keyloggers, 225-226 KeyGhost, 168, 226

KeyStrokeSpy, 169 software keyloggers, 226 Spy PC Keylogger, 226 Veriato Investigator, 226 web server security, 319 keys cryptographic keys (encryption), 486 public key encryption. See asymmetric encryption symmetric encryption key distribution, 489 KeyStrokeSpy, keylogger, 169 Kismet, 384, 389 Kmart, free speech and the Internet, 93 known plain-text attacks, 510 Kocher, Paul, 511

# L

L0phtCrack password-extraction tool, 175-176 LAN (Local Area Networks) LAN Turtles, 507 WLAN, 370 802.11 standard, 372 ad boc mode, 371 AP spoofing, 379 cantennas, 377 cracking/compromising Wi-Fi networks, 384 CSMA/CA. 372 CSMA/CD Ethernet, 372 defense in depth concept, 384-386 DoS attacks, 380-381 EAP, 388 eavesdropping, 378 evil-twin attacks, 379 frequencies, 372 GPS mapping, 383 bost routing, 380 IDS, 389 infrastructure mode, 371

launching wireless attacks, 383 misuse detection, 389 OSA, 378 rogue/unauthorized AP, 379 security, 373-375, 384-389 site surveys, 386-387 spread spectrum technology, 372 SSID, 371, 385 threats, 376-381 war chalking, 376 war driving, 377 war flying, 377 WEP, 373-375 Wi-Fi network discovery, 381-382 wireless traffic analysis, 383 WPA, 375 WPA2, 375 Land attacks, 283 laser printers and steganography, 501 LCP password-extraction tool, 176 LDAP (Lightweight Directory Access Protocol) AD, 155 enumeration, 155-160 LDAP injection, web application hacking, 322 Ldp, LDAP enumeration, 159 Leaked Source website, 165 leaking data, mobile devices, 364 least privilege, principle of, 61 legality British law, 31 compliance regulations, 33-34 ethics, 29-30 hacking laws, evolution of, 31 ISO/IEC 27001:2013, 33 PCI-DSS, 34 Trojans and, 210 U.S. federal laws, 30 CIPA, 34

Computer Fraud and Abuse Act of 1984, 32 Cyber Security Enhancement Act of 2002, 32 Economic Espionage Act of 1996, 33 Electronic Communication Privacy Act, 32 Federal Sentencing Guidelines of 1991, 33 FISMA, 32 GLBA, 33 HIPAA, 33 SOX Act, 33 U.S. Code Title 18, 31 USA PATRIOT Act of 2001, 32 Let Me Rule RAT (Remote-Access Trojans), 212 lighting (physical security, facility controls), 459 liking (social engineering), 464 link (Google search term), 99 **LINNT, 173** Linux authentication, 177-180 enumeration, 161-162 ethical hacker skill requirements, 20 Kali Linux, 137 passwords, 177-181 ping capture, 219 LKM (Loadable Kernel Module), rootkits and, 182 LLC (Logical Link Control) layer, data link layer (OSI model), 57 LM, Windows authentication, 173-174 load balancing, DoS/DDoS attacks, 287 Locard's exchange principle, 181 location data/geotagging (physical security), 456 location-based services/geolocation, mobile devices, 362 locks, physical security, 449 ace locks, 452

bypassing locks bump keys, 452 lock picking, 452-454 scrubbing locks, 452 combination locks, 451 device locks, 452 electronic locks, 454 grades of locks, 451 master key locks, 452 picking locks, 452-454 programmable cipher locks, 451 tumbler locks, 450 warded locks, 450 logs clearing log files, 181 disabling, 181 LOIC, DDoS attacks, 286 Loki, application layer tunneling, 222 LoriotPro, 114 LSASS (Local Security Authority Server Service), 155, 167

#### Μ

MaaS (Monitoring as a Service) cloud computing model, 529 MAC (Media Access Control) layer, data link layer (OSI model), 57 MAC addresses, 75 ARP and, 254 broadcast MAC addresses, 76 flooding, 258-259 malware prevention, 237 multicast MAC addresses, 76 spoofing, 260 unicast MAC addresses, 76 MAC filtering, WLAN and, 386 MacDougall, John R., 359 Macof, MAC flooding, 259 macro infections, 198 magnetic strip cards, authentication (physical security), 462

mainframes, ethical hacker skill requirements, 20 maintaining access, 18 malware, 9 analyzing dynamic analysis, 237-239 static analysis, 234-236 antimalware, 234-239 detecting malware, 228-231, 234 Registry, scanning for changes, 228 system file verification, 228 Tripwire, 228 covert communication, 194-195 application layer tunneling, 221-222 covert channels, 217 Internet layer tunneling, 218-220 Pirate Bay, The, 223 port redirection, 223-225 storage channel attacks, 217 TCSEC and, 217 timing attacks, 217 transport layer tunneling, 220-221 detecting, 228-231, 234 keyloggers, 194, 225-226 mobile devices, 362 ransomware, 203 spyware, 198, 227 Trojans, 194 Apple products and, 213 backdoors, 207 browser bugs, 209 communication methods, 206-208 crypters, 215-216 data biding, 206 delivery mechanisms, 208-210 distributing, 213-216 DoS attacks, 206 E-banking, 206 effects of, 210 email attachments, 209

freeware, 209 FTP, 206 goals of, 208 IM. 209 infection mechanisms, 208-210 IRC, 209 legal issues, 210 P2P networks, 209 packers, 214-216 physical access as delivery method, 209 poison apple attacks, 207 ports, 206-208 proxies, 206 RAT, 206, 211 security software disablers, 206 social engineering and, 213 Tini, 211 tools, 210-213 types of, 205-206 Visual Basic Trojans, 212 watering holes, 209 wrappers, 213-216 viruses, 194, 197 antidetection routines, 200 antivirus programs, 230-233 appenders, 200 Brain, 201 clusters, 198 components of, 200 fast infections, 199 file infections, 198 Flame, 199 history of, 201 boaxes, 199 infection routines, 200 macro infections, 198 master boot record infections, 198 Melissa, 202 memes, 199-200 multipartite viruses, 199

payloads, 200 polymorphic viruses, 199 prependers, 200 prevention plans, 230-231 ransomware, 203 search routines, 200 sparse infections, 199 tools, 204-205 transmission methods, 198-199 trigger routines, 200 types of, 198-200 well-known viruses, 202-203 worms, 194, 197, 202-203 man-in-the-browser attacks, application layer (TCP) hijacking, 272 man-in-the-middle attacks, 510. See also evil-twin attacks application layer (TCP) hijacking, 272, 277 cloud computing, 532 POODLE attacks, 316 web server hacking, 313 man-made threats to physical security, 445 managing cell phones (smartphones), 368 databases, 340 mobile devices, 368 projects, ethical hacker skill requirements, 21 risk, backups, 11 mantraps (physical security, facility controls), 460 mapping networks attack surfaces, 135-137 subnets and, 112 SolarWinds Network Topology Mapper, 136 Marathon Tool, SQL injection testing, 345

masquerading attacks, 465 master boot record infections, 198 master key locks, physical security, 452 Matlego, 101 Matrix, The, 123 maximizing bandwidth, DoS/DDoS attacks, 287 Mays, George, 377 McAfee Rootkit Detective, 184 MD5 hashing algorithm, 496 Melissa virus, 202 memes, virus transmission, 199-200 memory tables, 546 Mendax, IDS evasion, 411 Merdinger, Shawn, 103 message digest authentication, web application hacking, 328 Metasploit, 316 methodologies attacker's methodologies backdoors, 51 covering tracks, 51 enumeration, 49 escalation of privileges, 51 footprinting, 48 gaining access, 50 maintaining access, 51 reconnaissance, 48 scanning, 49 ethical hacker's methodologies assessments, 52 covering tracks, 52 gaining access, 52 maintaining access, 52 NIST SP 800-15, 53 OCTAVE, 53 OSSTMM, 54 permissions, 52 reconnaissance, 52 reporting, 52

scanning, 52 security testing, 53-54 standards/practices, 53-54 organizational security assessments, 52 auditing, 53 implementation, 52 policy development, 52 training, 52 OSSTMM, 23 MIC (Message Integrity Check), 375 Microsoft /GS, web application security, 338 Microsoft Baseline Security Analyzer, web server security, 319 **Microsoft Computer Management** Console, malware detection, 229 Mimikatz, 167 Mirai botnet, 12 mirroring, 252 misconfigured firewalls, bypassing, 423 misconfiguring web servers, web server hacking, 313 mitigation botnets and, 538 DoS/DDoS attacks, 289 Mitnick, Kevin, 92 mobile devices 1G, 360-363 2G, 361 2.5G, 361 3G, 361-362 4G, 361-362 Cellebrite forensic tool, 363 cloning, 360 concerns application sandbox issues, 363 bump attacks, 363 BYOD policies, 364 data confidentiality, 364 data disposal, 364

data exfiltration, 362 data leakage, 364 device support, 364 geolocation/location-based services, 362 jailbreaking, 363, 366-367 malware, 362 mixing personal/private data, 364 spoofing cell towers, 363 eavesdropping, 360 geotagging/location data, 456 managing, 368 platforms Android, 364-366 BlackBerry, 367 iOS, 366-367 Windows Phone, 367 securing, 368 spread spectrum technologies, 361 subscription fraud, 360 triangulation/GPS tracking, 457-458 tumbling attacks, 360 Mognet, Wi-Fi network discovery, 382 money mules, botnets and, 536 monitoring status, Big Brother, 98 Moore's Law, 490 Morphine packers/crypters, 216 Morris Jr., Robert T, 202 MoSucker Trojan, 212 Movie Channel, The, 359 MP3Stego stenographic tool, 499 MTBF (Mean Time Between Failure), 445 MTTR (Mean Time To Repair), 445 multicast MAC addresses, 76 multipartite viruses, 199 MyDoom worm, 203

# Ν

N-Stalker, web application security, 339 NAT (Network Address Translation), 413 natural disasters, 9 natural threats to physical security, 444-445 Navajo language, history of cryptography, 487 NDA (Nondisclosure Agreements), 22, 469 Necurs rootkit, 183 Nessus IDS evasion, 411 web server security, 320 NetBIOS, LDAP enumeration, 155-157, 160 DumpSec, 158 Hyena GUI tool, 158 Ldp, 159 NetBIOS Enumerator, 159 SuperScan, 159 NetBus, 211 Netcat +.htr exploit, 315-316 banner grabbing, 134 firewalls, bypassing, 427 port redirection, 223-224 web server enumeration, 305 Netcraft, 91, 304 NetResident, dynamic malware analysis, 237 Netsparker, web server security, 320 Netstat, malware detection, 229 NetStumbler, 377, 382 network access layer (TCP/IP model) **ARP**, 76 MAC addresses, 75-76 network layer (Layer 3), OSI model, 56 Network Performance Monitor, SNMP enumeration. 161 network protocols, ethical hacker skill requirements, 21 Network Security Test Lab: A Step-by-Step Guide, The, 545

networks database management system, 340 evaluations (Level II assessments), security testing, 15 forensics, man-in-the-middle attacks, 276 gear testing (ethical hacking), 21 jamming attacks, 381 mapping attack surfaces, 135-137 subnets and, 112 P2P networks Pirate Bay, The, 223 Trojans and, 209 PAN, 369 ranges, determining, 112-114 VPN, 485 Wi-Fi networks cracking/compromising, 384 discovery, WLAN and, 381-382 WLAN, 370 802.11 standard, 372 ad hoc mode, 371 AP spoofing, 379 cantennas, 377 cracking/compromising Wi-Fi networks, 384 CSMA/CA, 372 CSMA/CD Ethernet, 372 defense in depth concept, 384-386 DoS attacks, 380-381 EAP, 388 eavesdropping, 378 evil-twin attacks, 379 frequencies, 372 GPS mapping, 383 bost routing, 380 IDS, 389 infrastructure mode, 371 launching wireless attacks, 383 misuse detection, 389

OSA, 378 rogue/unauthorized AP, 379 security, 373-375, 384-389 site surveys, 386-387 spread spectrum technology, 372 SSID, 371, 385 threats, 376-381 war chalking, 376 war driving, 377 war flying, 377 WEP, 373-375 Wi-Fi network discovery, 381-382 wireless traffic analysis, 383 WPA, 375 WPA2, 375 NIC (Network Interface Cards) promiscuous mode, 252-254, 378 wireless NIC, 378 NIDS (Network-based IDS), 400 NIDSbench, IDS evasion, 411 Nikto, web application security, 339 Nimda worm, 203, 312-313 NIST SP 800-15, ethical hacker's process, 53 NLog, mapping network attack surfaces, 136 Nmap active fingerprinting, 131-132 AP scanning, 123-126 NSE, 124, 306 port scanning, 123-126 Zenmap, 126 no-knowledge (black box) testing, 13-14 noise (power anomalies), 446 nonrepudiation, 485 nontechnical password attacks, 164 NSA, web server security, 319 NSE (Nmap Scripting Engine), 124, 306 Nslookup, 108, 112 NT ERD (Emergency Repair Disk), 173

NTFSDOS, 173 NTLM (NT LAN Manager), Windows authentication, 173-174 NTLM v2 (NT LAN Manager version 2), Windows authentication, 173-174 NTP (Network Time Protocol), enumeration, 162-163 null sessions, 156

# 0

**Obad**, 366 obfuscation attacks, 404 IDS and, 410 obfuscation layer, BurnEye wrappers, 214 object-oriented database management system, 340 obscurity, security by, 512 **OCTAVE** (Operationally Critical Threat, Asset and Vulnerability Evaluation), ethical hacker's process, 53 Oechslin, Philippe, 177 OFB (Output Feedback) mode (DES), 491 **OFDM (Orthogonal Frequency-Division** Multiplexing), 373 OllyDbg static malware analysis, 235 Omnipeek sniffing, 265 Wi-Fi network discovery, 382 online resources exploit database, 50 GHDB, 101 vulnerability research websites, 29 open AP scanning, 116-117 Hping, 128 idle scanning, 119 IPID scanning, 120 Nmap, 123-126 SuperScan, 127

TCP scanning, 118-119 THC-Amap, 127 UDP scanning, 122 war driving, 129 open port scanning, 116-117 Hping, 128 idle scanning, 119 IPID scanning, 120 Nmap, 123-126 port knocking, 128 SuperScan, 127 TCP scanning, 118-119 THC-Amap, 127 UDP scanning, 122 war driving, 129 **Open VMS passwords**, 177 **OpenPuff stenographic tool, 500 OpenSSL**, Heartbleed, 508 **Operation Payback**, 310 Ophcrack password-extraction tool, 177 organization websites footprinting information-gathering process, 91-93 scanning information-gathering process, 91-93 organizational security process assessments, 52 auditing, 53 implementation, 52 policy development, 52 training, 52 **OS** fingerprinting active fingerprinting ACK values, 131 bogus flag probe, 130 FIN probe, 130 fragmentation handling, 131 IPID sampling, 130 ISN sampling, 130 Nmap, 131-132

Queso, 131 TCP initial window, 130 TCP options, 131 type of service, 131 Winfingerprint, 132 Xprobe2, 132 default ports/services, 133 open services, 133-135 passive fingerprinting, 129 OSA (Open System Authentication), WLAN, 378 Osborn, Mark, 402 **OSI** (Open Systems Interconnection) model application layer (Layer 7), 55 data link layer (Layer 2), 56 network layer (Layer 3), 56 physical layer (Layer 1), 57 presentation layer (Layer 6), 55 session layer (Layer 5), 56 transport layer (Layer 4), 56 **OSSTMM (Open Source Security** Testing Methodology Manual), 23, 54 overlapping fragmentation attacks, 70 OWASP ZAP (Zed Application Proxy) web application hacking, 321 web server hacking, 317 web traffic interception, 335-337 owning the box, 172

#### Ρ

P2P (Peer-to-Peer)
DoS attacks, 282

networks

Pirate Bay, The, 223
Trojans and, 209

PaaS (Platform as a Service) cloud computing model, 529
packers, Trojans and, 214, 216

packets

filtering, 414-417

SYN packets, transport layer tunneling, 220 TCP ACK packets, transport layer tunneling, 221 palm scans (biometric access control), 462 PAN (Personal-Area Networks), 369 Pandora, DDoS attacks, 286 parameter/form tampering, web application hacking, 321-322 Parker Bowles, Camilla, 360 Paros Proxy, web traffic interception, 335 partial-knowledge (gray box) testing, 14 passing the hash, 167 passive fingerprinting, 129 passive sniffing, 252-253 password layer, BurnEye wrappers, 214 passwords authentication, 166, 462, 485 automated password guessing, 167 bad passwords list, 331 brute-force attacks, 176 change policies, 469 cognitive passwords, 469 cracking Brutus tool, 514 cookies, 333-334 CryptoTool, 514 Hashcat tool, 514 *Fohn the Ripper*, 514 Linux passwords, 180-181 preteen style, 332 SQLbf, 344 THC-Hydra tool, 514 web application hacking, 329-334 web server hacking, 314 Windows passwords, 175-177 dictionary attacks, 175 guessing, 165-167 hybrid password attacks, 175

keylogging (keystroke loggers), 168-169 Linux passwords, 177-181 nontechnical password attacks, 164 Open VMS passwords, 177 resetting with StickyKeys, 170 sniffing, 167-168 technical password attacks, 164 automated password guessing, 167 keylogging (keystroke loggers), 168-169 password guessing, 165-167 password sniffing, 167-168 web application hacking, 329-334 web server password cracking, 314 Windows passwords, cracking, 175-177 path (directory) traversal web application hacking, 328 web server hacking, 311-313 pattern-matching IDS (signatures), 403, 410 components of, 404 keywords, 405 rules, 405-406 signature analysis, 406 PC Activity Monitor, keylogging (keystroke loggers), 169 PC Magazine, 468 PCI-DSS (Payment Card Industry Data Security Standard), 34 Pearson Test Prep software, 546 peer-to-peer attacks, 282 penetration testing, 20, 440 external penetration testing, 21 internal penetration testing, 21 Level III assessments, security testing, 15 web application hacking, 331 web server enumeration, 306 people/employee searches, footprinting/ scanning information-gathering process, 94-97 permanent DoS attacks (phlashing attacks), 283-284

permissions, ethical hacker's process, 52 person-to-person social engineering, 464-465 personal safety controls (physical security), 461 PGMP (Pretty Good Malware Protection), 216 PGP (Pretty Good Privacy), 506-507 Phatbot, 212. See also Agobot phishing identifying, 467 SMiShing, 466 spear phishing, 466-467 whaling, 466 phlashing attacks (permanent DoS attacks), 283-284 phones cell phones (smartphones) 1G, 360-363 2G, 361 2.5G, 361 3G, 361-362 4G, 361-362 Android platform, 364-366 application sandbox issues, 363 BlackBerry platform, 367 bump attacks, 363 BYOD policies, 364 Cellebrite forensic tool, 363 cloning, 360 data confidentiality, 364 data disposal, 364 data exfiltration, 362 data leakage, 364 device support, 364 eavesdropping, 360 geolocation/location-based services, 362 iOS platform, 366-367 jailbreaking, 363, 366-367 malware, 362 managing, 368

mixing personal/private data, 364 securing, 368 spoofing cell towers, 363 spread spectrum technologies, 361 subscription fraud, 360 tumbling attacks, 360 Windows Phone platform, 367 cordless phones, 359 PhoneSnoop, 368 Phrak magazine, 222 phreakers, defined, 18 physical access controls (physical security) authentication, 462-463 Trojans and, 209 physical layer (Layer 1), OSI model, 57 physical security area controls, 456, 459 Defense in Depth, 463 documentation backups, 448-449 shredders, 448 employee training, 447 equipment controls delay alarms, 451 fax machines, 454-455 locks, 449-454 visibility shields, 451 facility controls bollards, 460 dogs, 460 fences, 458-459 guards, 459 lighting, 459 mantraps, 460 turnstiles, 460 firewalls, bypassing, 423 IoT and, 447 location data/geotagging, 456 penetration testing, 440

personal safety controls, 461 physical access controls, authentication biometric access control, 462-463 magnetic strip cards, 462 passwords, 462 PIN, 462 smart cards, 462 tokens, 462 policies, 447 SCADA, 446 shoulder surfing, 451 smartphone triangulation/GPS tracking, 457-458 testing, 22 threats dumpster diving, 448 man-made threats, 445 natural threats, 444-445 power anomalies, 446 picking locks, 452-454 picks (lock), 452 piggybacking and mantraps, 460 PIN (Personal Identification Numbers), authentication (physical security), 462 PIN-cracking, Bluetooth, 369 ping command, 114 active machines, identifying, 115 Hping, 128 ICMP and, 218 Linux ping capture, 219 sweeps, 116 Ping of Death, 283 Pipkin, Donald L., 332 Pirate Bay, The, 223 **PKI (Public Key Infrastructure)** CA, 503 certificate servers, 504 CRL, 503 RA, 504 trust models, 504

hierarchical trust model, 505 signed certificates, 506 single-authority trust model, 505 web of trust model, 506 X.509 standard, 504 plain text chosen plain-text attacks, 510 encryption, 486 known plain-text attacks, 510 planning tests business reasons for testing, 24-25 establishing goals, 26-27 ethical hacking reports, 28-29 getting approval, 27 phases of testing, 25 researching vulnerabilities, 29 scope of assessment, 24 poison apple attacks, 207 Poison Ivy, 211 poisoning attacks ARP poisoning, 255-257 DNS cache poisoning, 261 policies development, organizational security process, 52 firewalls, bypassing, 423 physical security, 447 security policies, 16 polymorphic viruses, 199 **POODLE (Padding Oracle On Downgraded Legacy Encryption**) man-in-the-middle attacks, 316 Poodlebleed, 511 pop-up windows, social engineering and, 465 ports common ports/protocols table, 60-61, 116 DHCP redirect attacks, 259 fingerprinting, 133 idle scanning, 119-121

IPID open port, 120 port closed, 121 knocking, 128 principle of least privilege, 61 redirecting, 223-225 scanning, 49, 116-117, 303 firewalls, 417-418 Hping, 128 idle scanning, 119 IPID scanning, 120 legality of, 122 Nmap, 123-126 port knocking, 128 SuperScan, 127 TCP scanning, 118-119 THC-Amap, 127 UDP scanning, 122 war driving, 129 spanning, 252 Trojan ports, 206-208 post-connection SYN, IDS and, 410 power anomalies and physical security, 446 **PPTP** (Point-to-Point Tunneling Protocol), 509 practices/standards, ethical hacker's process NIST SP 800-15, 53 OCTAVE, 53 OSSTMM, 54 pre-connection SYN, IDS and, 410 PremiumSMS, 366 preparing for exams hands-on activities, 545 suggested study plans, 545-546 prependers, viruses, 200 presentation layer (Layer 6), OSI model, 55 Prestel, 31 principle of least privilege, 61

printers (laser) and steganography, 501 privacy PGP, 506-507 policies, 470 private clouds, 528 privileges escalating, 51 DLL injection, 169 horizontal escalation, 172 vertical escalation, 172 principle of least privilege, 61 Process Explorer, dynamic malware analysis, 237 Process Monitor, malware detection, 229 Process Viewer, malware detection, 229 processes attacker's process backdoors, 51 covering tracks, 51 enumeration, 49 escalation of privileges, 51 footprinting, 48 gaining access, 50 maintaining access, 51 reconnaissance, 48 scanning, 49 ethical hacker's process assessments, 52 covering tracks, 52 gaining access, 52 maintaining access, 52 NIST SP 800-15, 53 OCTAVE, 53 OSSTMM, 54 permissions, 52 reconnaissance, 52 reporting, 52 scanning, 52 security testing, 53-54 standards/practices, 53-54

organizational security assessments, 52 auditing, 53 implementation, 52 policy development, 52 training, 52 OSSTMM. 23 program-level attacks, 282-283 programmable cipher locks, physical security, 451 programming, ethical hacker skill requirements, 20 project management, ethical hacker skill requirements, 21 promiscuous mode, 252-254, 267, 378 protocol analyzers, man-in the-middle attacks, 276 protocol-decoding IDS, 403 provider viability, cloud computing concerns, 531 proxies, 206 proxy ARP (Address Resolution Protocol), 76 proxy servers, bypassing firewalls, 423 Ps command, malware detection, 229 public clouds, 528 public key encryption. See asymmetric encryption Purple Machine, history of cryptography, 487 PWdump password-extraction tool, 175 PwnageTool, 367 pwned accounts, 165

# Q - R

Disks), 8

queries (DNS), 105 Queso, active fingerprinting, 131

RA (Registration Authority), PKI framework, 504RAID (Redundant Array of Inexpensive RainbowCrack password-extraction tool, 177 ranges (network), determining, 112-114 ransomware, 203 RAT (Remote-Access Trojans), 206 BlackHole RAT, 211 Gh0st RAT, 212 Jumper RAT, 212 Let Me Rule RAT, 212 NetBus, 211 Poison Ivy, 211 Shady Rat, 211 **RATS (Rough Auditing Tool for** Security), web application security, 338 RC2 (Rivest Cipher 2), symmetric encryption, 492 RC4 (Rivest Cipher 4), symmetric encryption, 488, 492 RC5 (Rivest Cipher 5), symmetric encryption, 488, 492 **RC6** (Rivest Cipher 6), symmetric encryption, 488, 492 reciprocation (social engineering), 464 reconnaissance, 18 attacker's process, 48 ethical hacker's process, 52 redirect attacks (DHCP), 259 redirecting ports, 223-225 Redsn0w, 367 registrars, queries and footprinting/scanning information-gathering process, 104-107 registries Registry, scanning for changes, 228 **RIR**, 104 Regshot, malware detection, 229 regulatory requirements, cloud computing, 530 relational database management system, 340

RemoteSpy, keylogging (keystroke loggers), 169 replay attacks, 510 reports, ethical hacking reports, 28-29, 52 researching vulnerabilities (test plans), 29 resetting passwords, StickyKeys, 170 resource exhaustion attacks, SYN flood attacks and botnets, 538 resources (web), vulnerability research websites, 29 Restorator, 216 Retina CS, web server security, 319-320 retina patterns (biometric access control), 463 reverse social engineering, 468 reverse WWW tunneling shell, application layer tunneling, 222 review/study plans, 545-546 RID (Relative Identifiers), 154, 158 Rijmen, Vincent, 492 Rijndael, symmetric encryption, 488, 492 **RIR** (Regional Internet Registries), 104 risk assessing, 12-13 defined, 8 managing, backups, 11 RMF, 8 Rivest, Ron RC (Rivest Cipher), 492 RSA encryption, 493 RMF (Risk Management Framework), 8 rogue AP (Access Points), WLAN, 379 rooting Android devices, 366 rootkits application rootkits, 182-183 Avatar, 182 Azazel, 183 Chkrootkit, 184 covering tracks, 182-184 defined, 51

kernel rootkits, 182-183 McAfee Rootkit Detective, 184 Necurs, 183 RootkitBuster, 184 RootKitRevealer, 184 Zeroaccess, 183 **ROT3** (Caesar's cipher) and the history of cryptography, 485 rounds (DES), 490 routers/routing ethical hacker skill requirements, 20 host routing, WLAN, 380 source routing, 72 **RPC** (Remote Procedure Call) services, 162 rpcclient command, Linux enumeration, 162 rpinfo command, Linux enumeration, 162 RSA encryption, 493 RSA NetWitness, sniffing, 265 **RTM worm**, 202 rubber hose attacks, 510 Rusers, 162 Rwho, 162 Ryan, Thomas, 97

### S

S-Tools stenographic tool, 500-501
S/MIME (Secure/Multipurpose Internet Mail Extensions), 507
SaaS (Software as a Service) cloud computing model, 529
SAFER (Secure and Fast Encryption Routine), symmetric encryption, 488
Sage, Robin, 97
sags (power anomalies), 446
Sality security software disabler, 206
SAM (Security Account Manager) database, 155 stealing, 172 sandboxes application sandbox issues and mobile devices, 363 defined, 235, 363 Sasser worm, 203 satellite TV, 358-359 Saudi Arabian Oil Co. (Aramco), permanent DoS attacks, 283 SCADA (Supervisory Control and Data Acquisition), 101 buffer overflows, 327 physical security, 446 scanning, 18 active machines, identifying, 115 AP scanning, 116-117 Hping, 128 idle scanning, 119 IPID scanning, 120 Nmap, 123-126 SuperScan, 127 TCP scanning, 118-119 THC-Amap, 127 UDP scanning, 122 war driving, 129 attacker's process, 49 ethical hacker's process, 52 facial scans (biometric access control), 462 fingerprinting (OS) active fingerprinting, 130-132 default ports/services, 133 open services, 133-135 passive fingerprinting, 129 heuristic scanning antivirus programs, 232 information-gathering process, 90 DNS enumeration, 107-111 documentation, 91 EDGAR database, 97 employee/people searches, 94-97 Google hacking, 98-103 job boards, 93-94 organization websites, 91-93

registrar queries, 104-107 Usenet, 103-104 Jotti's malware scanning service, 232 mapping attack surfaces automated mapping, 136-137 manual mapping, 135 network ranges, determining, 112-114 online virus/malware scanning sites, 233 palm scans (biometric access control), 462 port scanning, 116-117, 303 firewalls, 417-418 Hping, 128 idle scanning, 119 IPID scanning, 120 Nmap, 123-126 port knocking, 128 SuperScan, 127 TCP scanning, 118-119 THC-Amap, 127 UDP scanning, 122 war driving, 129 Registry for changes, 228 signature-scanning antivirus programs, 231 UDP, 122 vulnerabilities, 303 Acunetix Web Vulnerability Scanner, 320 disadvantages, 50 IBM Internet Scanner, 320 Retina C S, 320 web server security, 319-320 web application scanners, 338 web servers, 304 scarcity (social engineering), 464 Schiffman, Michael, 113 Schneider, Sondra, 514 Science and Practice of Persuasion, The, 464 scope of assessment (test plans), 24 screened host firewalls, 417

script kiddies defined, 18 virus toolkits, 204 scripting, XSS and cloud computing, 532 scrubbing locks, 452 Scytale and the history of cryptography, 485 Sealand, 136 search routines (viruses), 200 searches employee/people searches, footprinting/ scanning information-gathering process, 94-97 Google search terms, 99 secondary connections, bypassing firewalls, 423 security breaches, cloud computing, 531 goals of, 7-8 obscurity, security by, 512 physical security testing, 22 policies, 16 software, disabling, 206 testing ethical hacker's process, 53-54 full-knowledge (white box) testing, 14 goal of, 13 high-level assessments/audits (Level I assessments), 15 network evaluation (Level II assessments), 15 NIST SP 800-15, 53 no-knowledge (black box) testing, 13-14 OCTAVE, 53 OSSTMM, 54 partial-knowledge (gray box) testing, 14 penetration tests (Level III assessments), 15 TOE, 13 types of tests, 15 usability versus, 6

servers certificate servers, PKI framework, 504 dedicated servers, cloud computing, 531 DNS servers, 310-311 IRC servers, botnets, 534 shared servers, cloud computing, 531 SQL servers, 340-341 servers (web) authentication, password cracking, 314 hacking, 298 automated exploit tools, 316-317 banner grabbing, 303-309 DDoS attacks, 310 directory (path) traversal, 311-313 DNS amplification attacks, 310-311 DNS server hijacking, 310-311 DoS attacks, 310 encryption, 316 enumeration, 303-309 HTTP response splitting, 314 IIS vulnerabilities, 315-316 man-in-the-middle attacks, 313 password cracking, 314 port scanning, 303 securing servers, 318 vulnerability identification, 309 vulnerability scanning, 303 web server misconfiguration, 313 web server scanning, 304 website defacement, 313 HTML, 302 HTTP, 302 misconfiguring, web server hacking, 313 password cracking, web server hacking, 314 scanning, 304 securing, 318 vulnerabilities, identifying, 309 services fingerprinting, 131-135

location-based services/geolocation, mobile devices, 362 syslog services, bypassing firewalls, 424 session layer (Layer 5), OSI model, 56 Session Thief, session hijacking, 276 sessions fixation attacks, 274, 327 hijacking, 56, 248 application layer (TCP) hijacking, 271-274, 277 cloud computing, 532 encryption, 277 HTTP GET requests, 276 preventing, 277 tools, 274-277 transport layer (TCP) hijacking, 267-270 replay attacks, application layer (TCP) hijacking, 274 riding, cloud computing, 532 splicing, IDS and, 408-409 SHA-1 (Secret Hash Algorithm-1), 496 Shady Rat, 211 Shamir, Adi, 493 Shamoon permanent DoS attacks, 284 shared servers, cloud computing, 531 shellcode attacks, IDS and, 409 shields (visibility), physical security, 451 shims (locks), 453 Shodan, 101-102, 447 shoulder surfing, 164, 451 showmount command, Linux enumeration, 162 Showtime, 359 shredders and documentation security, 448 shrinkwrap software, 10 SID (Security Identifiers), 154, 158 side-channel attacks, 510, 532 signatures digital signatures, 496

pattern-matching IDS, Snort and, 403-406, 410 signature-scanning antivirus programs, 231 signed certificates, PKI, 506 Silentbanker botnets, 535 simple SOL injection attacks, 342 single-authority trust model (PKI), 505 site surveys, WLAN and, 386-387 SKA (Shared Key Authentication), 378 SLA (Service Level Agreements), 8, 531 Slammer worm, 203 SLE (Single-Loss Expectancy), risk assessment, 12-13 SMAC (Social, Mobile, Analytics, Cloud), MAC spoofing, 260 smart cards, authentication (physical security), 462 smartphones 1G, 360-363 2G, 361 2.5G, 361 3G, 361-362 4G, 361-362 Cellebrite forensic tool, 363 cloning, 360 concerns application sandbox issues, 363 bump attacks, 363 BYOD policies, 364 data confidentiality, 364 data disposal, 364 data exfiltration, 362 data leakage, 364 device support, 364 geolocation/location-based services, 362 *jailbreaking*, 363, 366-367 malware, 362 mixing personal/private data, 364 spoofing cell towers, 363

eavesdropping, 360 geotagging/location data, 456 managing, 368 platforms Android, 364-366 BlackBerry, 367 iOS. 366-367 Windows Phone, 367 securing, 368 spread spectrum technologies, 361 subscription fraud, 360 triangulation/GPS tracking, 457-458 tumbling attacks, 360 SmartWhois, 105 SMB (Server Message Blocks), LDAP enumeration, 155-156 SMiShing, 367, 466 Smith, David, 202 SMTP (Simple Mail Transfer Protocol), 60-62, 163 Smurf attacks, 282 Sn0wbreeze, 367 sniffers, 51, 57, 248 active sniffing, 252-253 ARP, 254 ARP, DAI, 266 ARP poisoning, 255-257 ARP spoofing, 255-257 DHCP redirect attacks, 259 DHCP snooping, 259-260, 266 DNS cache poisoning, 261 DNS spoofing, 261 MAC flooding, 258-259 MAC spoofing, 260 application layer (TCP) hijacking, session sniffing, 271 countermeasures, 266-267 defined, 252 encryption and, 263 NIC, promiscuous mode, 252-254

passive sniffing, 252-253 passwords, 167-168 spanning ports, 252 tools for sniffing Dsniff, 265 OmniPeek, 265 RSA NetWitness, 265 TCPdump, 265 WinDump, 265 Wireshark, 262-265 web traffic interception, 335 **SNMP** (Simple Network Management **Protocol**) defined, 63 enumeration Network Performance Monitor, 161 snmpwalk, 160 SNScan, 161 snmpwalk, SNMP enumeration, 160 snooping (DHCP), 259-260, 266 Snort, 410 components of, 404 keywords, 405 rules, 405-406 signature analysis, 406 Snow stenographic tool, 499 SNScan, SNMP enumeration, 161 SOAP injection, web application hacking, 327 SoapUI, web server security, 319 social engineering, 22, 49, 164, 440 cloud computing, 532 computer-based social engineering, 465 phishing, 466-467 SMiShing, 466 spear phishing, 466-467 whaling, 466 defined, 463 firewalls, bypassing, 423 person-to-person social engineering, 464-465

policies/procedures AUP, 469 commercial data classification, 471 employee ID badges, 469 government data classification, 470-471 help desk procedures, 469 hiring/termination policies, 469 NDA, 469 password change policies, 469 privacy policies, 470 user awareness, 471-472 reverse social engineering, 468 social networking and, 465-467 social validation, 464 Trojans and, 213 types of, 464 social networking dangers of, 97 social engineering and, 465-467 social validation (social engineering), 464 software crackers/hackers, defined, 19 keyloggers, 226 shrinkwrap software, 10 SolarWinds Network Topology Mapper, 136 Sony Pictures, permanent DoS attacks, 283 source routing, 72 source-disclosure attacks, 315 SOX (Sarbanes-Oxley) Act, 33 Spam Mimic, 500 spanning ports, 252 sparse infections, 199 spear phishing, 466-467 spikes (power anomalies), 446 splicing sessions, IDS and, 408-409 spoofing, 277 AP, WLAN, 379 ARP spoofing, 255-257

cell phone towers, 363 countermeasures Arpwatch, 266 DAI, 266 DNSSEC, 266 promiscuous mode, 267 DNS spoofing, 261, 266 MAC spoofing, 260 spread spectrum technology DSSS, 373 FHSS, 373 mobile devices, 361 OFDM, 373 WLAN, 372 Spy PC Keylogger, 226 spyware, 198, 227 SQL (Structured Query Language) injection attacks. 339-344 cloud computing, 532 hacking tools, 344-345 web application backing, 322 server identification, database hacking, 340-341 **SOL Power Injector**, 345 SQL2.exe, 345 **SQLbf**, 344 SOLDict, 344 SQLExec, 344 SSH (Secure Shell), LAN Turtles, 507 SSID (Service Set ID), WLAN and, 371, 385 SSL (Secure Sockets Layer), OpenSSL and Heartbleed, 508 SSLstrip, session hijacking, 276 SSLv3 (Secure Sockets Layer version 3), breaking via Poodlebleed, 511 stack security OSI model application layer (Layer 7), 55 data link layer (Layer 2), 56

network layer (Layer 3), 56 physical layer (Layer 1), 57 presentation layer (Layer 6), 55 session layer (Layer 5), 56 transport layer (Layer 4), 56 TCP/IP model. 57 application layer, 59-63 encapsulation, 58 Internet layer, 66-74 network access layer, 75-76 transport layer, 63-66 StackGuard, web application security, 338 standards/practices, ethical hacker's process NIST SP 800-15, 53 OCTAVE, 53 OSSTMM, 54 Star Wars, 17 stateful inspection firewalls, 416-417 static malware analysis, 234-236 status monitoring, Big Brother, 98 stealing SAM (Security Account Manager), 172 steganography carriers, 498 defined. 497 digital watermarks, 502 laser printers, 501 operation of, 498-499 tools ImageHide stenographic tool, 500 MP3Stego stenographic tool, 499 OpenPuff stenographic tool, 500 S-Tools stenographic tool, 500-501 Snow stenographic tool, 499 Spam Mimic, 500 steganalysis, 502 Steganography Studio, 500 Steghide stenographic tool, 499

Steghide stenographic tool, 499 StickyKeys, 170 stolen equipment attacks, 22 storage channel attacks, 217 Storm worm, 203 stream ciphers (DES), 490 strip-cut shredders, documentation security, 448 study plans (suggested), 545-546 subnets, mapping networks, 112 subscription fraud, cell phones, 360 substitution ciphers (encryption), 486 suggested study plans, 545-546 suicide hackers, defined, 17 Super Bluetooth Hack, 369 SuperScan AP scanning, 127 LDAP enumeration, 159 port scanning, 127 surges (power anomalies), 446 surveillance, spyware and, 227 symmetric encryption, 484-486 3DES, 488, 491 AES, 490-492 Blowfish, 488 DES, 488-489 block ciphers, 490 CBC mode, 490 CFB mode, 491 ECB mode, 490 OFB mode, 491 rounds, 490 stream ciphers, 490 Double DES, 491 key distribution, 489 RC2, 492 RC4, 488, 492 RC5, 488, 492 RC6, 488, 492 Rijndael, 488, 492 **SAFER**, 488

SYN flood attacks, 64, 281, 538 packets, transport layer tunneling, 220 post-connection SYN, IDS and, 410 pre-connection SYN, IDS and, 410 synchronize sequence number flags, 117 **SYSKEY**, 173 syslog services, bypassing firewalls, 424 system files, verifying, 228 system hacking crackers/hackers, defined, 19 cracking Linux passwords, 180-181 Windows passwords, 175-177 defined, 148, 164 exploiting vulnerabilities, 169 buffer overflow, 171 buffer overflows, 170 privilege escalation, 172 StickyKeys, 170 goal of, 164 Linux authentication, 177-180 passwords, 177-181 nontechnical password attacks, 164 owning the box, 172 privilege escalation, 169 stealing SAM, 172 technical password attacks, 164 automated password guessing, 167 keylogging (keystroke loggers), 168-169 password guessing, 165-167 password sniffing, 167-168 Windows authentication, 173-174

## Т

tables (memory), 546 Tamper IE, session hijacking, 276 TAN grabbers, botnets, 535 Task Manager, malware detection, 229

SMTP, 62 Taylor, Allen, 455 **TCSEC** (Trusted Computer System Evaluation Criteria), covert communication and, 217 **TCP** (Transmission Control Protocol), 63-65 application layer session hijacking client-side attacks, 272-274 man-in-the-browser attacks, 272 man-in-the-middle attacks, 272, 277 predicting session token ID, 271 session fixation attacks, 274 session replay attacks, 274 session sniffing, 271 flag types, 117-118 headers, 117-118 initial window (active fingerprinting), 130 scanning ACK scans, 119 FIN scans, 118 **TCPdump** full connect scans, 118 NULL scans, 119 SYN scans, 118 **TCPView** XMAS scans, 119 TCP options (active fingerprinting), 131 transport layer session hijacking, 267 controlling sessions, 270 identifying/finding active sessions, 268 predicting sequence numbers, 269-270 passwords taking one party offline, 270 window size, botnets and, 538 TCP ACK packets, transport layer tunneling, 221 Telnet, 61 **TCP/IP** (Transmission Control Protocol/Internet Protocol) model, 57 application layer, 59 common ports/protocols table, 60-61 testing DHCP, 61 DNS, 62 FTP, 61 communication system testing, 22 HTTP, 63

SNMP. 63 Telnet, 61 TFTP, 63 encapsulation, 58 Internet layer, 66 ICMP, 70-72 IP fragmentation, 68-70 IPv4 addressing, 67-68 IPv4 headers, 67 IPv6 headers, 67 source routing, 72 traceroute, 72-74 network access layer ARP, 76 MAC addresses, 75-76 transport layer TCP, 63-65 UDP, 66 dynamic malware analysis, 237 sniffing, 265 dynamic malware analysis, 237 malware detection, 229 teardrop attacks, 70, 283 technical password attacks, 164 keylogging (keystroke loggers), 168-169 guessing, 165-167 sniffing, 167-168 Teflon Oil Patch, 216 banner grabbing, 133 web server scanning, 305 tension wrenches, picking locks, 452 application testing, 22 authentication system testing, 22

database testing, 22 DoS testing, 21 network gear testing, 21 penetration testing, 20-21 physical security testing, 22 planning tests business reasons for testing, 24-25 establishing goals, 26-27 ethical hacking reports, 28-29 getting approval, 27 phases of testing, 25 researching vulnerabilities, 29 scope of assessment, 24 security testing ethical hacker's process, 53 full-knowledge (white box) testing, 14 goal of, 13 high-level assessments/audits (Level I assessments), 15 network evaluation (Level II assessments), 15 NIST SP 800-15, 53 no-knowledge (black box) testing, 13-14 OCTAVE, 53 OSSTMM, 54 partial-knowledge (gray box) testing, 14 penetration tests (Level III assessments), 15 TOE, 13 types of tests, 15 wireless network testing, 22 text chosen cipher-text attacks, 510 chosen plain-text attacks, 510 cipher-text only attacks, 510 encryption, 486 known plain-text attacks, 510 TFN (Tribal Flood Network), DDoS attacks, 285

TFTP (Trivial File Transfer Protocol), 63, 425 THC-Amap, 127 THC-Hydra encryption-cracking tool, 330, 514 THC-Wardrive, Wi-Fi network discovery, 382 theft and physical security, 445 third-party authorization attacks, 465 ThreatExpert static malware analysis, 235 threats, defined, 9-10 Three Musketeers hack, 358 throttling, DoS/DDoS attacks, 287 tidal waves (tsunamis) and physical security, 444 timing attacks, 217 Tini, 211 **TKIP** (Temporal Key Integrity Protocol), 375 TOE (Target Of Evaluation), defined, 13 token authentication (physical security), 462 token ID, application layer (TCP) hijacking, 271 tracebacks, botnets and, 538 traceroute, 72-74 firewalls, port scanning, 417 network ranges, determining, 113 Sealand, 136 tracking DDoS attack sources, 289 tracks, covering, 18 attacker's process, 51 ethical hacker's process, 52 file hiding, 184-185 logs clearing log files, 181 disabling, 181 rootkits, 182-184 traffic analysis (wireless), WLAN and, 383

training employees for physical security, 447 organizational security process, 52 Tramp.A, 366 transient (power anomalies), 446 transmission methods of viruses, 198-199 transport layer firewalls, bypassing, 422 tunneling, covert communication and, 220-221 transport layer (Layer 4), OSI model, 56 transport layer (TCP) session hijacking, 267 controlling sessions, 270 identifying/finding active sessions, 268 predicting sequence numbers, 269-270 taking one party offline, 270 transport layer (TCP/IP model) TCP, 63-65 UDP, 66 trapdoor functions (asymmetric encryption), 493 Trend Micro RootkitBuster, 184 triangulation/GPS tracking (smartphones), 457-458 trigger routines (viruses), 200 Triludan the War, 31 Trinoo, DDoS attacks, 286 **Tripwire**, 228, 237 Trojan Man wrappers, 216 Trojans, 194 Amitis, 212 Apple products and, 213 backdoors, 207 Banking Trojans, 535 Beast, 212 browser bugs, 209 communication methods, 206-208 crypters, 215-216 data hiding, 206

delivery mechanisms, 208-210 distributing, 213-216 DNSChanger, 213 DoS attacks, 206 E-banking, 206 effects of, 210 email attachments, 209 freeware, 209 FTP, 206 Gh0st RAT Trojan, 467 goals of, 208 Hell Raiser, 213 IM, 209 infection mechanisms, 208-210 IRC, 209 legal issues, 210 MoSucker, 212 P2P networks, 209 packers, 214-216 Phatbot, 212 physical access as delivery method, 209 poison apple attacks, 207 ports, 206-208 proxies, 206 RAT, 206 BlackHole RAT, 211 Gh0st RAT, 212 *Fumper*, 212 Let Me Rule RAT, 212 NetBus, 211 Poison Ivy, 211 Shady Rat, 211 security software disablers, 206 social engineering and, 213 Tini, 211 tools, 210-213 types of, 205-206 Visual Basic Trojans, 212 watering holes, 209 wrappers, 213-216 Zombzm.B, 212

tropical storms (hurricanes) and physical security, 444 Trout, 114 true/false matrix, IDS, 401 trust models (PKI), 504 hierarchical trust model, 505 signed certificates, 506 single-authority trust model, 505 web of trust model, 506 TShark, 265 tsunamis (tidal waves) and physical security, 444 TTL (Time To Live), 109-111, 114-115, 129, 538 Tumbler, memes, 200 tumbler locks, physical security, 450 tumbling attacks, 360 tunneling application layer tunneling, covert communication, 221-222 firewalls, bypassing, 423 HTTP tunneling, 223 Internet laver tunneling, covert communication, 218-220 **PPTP**, 509 transport layer tunneling, covert communication, 220-221 turnstiles (physical security, facility controls), 460 TV (satellite), 358-359 Twitter, memes, 200 type of service fingerprinting, 131

## U

U.S. federal laws, 30 18 USC 1028, 361 18 USC 1029, 361 CIPA, 34 Computer Fraud and Abuse Act of 1984, 32

Cyber Security Enhancement Act of 2002, 32 Economic Espionage Act of 1996, 33 Electronic Communication Privacy Act, 32 Federal Sentencing Guidelines of 1991, 33 FISMA, 32 GLBA, 33 HIPAA, 33 SOX Act, 33 U.S. Code Title 18, 31 USA PATRIOT Act of 2001, 32 UDP (User Datagram Protocol), 56, 66 echo packets, Fraggle bandwidth attacks, 281 firewalls, bypassing, 422 scanning, 122 transport layer tunneling, 221 UDP tunneling, 221 **UEFI (Unified Extensible Firmware** Interface), Windows Phone boot process, 367 Ufasoft Snif, ARP spoofing, 257 UID (User ID), 154 unauthorized AP (Access Points), WLAN, 379 unicast MAC addresses, 76 Unicode directory (path) traversal, 312 encoding, web application hacking, 328 Unicode Web Traversal exploit, 203 union SQL injection attacks, 342 United Kingdom, hacking and British law, 31 United States 2012 presidential election campaign, memes and, 200 UNIX enumeration, 161-162 unroutable addresses, NAT, 413 unvalidated input, web application hacking, 321

updates, Windows Server Update Services and web server security, 318 UPX static malware analysis, 235 URL (Uniform Resource Locators), web application hacking encoding, 328 obfuscation, 334-335 USA PATRIOT Act of 2001, 32 usability versus security, 6 Usenet, footprinting/scanning information-gathering process, 103-104 user awareness and social engineering policies/procedures, 471-472 user name authentication, 485 Uuencode, weak encryption, 513

#### V

validating unvalidated input, web application hacking, 321 vandalism and physical security, 445 Veriato Investigator, 169, 226 verifying system files, 228 vertical privilege escalation, 172 Videocipher II satellite encryption, 358 Virdem, history of viruses, 201 viruses, 9, 194, 197 antidetection routines, 200 antivirus programs, 230 activity blockers, 232 EICAR and, 232 *heuristic scanning programs*, 232 integrity checking, 232 *fotti's malware scanning service, 232* online virus/malware scanning sites, 233 signature-scanning programs, 231 appenders, 200 Brain, 201 clusters, 198 components of, 200 fast infections, 199 file infections, 198

Flame, 199 history of, 201 hoaxes, 199 infection routines, 200 macro infections, 198 master boot record infections, 198 Melissa, 202 memes, 199-200 multipartite viruses, 199 payloads, 200 polymorphic viruses, 199 prependers, 200 prevention plans, 230-231 ransomware, 203 search routines, 200 sparse infections, 199 tools. 204-205 transmission methods, 198-199 trigger routines, 200 types of, 198-200 well-known viruses, 202-203 VirusTotal static malware analysis, 236 visibility shields, physical security, 451 Visual Basic Trojans, 212 VisualRoute, 114 voice recognition (biometric access control), 463 Void11, WLAN and, 383 VPN (Virtual Private Networks), 485 vulnerabilities defined, 10 exploiting, 169 buffer overflow, 170-171 StickyKeys, 170 IIS vulnerabilities, web server hacking, 315-316 researching (test plans), 29 scanning, 303 Acunetix Web Vulnerability Scanner, 320 disadvantages, 50

IBM Internet Scanner, 320 Retina C S, 320 web server security, 319-320 web server vulnerabilities, identifying, 309

#### W

WAF (Web Application Firewalls), 335 walls (physical security, area controls), 456 war chalking, WLAN, 376 war driving, 129, 377 war flying, WLAN, 377 warded locks, physical security, 450 watering hole attacks, 172, 209 watermarks (digital), 502 WaveStumbler, Wi-Fi network discovery, 382 Wayback Machine, 92 weak authentication, 485 weak encryption Base64, 512 Uuencode, 513 XOR, 512 weather (natural disasters), 9 web applications hacking, 298, 320 authentication attacks, 328-329 brute-force attacks, 329 buffer overflows, 326-327 CSRF, 323-324 dictionary attacks, 329 Direct OS commands, 327 DoS attacks, 327 Hex encoding, 328 hidden field attacks, 325-326 bybrid attacks, 329 injection flaws, 322 parameter/form tampering, 321-322 password cracking, 329-334 path traversal, 328

session fixation, 327 SOAP injection, 327 Unicode encoding, 328 unvalidated input, 321 URL encoding, 328 URL obfuscation, 334-335 web traffic interception, 335-337 XSS, 323 scanning tools, 338 securing, 337-339 WAF, 335 web browsers application layer (TCP) hijacking, 272 browser bugs, Trojans and, 209 man-in-the-browser attacks, 272 web of trust model (PKI), 506 web pages (archived), viewing, 92 web resources exploit database, 50 GHDB, 101 vulnerability research websites, 29 web servers authentication, password cracking, 314 hacking, 298 automated exploit tools, 316-317 banner grabbing, 303-309 DDoS attacks, 310 directory (path) traversal, 311-313 DNS amplification attacks, 310-311 DNS server hijacking, 310-311 DoS attacks, 310 encryption, 316 enumeration, 303-309 HTTP response splitting, 314 IIS vulnerabilities, 315-316 man-in-the-middle attacks, 313 password cracking, 314 port scanning, 303 securing servers, 318 vulnerability identification, 309

vulnerability scanning, 303 web server misconfiguration, 313 web server scanning, 304 website defacement, 313 HTML, 302 HTTP, 302 misconfiguring, web server hacking, 313 password cracking, web server hacking, 314 scanning, 304 securing, 318 vulnerabilities, identifying, 309 web traffic interception, web application hacking, 335-337 WebCracker password-cracking tool, web application hacking, 330 WebDAV (Web Distributed Authoring and Versioning), 315, 319 WebInspect, web application security, 339 websites capture-the-flag sites, 545 defacing, web server hacking, 313 online virus/malware scanning sites, 233 organization websites footprinting information-gathering process. 91-93 scanning information-gathering process, 91-93 social engineering and, 465 vulnerability research websites, 29 WEP (Wired Equivalent Privacy) protocol cracking, 384 WLAN security, 373-375 Wget, web server hacking, 309 whaling, 466 Whisker, web application security, 338 white box (full-knowledge) testing, 14 white hat hackers, defined, 17 Whois, 105, 107

Wi-Fi

networks cracking/compromising, 384 discovery tools, WLAN and, 381-382 WIFI pineapples, 379 WikiLeaks, 310 Wikto, web server hacking, 307 WinARPAttacker, ARP spoofing, 257 WinDNSSpoof, DNS spoofing, 261 Windows architecture, 153 authentication, 168, 173-174 enumeration, 152-155 ethical hacker skill requirements, 20 LSASS, 167 passwords, cracking, 175-177 security AD, 155 GID, 154 LSASS, 155 RID, 154, 158 SAM database, 155 SID, 154, 158 UID, 154 Windows Phone mobile device platform, 367 Windows Registry, scanning for changes, 228 Windows Server Update Services, web server security, 318 Windows XP, 156 Windtalkers, 487 WinDump, sniffing, 265 Winfingerprint, active fingerprinting, 132 wireless network testing (ethical hacking), 22 wireless NIC (Network Interface Cards), promiscuous mode, 378 wireless technologies Bluetooth, 368-369

cell phones (smart phones) 1G, 360-363 2G, 361 2.5G, 361 3G, 361-362 4G, 361-362 Android platform, 364-366 application sandbox issues, 363 BlackBerry platform, 367 bump attacks, 363 BYOD policies, 364 Cellebrite forensic tool, 363 cloning, 360 data confidentiality, 364 data disposal, 364 data exfiltration, 362 data leakage, 364 device support, 364 eavesdropping, 360 geolocation/location-based services, 362 iOS platform, 366-367 jailbreaking, 363, 366-367 malware, 362 managing, 368 mixing personal/private data, 364 securing, 368 spoofing cell towers, 363 spread spectrum technologies, 361 subscription fraud, 360 tumbling attacks, 360 Windows Phone platform, 367 cordless phones, 359 history of, 358 mobile devices 1G, 360-363 2G, 361 2.5G, 361 3G, 361-362 4G, 361-362 Android platform, 364-366

application sandbox issues, 363 BlackBerry platform, 367 bump attacks, 363 BYOD policies, 364 Cellebrite forensic tool, 363 cloning, 360 data confidentiality, 364 data disposal, 364 data exfiltration, 362 data leakage, 364 device support, 364 eavesdropping, 360 geolocation/location-based services, 362 iOS platform, 366-367 jailbreaking, 363, 366-367 malware, 362 managing, 368 mixing personal/private data, 364 securing, 368 spoofing cell towers, 363 spread spectrum technologies, 361 subscription fraud, 360 tumbling attacks, 360 Windows Phone platform, 367 satellite TV, 358-359 Three Musketeers hack, 358 Videocipher II satellite encryption, 358 WLAN, 370 802.11 standard, 372 ad hoc mode, 371 AP spoofing, 379-381 cantennas, 377 cracking/compromising Wi-Fi networks, 384 CSMA/CA, 372 CSMA/CD Ethernet, 372 defense in depth concept, 384-386 EAP, 388 eavesdropping, 378 evil-twin attacks, 379

frequencies, 372 GPS mapping, 383 host routing, 380 IDS, 389 infrastructure mode, 371 launching wireless attacks, 383 misuse detection, 389 OSA, 378 rogue/unauthorized AP, 379 security, 373-375, 384-389 site surveys, 386-387 spread spectrum technology, 372 SSID, 371, 385 threats, 376-381 war chalking, 376 war driving, 377 war flying, 377 WEP, 373-375 Wi-Fi network discovery, 381-382 wireless traffic analysis, 383 WPA, 375 WPA2, 375 wireless traffic analysis, WLAN and, 383 Wireshark, 59 dynamic malware analysis, 237 filters, 264-265 reverse DNS lookups, 267 sniffing, 262-265 TShark, 265 WLAN (Wireless Local Area Networks), 370 802.11 standard, 372 ad hoc mode, 371 cantennas, 377 CSMA/CA, 372 CSMA/CD Ethernet, 372 frequencies, 372 infrastructure mode, 371

security defense in depth concept, 384-386 EAP, 388 IDS, 389 misuse detection, 389 site surveys, 386-387 SSID, 385 WEP, 373-375 WPA, 375 WPA2, 375 spread spectrum technology, 372 SSID. 371 threats AP spoofing, 379 DoS attacks, 380-381 eavesdropping, 378 evil-twin attacks, 379 host routing, 380 OSA, 378 rogue/unauthorized AP, 379 war chalking, 376 war driving, 377 war flying, 377 tools cracking/compromising Wi-Fi networks, 384 GPS mapping, 383 launching wireless attacks, 383 Wi-Fi network discovery, 381-382 wireless traffic analysis, 383 WordPress, 330 worms, 194, 197 Code Red, 202 Conficker, 203 MyDoom, 203 Nimda, 203 Nimda worm, 312-313 RTM worm, 202 Sasser, 203 Slammer, 203

Storm, 203 well-known worms, 202-203 WPA (Wi-Fi Protected Access) encryption, 384 WLAN security, 375 WPA2 (Wi-Fi Protected Access version 2), WLAN security, 375 wrappers, Trojans and, 213-216 wrapping attacks, cloud computing, 532 wrenches (tension), picking locks, 452

## Х

X.509 standard digital signatures, 503 PKI framework, 504
XML (Extensible Markup Language) injection, web application hacking, 322
XOR weak encryption, 512 XORing, 373-374
Xprobe2, active fingerprinting, 132
XSS (Cross-Site Scripting), 272 cloud computing, 532 web application hacking, 323

# Y - Z

Yahoo!, 7 Yarochkin, Fyodor, 123 Yoda's Crypter, 216

Zenmap, 126 Zeroaccess rootkit, 183 Zeus, E-banking, 206 ZitMo, 368 Zombam.B Trojan, 212 zombie computers. *See* botnets zone transfers, 109-111, 163