

Cert Guide

Learn, prepare, and practice for exam success



FREE SAMPLE CHAPTER











CompTIA® Security+ SY0-501 Cert Guide Fourth Edition

David L. Prowse



800 East 96th Street Indianapolis, Indiana 46240 USA

CompTIA® Security+ SY0-501 Cert Guide Fourth Edition

Copyright © 2018 by Pearson Education, Inc.

All rights reserved. No part of this book shall be reproduced, stored in a retrieval system, or transmitted by any means, electronic, mechanical, photocopying, recording, or otherwise, without written permission from the publisher. No patent liability is assumed with respect to the use of the information contained herein. Although every precaution has been taken in the preparation of this book, the publisher and author assume no responsibility for errors or omissions. Nor is any liability assumed for damages resulting from the use of the information contained herein.

ISBN-13: 978-0-7897-5899-6 ISBN-10: 0-7897-5899-7

Library of Congress Control Number: 2017951236

Printed in the United States of America

1 17

Trademarks

All terms mentioned in this book that are known to be trademarks or service marks have been appropriately capitalized. Pearson IT Certification cannot attest to the accuracy of this information. Use of a term in this book should not be regarded as affecting the validity of any trademark or service mark.

CompTIA is a registered trademark of CompTIA, Inc.

Chapter opener image copyright Charlie Edwards/Photodisc/Getty Images.

Microsoft and/or its respective suppliers make no representations about the suitability of the information contained in the documents and related graphics published as part of the services for any purpose. All such documents and related graphics are provided "as is" without warranty of any kind. Microsoft and/or its respective suppliers hereby disclaim all warranties and conditions with regard to this information, including all warranties and conditions of merchantability, whether express, implied or statutory, fitness for a particular purpose, title and non-infringement. In no event shall Microsoft and/or its respective suppliers be liable for any special, indirect or consequential damages or any damages whatsoever resulting from loss of use, data or profits, whether in an action of contract, negligence or other tortious action, arising out of or in connection with the use or performance of information available from the services.

Editor-in-Chief

Mark Taub

Product Line Manager

Brett Bartow

Acquisitions Editor

Michelle Newcomb

Development Editor

Eleanor Bru

Managing Editor

Sandra Schroeder

Senior Project Editor

Tonya Simpson

Copy Editor

Bill McManus

Indexer

Ken Johnson

Proofreader

Paula Lowell

Technical Editor

Chris Crayton

Publishing Coordinator

Vanessa Evans

Cover Designer

Chuti Prasertsith

Compositor

Studio Galou

The documents and related graphics contained herein could include technical inaccuracies or typographical errors. Changes are periodically added to the information herein. Microsoft and/or its respective suppliers may make improvements and/or changes in the product(s) and/or the program(s) described herein at any time. Partial screenshots may be viewed in full within the software version specified.

Microsoft® and Windows® are registered trademarks of the Microsoft Corporation in the U.S.A. and other countries. Screenshots and icons reprinted with permission from the Microsoft Corporation. This book is not sponsored or endorsed by or affiliated with the Microsoft Corporation.

Warning and Disclaimer

Every effort has been made to make this book as complete and as accurate as possible, but no warranty or fitness is implied. The information provided is on an "as is" basis. The author and the publisher shall have neither liability nor responsibility to any person or entity with respect to any loss or damages arising from the information contained in this book.

Special Sales

For information about buying this title in bulk quantities, or for special sales opportunities (which may include electronic versions; custom cover designs; and content particular to your business, training goals, marketing focus, or branding interests), please contact our corporate sales department at corpsales@pearsoned.com or (800) 382-3419.

For government sales inquiries, please contact governmentsales@pearsoned.com.

For questions about sales outside the U.S., please contact intlcs@pearson.com.

Contents at a Glance

Introduction	xxiv
CHAPTER 1	Introduction to Security 3
CHAPTER 2	Computer Systems Security Part I 19
CHAPTER 3	Computer Systems Security Part II 53
CHAPTER 4	OS Hardening and Virtualization 89
CHAPTER 5	Application Security 127
CHAPTER 6	Network Design Elements 173
CHAPTER 7	Networking Protocols and Threats 217
CHAPTER 8	Network Perimeter Security 255
CHAPTER 9	Securing Network Media and Devices 285
CHAPTER 10	Physical Security and Authentication Models 321
CHAPTER 11	Access Control Methods and Models 361
CHAPTER 12	Vulnerability and Risk Assessment 397
CHAPTER 13	Monitoring and Auditing 435
CHAPTER 14	Encryption and Hashing Concepts 477
CHAPTER 15	PKI and Encryption Protocols 521
CHAPTER 16	Redundancy and Disaster Recovery 547
CHAPTER 17	Social Engineering, User Education, and Facilities Security 583
CHAPTER 18	Policies and Procedures 613
CHAPTER 19	Taking the Real Exam 647
Practice Exam	l: SY0-501 657
Glossary 719	9
Index 749	

Elements Available Online

View Recommended Resources

Real-World Scenarios

Table of Contents

```
Introduction xxiv
Chapter 1 Introduction to Security 3
            Foundation Topics 4
            Security 101 4
                The CIA of Computer Security 4
                The Basics of Information Security 6
            Think Like a Hacker 9
            Threat Actor Types and Attributes 10
            Chapter Review Activities 12
                Review Key Topics 12
                Define Key Terms 12
                Review Questions 13
                Answers and Explanations 15
Chapter 2 Computer Systems Security Part I 19
            Foundation Topics 19
            Malicious Software Types 19
                Viruses 20
                Worms 21
                Trojan Horses 22
                Ransomware 22
                Spyware 23
                Rootkits 24
                Spam 25
                Summary of Malware Threats 25
            Delivery of Malware 26
                Via Software, Messaging, and Media 26
                Botnets and Zombies 28
                Active Interception 28
                Privilege Escalation 29
                Backdoors 29
                Logic Bombs 29
```

Chapter 3

```
Preventing and Troubleshooting Malware 30
   Preventing and Troubleshooting Viruses 31
   Preventing and Troubleshooting Worms and Trojans 35
   Preventing and Troubleshooting Spyware 35
   Preventing and Troubleshooting Rootkits 38
   Preventing and Troubleshooting Spam 38
   You Can't Save Every Computer from Malware! 40
   Summary of Malware Prevention Techniques 40
Chapter Summary 41
Chapter Review Activities 42
   Review Key Topics 42
   Define Key Terms 42
   Complete the Real-World Scenarios
                                       43
   Review Ouestions 43
   Answers and Explanations 48
Computer Systems Security Part II 53
Foundation Topics 53
Implementing Security Applications 53
   Personal Software Firewalls 53
   Host-Based Intrusion Detection Systems 55
   Pop-Up Blockers 57
   Data Loss Prevention Systems 59
Securing Computer Hardware and Peripherals 59
   Securing the BIOS 60
   Securing Storage Devices 62
   Removable Storage 62
   Network Attached Storage 63
   Whole Disk Encryption 64
   Hardware Security Modules 65
   Securing Wireless Peripherals 66
Securing Mobile Devices 66
   Malware 67
   Botnet Activity 68
   SIM Cloning and Carrier Unlocking 68
```

Wireless Attacks 69 Theft 70 Application Security 71 BYOD Concerns 74 Chapter Summary 78 Chapter Review Activities 79 Review Key Topics 79 Define Key Terms 79 Complete the Real-World Scenarios 80 Review Ouestions 80 Answers and Explanations 83 OS Hardening and Virtualization 89 Foundation Topics 89 Hardening Operating Systems 89 Removing Unnecessary Applications and Services 90 Windows Update, Patches, and Hotfixes 97 Patches and Hotfixes 99 Patch Management 101 Group Policies, Security Templates, and Configuration Baselines 102 Hardening File Systems and Hard Drives 105 Virtualization Technology 109 Types of Virtualization and Their Purposes 110 Hypervisor 111 Securing Virtual Machines 113 Chapter Summary 115 Chapter Review Activities 117 Review Key Topics 117 Define Key Terms 118 Complete the Real-World Scenarios 118 Review Questions 118 Answers and Explanations 122 Application Security 127

Chapter 4

Chapter 5

Foundation Topics 127 Securing the Browser 127 General Browser Security Procedures 129

Implement Policies 129

Train Your Users 133

Use a Proxy and Content Filter 133

Secure Against Malicious Code 135

Web Browser Concerns and Security Methods 135

Basic Browser Security 135

Cookies 136

LSOs 137

Add-ons 137

Advanced Browser Security 138

Securing Other Applications 140

Secure Programming 144

Software Development Life Cycle 145

Core SDLC and DevOps Principles 146

Programming Testing Methods 149

White-box and Black-box Testing 149

Compile-Time Errors Versus Runtime Errors 150

Input Validation 150

Static and Dynamic Code Analysis 151

Fuzz Testing 152

Programming Vulnerabilities and Attacks 152

Backdoors 153

Memory/Buffer Vulnerabilities 153

Arbitrary Code Execution/Remote Code Execution 155

XSS and XSRF 155

More Code Injection Examples 156

Directory Traversal 158

Zero Day Attack 158

Chapter Summary 160

Chapter Review Activities 161

Review Key Topics 161

Define Key Terms 162

Complete the Real-World Scenarios 162

```
Review Questions 162
```

Answers and Explanations 167

Chapter 6 Network Design Elements 173

Foundation Topics 173

Network Design 173

The OSI Model 173

Network Devices 175

Switch 175

Bridge 178

Router 178

Network Address Translation, and Private Versus Public IP 180

Network Zones and Interconnections 182

LAN Versus WAN 182

Internet 183

Demilitarized Zone (DMZ) 183

Intranets and Extranets 184

Network Access Control (NAC) 185

Subnetting 186

Virtual Local Area Network (VLAN) 188

Telephony 190

Modems 190

PBX Equipment 191

VoIP 191

Cloud Security and Server Defense 192

Cloud Computing 192

Cloud Security 195

Server Defense 198

File Servers 198

Network Controllers 199

E-mail Servers 199

Web Servers 200

FTP Server 202

Chapter Summary 203

Chapter Review Activities 205

Chapter 7

Chapter 8

Proxy Servers 263

Review Key Topics 205 Define Key Terms 205 Complete the Real-World Scenarios 205 Review Ouestions 206 Answers and Explanations 210 Networking Protocols and Threats 217 Foundation Topics 217 Ports and Protocols 217 Port Ranges, Inbound Versus Outbound, and Common Ports 217 Protocols That Can Cause Anxiety on the Exam 225 Malicious Attacks 226 DoS 226 DDoS 229 Sinkholes and Blackholes 230 Spoofing 231 Session Hijacking 232 Replay 234 Null Sessions 235 Transitive Access and Client-Side Attacks 236 DNS Poisoning and Other DNS Attacks 236 ARP Poisoning 238 Summary of Network Attacks 238 Chapter Summary 242 Chapter Review Activities 243 Review Key Topics 243 Define Key Terms 243 Complete the Real-World Scenarios 243 Review Questions 244 Answers and Explanations 250 Network Perimeter Security 255 Foundation Topics 256 Firewalls and Network Security 256 Firewalls 256

Honeypots and Honeynets 266

Data Loss Prevention (DLP) 267

NIDS Versus NIPS 268

NIDS 268

NIPS 269

Summary of NIDS Versus NIPS 271

The Protocol Analyzer's Role in NIDS and NIPS 271

Unified Threat Management 272

Chapter Summary 273

Chapter Review Activities 274

Review Key Topics 274

Define Key Terms 274

Complete the Real-World Scenarios 274

Review Ouestions 275

Answers and Explanations 280

Chapter 9 Securing Network Media and Devices 285

Foundation Topics 285

Securing Wired Networks and Devices 285

Network Device Vulnerabilities 285

Default Accounts 286

Weak Passwords 286

Privilege Escalation 287

Back Doors 288

Network Attacks 289

Other Network Device Considerations 289

Cable Media Vulnerabilities 289

Interference 290

Crosstalk 291

Data Emanation 292

Tapping into Data and Conversations 293

Securing Wireless Networks 295

Wireless Access Point Vulnerabilities 295

The Administration Interface 295

SSID Broadcast 296

Rogue Access Points 296

Evil Twin 297

Weak Encryption 297

Wi-Fi Protected Setup 299

Ad Hoc Networks 299

VPN over Open Wireless 300

Wireless Access Point Security Strategies 300

Wireless Transmission Vulnerabilities 304

Bluetooth and Other Wireless Technology Vulnerabilities 305

Bluejacking 306

Bluesnarfing 306

RFID and NFC 307

More Wireless Technologies 308

Chapter Summary 310

Chapter Review Activities 312

Review Key Topics 312

Define Key Terms 312

Complete the Real-World Scenarios 312

Review Questions 313

Answers and Explanations 317

Chapter 10 Physical Security and Authentication Models 321

Foundation Topics 322

Physical Security 322

General Building and Server Room Security 323

Door Access 324

Biometric Readers 326

Authentication Models and Components 327

Authentication Models 327

Localized Authentication Technologies 329

802.1X and EAP 330

LDAP 333

Kerberos and Mutual Authentication 334

Remote Desktop Services 336

Remote Authentication Technologies 337

Remote Access Service 337 Virtual Private Networks 340 RADIUS Versus TACACS 343 Chapter Summary 345 Chapter Review Activities 346 Review Key Topics 346 Define Key Terms 347 Complete the Real-World Scenarios 347 Review Questions 347 Answers and Explanations 355 Access Control Methods and Models 361 Foundation Topic 361 Access Control Models Defined 361 Discretionary Access Control 361 Mandatory Access Control 363 Role-Based Access Control (RBAC) 364 Attribute-based Access Control (ABAC) 365 Access Control Wise Practices 366 Rights, Permissions, and Policies 369 Users, Groups, and Permissions 369 Permission Inheritance and Propagation 374 Moving and Copying Folders and Files 376 Usernames and Passwords 376 Policies 379 User Account Control (UAC) 383 Chapter Summary 384 Chapter Review Activities 385 Review Key Topics 385 Define Key Terms 386 Complete the Real-World Scenarios 386 Review Questions 386 Answers and Explanations 392

Chapter 11

Chapter 12 Vulnerability and Risk Assessment 397

Foundation Topics 397 Conducting Risk Assessments 397 Qualitative Risk Assessment 399

Quantitative Risk Assessment 400

Security Analysis Methodologies 402

Security Controls 404

Vulnerability Management 405

Penetration Testing 407

OVAL 408

Additional Vulnerabilities 409

Assessing Vulnerability with Security Tools 410

Network Mapping 411

Vulnerability Scanning 412

Network Sniffing 415

Password Analysis 417

Chapter Summary 420

Chapter Review Activities 421

Review Key Topics 421

Define Key Terms 422

Complete the Real-World Scenarios 422

Review Questions 422

Answers and Explanations 428

Chapter 13 Monitoring and Auditing 435

Foundation Topics 435

Monitoring Methodologies 435

Signature-Based Monitoring 435

Anomaly-Based Monitoring 436

Behavior-Based Monitoring 436

Using Tools to Monitor Systems and Networks 437

Performance Baselining 438

Protocol Analyzers 440

Wireshark 441

SNMP 443

Analytical Tools 445

Use Static and Dynamic Tools 447

Conducting Audits 448

Auditing Files 448

Logging 451

Log File Maintenance and Security 455

Auditing System Security Settings 457

SIEM 460

Chapter Summary 461

Chapter Review Activities 462

Review Key Topics 462

Define Key Terms 463

Complete the Real-World Scenarios 463

Review Ouestions 463

Answers and Explanations 470

Chapter 14 Encryption and Hashing Concepts 477

Foundation Topics 477

Cryptography Concepts 477

Symmetric Versus Asymmetric Key Algorithms 481

Symmetric Key Algorithms 481

Asymmetric Key Algorithms 483

Public Key Cryptography 483

Key Management 484

Steganography 485

Encryption Algorithms 486

DES and 3DES 486

AES 487

RC 488

Blowfish and Twofish 489

Summary of Symmetric Algorithms 489

RSA 490

Diffie-Hellman 491

Elliptic Curve 492

More Encryption Types 493

One-Time Pad 493

PGP 494

Pseudorandom Number Generators 495

Hashing Basics 496

Cryptographic Hash Functions 498 MD5 498 SHA 498 RIPEMD and HMAC 499 LANMAN, NTLM, and NTLMv2 500 LANMAN 500 NTLM and NTLMv2 501 Hashing Attacks 502 Pass the Hash 502 Happy Birthday! 503 Additional Password Hashing Concepts 503 Chapter Summary 505 Chapter Review Activities 507 Review Key Topics 507 Define Key Terms 507 Complete the Real-World Scenarios 508 Review Questions 508 Answers and Explanations 515 Chapter 15 PKI and Encryption Protocols 521 Foundation Topics 521 Public Key Infrastructure 521 Certificates 522 SSL Certificate Types 522 Single-Sided and Dual-Sided Certificates 523 Certificate Chain of Trust 523 Certificate Formats 523 Certificate Authorities 525 Web of Trust 529 Security Protocols 529 S/MIME 530 SSL/TLS 531 SSH 532 PPTP, L2TP, and IPsec 533

PPTP 533

L2TP 534 IPsec 534 Chapter Summary 535 Chapter Review Activities 536 Review Key Topics 536 Define Key Terms 536 Complete the Real-World Scenarios 537 Review Questions 537 Answers and Explanations 542 Chapter 16 Redundancy and Disaster Recovery 547 Foundation Topics 547 Redundancy Planning 547 Redundant Power 549 Redundant Power Supplies 551 Uninterruptible Power Supplies 551 Backup Generators 553 Redundant Data 555 Redundant Networking 558 Redundant Servers 560 Redundant Sites 561 Redundant People 562 Disaster Recovery Planning and Procedures 562 Data Backup 562 DR Planning 567 Chapter Summary 571 Chapter Review Activities 572 Review Key Topics 572 Define Key Terms 572 Complete the Real-World Scenarios 573 Review Questions 573 Answers and Explanations 577 Social Engineering, User Education, and Facilities Security 583 Chapter 17 Foundation Topics 583

Social Engineering 583

Pretexting 584

Malicious Insider 585

Diversion Theft 586

Phishing 586

Hoaxes 587

Shoulder Surfing 588

Eavesdropping 588

Dumpster Diving 588

Baiting 589

Piggybacking/Tailgating 589

Watering Hole Attack 589

Summary of Social Engineering Types 590

User Education 591

Facilities Security 593

Fire Suppression 594

Fire Extinguishers 594

Sprinkler Systems 595

Special Hazard Protection Systems 596

HVAC 597

Shielding 598

Vehicles 600

Chapter Summary 602

Chapter Review Activities 603

Review Key Topics 603

Define Key Terms 603

Complete the Real-World Scenarios 603

Review Questions 604

Answers and Explanations 608

Chapter 18 Policies and Procedures 613

Foundation Topics 614

Legislative and Organizational Policies 614

Data Sensitivity and Classification of Information 615

Personnel Security Policies 617

Privacy Policies 618

Acceptable Use 618

Change Management 619

Separation of Duties/Job Rotation 619

Mandatory Vacations 620

Onboarding and Offboarding 620

Due Diligence 621

Due Care 621

Due Process 621

User Education and Awareness Training 621

Summary of Personnel Security Policies 622

How to Deal with Vendors 623

How to Dispose of Computers and Other IT Equipment Securely 625

Incident Response Procedures 627

IT Security Frameworks 633

Chapter Summary 635

Chapter Review Activities 636

Review Key Topics 636

Define Key Terms 636

Complete the Real-World Scenarios 637

Review Questions 637

Answers and Explanations 641

Chapter 19 Taking the Real Exam 647

Getting Ready and the Exam Preparation Checklist 647

Tips for Taking the Real Exam 651

Beyond the CompTIA Security+ Certification 655

Practice Exam 1: SY0-501 657

Answers to Practice Exam 1 679

Answers with Explanations 680

Glossary 718

Index 749

Elements Available Online

View Recommended Resources

Real-World Scenarios

About the Author

David L. Prowse is an author, technologist, and technical trainer. He has penned a dozen books for Pearson Education, including the well-received *CompTIA A+ Exam Cram*. He also develops video content, including the *CompTIA A+ LiveLessons* video course. Over the past two decades he has taught CompTIA A+, Network+, and Security+ certification courses, both in the classroom and via the Internet. David has 20 years of experience in the IT field and loves to share that experience with his readers, watchers, and students.

He runs the website www.davidlprowse.com in support of his books and videos.

Acknowledgments

It takes a lot of amazing people to publish a book. Special thanks go to Eleanor Bru, Chris Crayton, Michelle Newcomb, and all the other people at Pearson (and beyond) who helped make this book a reality. I appreciate everything you do!

About the Technical Reviewer

Chris Crayton (MCSE) is an author, technical consultant, and trainer. In the past, he has worked as a computer technology and networking instructor, information security director, network administrator, network engineer, and PC specialist. Chris has authored several print and online books on PC repair, CompTIA A+, CompTIA Security+, and Microsoft Windows. He has also served as technical editor and content contributor on numerous technical titles for several leading publishing companies. Chris holds numerous industry certifications, has been recognized with many professional teaching awards, and has served as a state-level SkillsUSA competition judge.

We Want to Hear from You!

As the reader of this book, *you* are our most important critic and commentator. We value your opinion and want to know what we're doing right, what we could do better, what areas you'd like to see us publish in, and any other words of wisdom you're willing to pass our way.

We welcome your comments. You can email or write to let us know what you did or didn't like about this book—as well as what we can do to make our books better.

Please note that we cannot help you with technical problems related to the topic of this book.

When you write, please be sure to include this book's title and author as well as your name and email address. We will carefully review your comments and share them with the author and editors who worked on the book.

Email: feedback@pearsonitcertification.com

Mail: Pearson IT Certification

ATTN: Reader Feedback 800 East 96th Street

Indianapolis, IN 46240 USA

Reader Services

Register your copy of *CompTIA Security+ SY0-501 Cert Guide* at www.pearsonitcertification.com for convenient access to downloads, updates, and corrections as they become available. To start the registration process, go to www.pearsonitcertification.com/register and log in or create an account.* Enter the product ISBN 9780789758996 and click Submit. When the process is complete, you will find any available bonus content under Registered Products.

*Be sure to check the box that you would like to hear from us to receive exclusive discounts on future editions of this product.

Introduction

Welcome to the *CompTIA Security+ SY0-501 Cert Guide*. The CompTIA Security+ Certification is widely accepted as the first security certification you should attempt to attain in your information technology (IT) career. The CompTIA Security+ Certification is designed to be a vendor-neutral exam that measures your knowledge of industry-standard technologies and methodologies. It acts as a great stepping stone to other vendor-specific certifications and careers. I developed this book to be something you can study from for the exam and keep on your bookshelf for later use as a security resource.

I'd like to note that it's unfeasible to cover all security concepts in depth in a single book. However, the Security+ exam objectives are looking for a basic level of computer, networking, and organizational security knowledge. Keep this in mind while reading through this text, and remember that the main goal of this text is to help you pass the Security+ exam, not to be the master of all security. Not just yet at least!

Good luck as you prepare to take the CompTIA Security+ exam. As you read through this book, you will be building an impenetrable castle of knowledge, culminating in hands-on familiarity and the know-how to pass the exam.

IMPORTANT NOTE The first thing you should do before you start reading Chapter 1, "Introduction to Security," is check my website for errata and updated information, and mark those new items in the book. Go to www.davidlprowse.com and then the Security+ section. On my site you will also find videos, bonus test questions, and other additional content. And, of course, you can contact me directly at my website to ask me questions about the book.

Goals and Methods

The number one goal of this book is to help you pass the SY0-501 version of the CompTIA Security+ Certification Exam. To that effect, I have filled this book and practice exams with more than 600 questions/answers and explanations in total, including three 80-question practice exams. One of the exams is printed at the end of the book, and all exams are located in Pearson Test Prep practice test software in a custom test environment. These tests are geared to check your knowledge and ready you for the real exam.

The CompTIA Security+ Certification exam involves familiarity with computer security theory and hands-on know-how. To aid you in mastering and understanding the Security+ Certification objectives, this book uses the following methods:

- **Opening topics list:** This defines the topics to be covered in the chapter.
- **Topical coverage:** The heart of the chapter. Explains the topics from a theory-based standpoint, as well as from a hands-on perspective. This includes in-depth descriptions, tables, and figures that are geared to build your knowledge so that you can pass the exam. The chapters are broken down into two to three topics each.
- **Key Topics:** The Key Topic icons indicate important figures, tables, and lists of information that you should know for the exam. They are interspersed throughout the chapter and are listed in table format at the end of the chapter.
- **Key Terms:** Key terms without definitions are listed at the end of each chapter. See whether you can define them, and then check your work against the complete key term definitions in the glossary.
- Real-World Scenarios: Included in the supplemental online material are real-world scenarios for each chapter. These offer the reader insightful questions and problems to solve. The questions are often open-ended, and can have several different solutions. The online material gives one or more possible solutions and then points to video-based solutions and simulation exercises online to further reinforce the concepts. Refer to these real-world scenarios at the end of each chapter.
- **Review Questions:** These quizzes, and answers with explanations, are meant to gauge your knowledge of the subjects. If an answer to a question doesn't come readily to you, be sure to review that portion of the chapter. The review questions are also available online.
- Practice Exams: There is one practice exam printed at the end of the book, and additional exams included in the Pearson Test Prep practice test software. These test your knowledge and skills in a realistic testing environment. Take these after you have read through the entire book. Master one, then move on to the next. Take any available bonus exams last.

Another goal of this book is to offer support for you, the reader. Again, if you have questions or suggestions, please contact me through my website: www.davidlprowse. com. I try my best to answer your queries as soon as possible.

Who Should Read This Book?

This book is for anyone who wants to start or advance a career in computer security. Readers of this book can range from persons taking a Security+ course to individuals already in the field who want to keep their skills sharp, or perhaps retain their job due to a company policy mandating they take the Security+ exam. Some information

assurance professionals who work for the Department of Defense or have privileged access to DoD systems are required to become Security+ certified as per DoD directive 8570.1.

This book is also designed for people who plan on taking additional security-related certifications after the CompTIA Security+ exam. The book is designed in such a way to offer an easy transition to future certification studies.

Although not a prerequisite, it is recommended that CompTIA Security+ candidates have at least two years of IT administration experience with an emphasis on security. The CompTIA Network+ certification is also recommended as a prerequisite. Before you begin your Security+ studies, it is expected that you understand computer topics such as how to install operating systems and applications, and networking topics such as how to configure IP, what a VLAN is, and so on. The focus of this book is to show how to secure these technologies and protect against possible exploits and attacks. Generally, for people looking to enter the IT field, the CompTIA Security+ certification is attained after the A+ and Network+ certifications.

CompTIA Security+ Exam Topics

If you haven't downloaded the Security+ certification exam objectives, do it now from CompTIA's website: https://certification.comptia.org/. Save the PDF file and print it out as well. It's a big document—review it carefully. Use the exam objectives list and acronyms list to aid in your studies while you use this book.

The following two tables are excerpts from the exam objectives document. Table I-1 lists the CompTIA Security+ domains and each domain's percentage of the exam.

Domain	Exam Topic	% of Exam	
1.0	Threats, Attacks and Vulnerabilities	21%	
2.0	Technologies and Tools	22%	
3.0	Architecture and Design	15%	
4.0	Identity and Access Management	16%	
5.0	Risk Management	14%	
6.0	Cryptography and PKI	12%	

Table I-1 CompTIA Security+ Exam Domains

The Security+ domains are then further broken down into individual objectives. To achieve better flow and to present the topics in more of a building-block approach, I rearranged the concepts defined in the objectives. This approach is designed especially for people who are new to the computer security field.

Table I-2 lists the CompTIA Security+ exam objectives and their related chapters in this book. It does not list the bullets and sub-bullets for each objective.

NOTE Chapter 19 gives strategies for taking the exam and therefore does not map to any specific objectives.

Table I-2 CompTIA Security+ Exam Objectives

Objective	Chapter(s)
1.1 Given a scenario, analyze indicators of compromise and determine the type of malware.	2, 13
1.2 Compare and contrast types of attacks.	7, 9, 14, 17
1.3 Explain threat actor types and attributes.	1, 17
1.4 Explain penetration testing concepts.	12
1.5 Explain vulnerability scanning concepts.	12
1.6 Explain the impact associated with types of vulnerabilities.	5, 12
2.1 Install and configure network components, both hardware- and software-based, to support organizational security.	6, 8, 10, 13, 15
2.2 Given a scenario, use appropriate software tools to assess the security posture of an organization.	13, 14, 18
2.3 Given a scenario, troubleshoot common security issues.	10, 11, 17
2.4 Given a scenario, analyze and interpret output from security technologies.	3, 4, 8
2.5 Given a scenario, deploy mobile devices securely.	3, 6, 9
2.6 Given a scenario, implement secure protocols.	6, 7, 13
3.1 Explain use cases and purpose for frameworks, best practices and secure configuration guides.	12, 18
3.2 Given a scenario, implement secure network architecture concepts.	6, 7, 9, 10, 13
3.3 Given a scenario, implement secure systems design.	3, 4
3.4 Explain the importance of secure staging deployment concepts.	5, 12
3.5 Explain the security implications of embedded systems.	3, 4, 18
3.6 Summarize secure application development and deployment concepts.	5
3.7 Summarize cloud and virtualization concepts.	4, 6
3.8 Explain how resiliency and automation strategies reduce risk.	12, 16
3.9 Explain the importance of physical security controls.	10

Objective	Chapter(s)
4.1 Compare and contrast identity and access management concepts.	10
4.2 Given a scenario, install and configure identity and access services.	10
4.3 Given a scenario, implement identity and access management controls.	10, 11
4.4 Given a scenario, differentiate common account management practices.	11
5.1 Explain the importance of policies, plans and procedures related to organizational security.	18
5.2 Summarize business impact analysis concepts.	16
5.3 Explain risk management processes and concepts.	12, 18
5.4 Given a scenario, follow incident response procedures.	18
5.5 Summarize basic concepts of forensics.	18
5.6 Explain disaster recovery and continuity of operation concepts.	16
5.7 Compare and contrast various types of controls.	1, 12
5.8 Given a scenario, carry out data security and privacy practices.	18
6.1 Compare and contrast basic concepts of cryptography.	14
6.2 Explain cryptography algorithms and their basic characteristics.	14
6.3 Given a scenario, install and configure wireless security settings.	9, 10
6.4 Given a scenario, implement public key infrastructure.	15

Companion Website

Register this book to get access to the Pearson Test Prep practice test software and other study materials plus additional bonus content. Check this site regularly for new and updated postings written by the author that provide further insight into the more troublesome topics on the exam. Be sure to check the box that you would like to hear from us to receive updates and exclusive discounts on future editions of this product or related products.

To access this companion website, follow these steps:

- **1.** Go to www.pearsonitcertification.com/register and log in or create a new account.
- **2.** On your Account page, tap or click the **Registered Products** tab, and then tap or click the **Register Another Product** link.
- **3.** Enter this book's ISBN (9780789758996).

- **4.** Answer the challenge question as proof of book ownership.
- **5.** Tap or click the **Access Bonus Content** link for this book to go to the page where your downloadable content is available.

Please note that many of our companion content files can be very large, especially image and video files.

If you are unable to locate the files for this title by following the preceding steps, please visit http://www.pearsonitcertification.com/contact and select the "Site Problems/Comments" option. Our customer service representatives will assist you.

Pearson Test Prep Practice Test Software

As noted previously, this book comes complete with the Pearson Test Prep practice test software containing three full exams. These practice tests are available to you either online or as an offline Windows application. To access the practice exams that were developed with this book, please see the instructions in the card inserted in the sleeve in the back of the book. This card includes a unique access code that enables you to activate your exams in the Pearson Test Prep software.

NOTE The cardboard sleeve in the back of this book includes a piece of paper. The paper lists the activation code for the practice exams associated with this book. Do not lose the activation code. On the opposite side of the paper from the activation code is a unique, one-time-use coupon code for the purchase of the Premium Edition eBook and Practice Test.

Accessing the Pearson Test Prep Software Online

The online version of this software can be used on any device with a browser and connectivity to the Internet including desktop machines, tablets, and smartphones. To start using your practice exams online, simply follow these steps:

- **1.** Go to www.PearsonTestPrep.com and select **Pearson IT Certification** as your product group.
- **2.** Enter your email/password for your account. If you do not have an account on PearsonITCertification.com or CiscoPress.com, you will need to establish one by going to PearsonITCertification.com/join.
- 3. On the My Products tab, tap or click the Activate New Product button.

- **4.** Enter this book's activation code and click **Activate**.
- **5.** The product will now be listed on your My Products tab. Tap or click the **Exams** button to launch the exam settings screen and start your exam.

Accessing the Pearson Test Prep Software Offline

If you wish to study offline, you can download and install the Windows version of the Pearson Test Prep software. There is a download link for this software on the book's companion website, or you can just enter this link in your browser:

http://www.pearsonitcertification.com/content/downloads/pcpt/engine.zip

To access the book's companion website and the software, simply follow these steps:

- 1. Register your book by going to http://www.pearsonitcertification.com/register and entering the ISBN: 9780789758996.
- **2.** Respond to the challenge questions.
- **3.** Go to your account page and select the **Registered Products** tab.
- **4.** Click the **Access Bonus Content** link under the product listing.
- **5.** Click the **Install Pearson Test Prep Desktop Version** link under the Practice Exams section of the page to download the software.
- **6.** Once the software finishes downloading, unzip all the files on your computer.
- **7.** Double-click the application file to start the installation, and follow the onscreen instructions to complete the registration.
- **8.** Once the installation is complete, launch the application and click the **Activate Exam** button on the My Products tab.
- **9.** Click the **Activate a Product** button in the Activate Product Wizard.
- **10.** Enter the unique access code found on the card in the sleeve in the back of your book and click the **Activate** button.
- **11.** Click **Next** and then the **Finish** button to download the exam data to your application.
- **12.** You can now start using the practice exams by selecting the product and clicking the **Open Exam** button to open the exam settings screen.

Note that the offline and online versions will synch together, so saved exams and grade results recorded on one version will be available to you on the other as well.

Customizing Your Exams

Once you are in the exam settings screen, you can choose to take exams in one of three modes:

- Study Mode
- Practice Exam Mode
- Flash Card Mode

Study Mode allows you to fully customize your exams and review answers as you are taking the exam. This is typically the mode you would use first to assess your knowledge and identify information gaps. Practice Exam Mode locks certain customization options, as it is presenting a realistic exam experience. Use this mode when you are preparing to test your exam readiness. Flash Card Mode strips out the answers and presents you with only the question stem. This mode is great for late-stage preparation when you really want to challenge yourself to provide answers without the benefit of seeing multiple-choice options. This mode will not provide the detailed score reports that the other two modes will, so it should not be used if you are trying to identify knowledge gaps.

In addition to these three modes, you will be able to select the source of your questions. You can choose to take exams that cover all of the chapters or you can narrow your selection to just a single chapter or the chapters that make up specific parts in the book. All chapters are selected by default. If you want to narrow your focus to individual chapters, simply deselect all the chapters then select only those on which you wish to focus in the Objectives area.

You can also select the exam banks on which to focus. Each exam bank comes complete with a full exam of questions that cover topics in every chapter. The exam printed in the book is available to you as well as two additional exams of unique questions. You can have the test engine serve up exams from all banks or just from one individual bank by selecting the desired banks in the exam bank area.

There are several other customizations you can make to your exam from the exam settings screen, such as the time of the exam, the number of questions served up, whether to randomize questions and answers, whether to show the number of correct answers for multiple-answer questions, or whether to serve up only specific types of questions. You can also create custom test banks by selecting only questions that you have marked or questions on which you have added notes.

Updating Your Exams

If you are using the online version of the Pearson Test Prep software, you should always have access to the latest version of the software as well as the exam data. If you are using the Windows desktop version, every time you launch the software, it will check to see if there are any updates to your exam data and automatically download any changes that were made since the last time you used the software. This requires that you are connected to the Internet at the time you launch the software.

Sometimes, due to many factors, the exam data may not fully download when you activate your exam. If you find that figures or exhibits are missing, you may need to manually update your exams.

To update a particular exam you have already activated and downloaded, simply select the **Tools** tab and click the **Update Products** button. Again, this is only an issue with the desktop Windows application.

If you wish to check for updates to the Pearson Test Prep exam engine software, Windows desktop version, simply select the **Tools** tab and click the **Update Application** button. This will ensure you are running the latest version of the software engine.

Premium Edition eBook and Practice Tests

This book also includes an exclusive offer for 70 percent off the Premium Edition eBook and Practice Tests edition of this title. Please see the coupon code included with the cardboard sleeve for information on how to purchase the Premium Edition.



This chapter covers the following subjects:

- **Firewalls and Network Security:** In this section, you find out about one of the most important strategic pieces in your network security design—the firewall. Then we discuss other network security concepts such as packet filtering, access control lists, proxy servers, and honeypots.
- **NIDS Versus NIPS:** This section delves into the characteristics, advantages, disadvantages, and differences of network intrusion *detection* systems and network intrusion *prevention* systems.

This chapter is all about the network border, also known as the **network perimeter**. This should be a network security administrator's primary focus when it comes to securing the network because it contains the entrances that many attackers attempt to use.

Network Perimeter Security

Allow me to analogize for a few moments. I've said it before; as you read this book, you are building yourself an impenetrable castle of knowledge, culminating in hands-on familiarity and the know-how to pass the exam. But we can use the castle analogy for your network as well. Imagine a big stone castle with tall walls, an expanse of clear land around the castle, or perhaps a moat surrounding it (with alligators, of course), and one or more drawbridges. The tall walls are meant to keep the average person out, sort of like a firewall in a computer network—not perfect, but necessary. The open area around the castle makes it difficult for people to sneak up on your castle; they would quickly be *detected*, just like malicious packets detected by a network intrusion detection system. Or better yet, if you had a moat, people trying to cross it would have a difficult time, would be easy targets for your bowmen, and would probably be gobbled up by your pet alligators. This would represent a network intrusion *prevention* system, which not only detects threats, but also eliminates those threats to the network.

The drawbridge, or drawbridges, could be seen as network ports open to the network. As drawbridges are part of the castle wall, so network ports are part of the firewall. You, as the network security administrator, have the ability and the right to close these ports at any time. At the risk of taking this analogy even further, you might decide to set traps for people; like a pool of quicksand that has an open netted bag of pyrite suspended above it, or maybe a false entry to the castle that, after a long corridor, is walled off on the inside, ultimately trapping the unwary. In a network environment, these would be known as honeypots. Of course, every once in a while, legitimate traffic needs to enter and exit your network, too! To do this in a more secure fashion, you can set up proxy servers to act as go-betweens for the computers inside your network and the servers they talk to on the Internet: kind of like a sentry in the tower of the castle that would relay an outsider's messages to someone inside the castle.

The network perimeter is less tangible in an actual network environment (thus the previous use of superfluous metaphor). Networking devices are commonly located in a single server room or data center, or perhaps are located in a hybrid of in-house and cloud-based locations. Either way, they can be difficult to visualize. To better envision your network, one of the best tips I can give you is to map out your network on paper, or create network documentation using programs such as Microsoft Visio and by utilizing network mapping tools (more on these tools in Chapter 12, "Vulnerability and Risk Assessment").

So, before we end up playing *Dungeons & Dragons*, let's talk about one of the most important parts of your strategic defense—the firewall.

Foundation Topics

Firewalls and Network Security

Nowadays, firewalls are everywhere. Businesses large and small use them, and many households have simpler versions of these protective devices as well. You need to be aware of several types of firewalls, and you definitely want to spend some time configuring hardware and software firewalls. There are many free software-based firewalls and firmware-based emulators that you can download. A quick search on the Internet will give you several options.

The firewall is there to protect the entire network, but other tools are often implemented as well; for example, proxy servers that help protect users and computers by keeping them anonymous; honeypots meant to attract hackers, crackers, and other types of attackers into a false computer or network; and data loss prevention (DLP) devices to keep confidential data from leaving the network. But by far, the most important element in your network will be the firewall, so let's begin with that.

Firewalls

In Chapter 3, "Computer Systems Security Part II," we discussed personal fire-walls—you remember, the kind installed to an individual computer. Now let's broaden the scope of your knowledge with network-based firewalls. Network-based firewalls are primarily used to section off and protect one network from another. They are a primary line of defense and are *extremely* important in network security. There are several types of firewalls; some run as software on server computers, some as standalone dedicated appliances, and some work as just one function of many on a single device. They are commonly represented as a sort of "brick wall" between a LAN and the Internet, as shown in Figure 8-1.

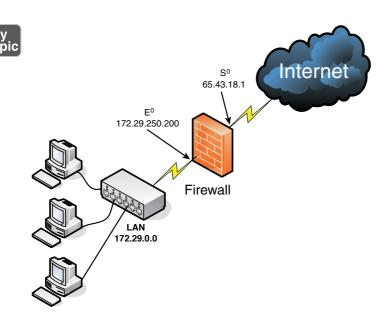


Figure 8-1 Diagram of a Basic Firewall Implementation

Just as a firewall in a physical building is there to slow the spread of a fire and contain it until the fire department arrives, a firewall in a computer network is there to keep fire at bay in the form of malicious attacks. Often, a firewall (or the device the firewall resides on) has NAT in operation as well. In Figure 8-1, note that the firewall has a local address of 172.29.250.200; this connects it to the LAN. It also has an Internet address of 65.43.18.1, enabling connectivity for the entire LAN to the Internet, while hiding the LAN IP addresses. By default, the IP address 65.43.18.1 is completely shielded. This means that all inbound ports are effectively closed and will not enable incoming traffic, unless a LAN computer initiates a session with another system on the Internet. However, a good security administrator always checks this to make sure; first, by accessing the firewall's firmware (or software application, as the case may be) and verifying that the firewall is on, and next by scanning the firewall with third-party applications such as Nmap (https://nmap.org) or with a web-based port scanning utility, as was shown in a Chapter 7 Real-world Scenario. If any ports are open, or unshielded, they should be dealt with immediately. Then the firewall should be rescanned for vulnerabilities. You can find more information on port scanning and vulnerability assessments in Chapter 12.

Important point: Firewalls should be used only as they were intended. The company firewall should not handle any other extraneous services—for example, acting as a web server or SMTP server. By using a firewall as it was intended, its vulnerability is reduced.

Generally, a firewall inspects traffic that passes through it and permits or denies that traffic based on rules set by an administrator. These rules are stored within access control lists (ACLs). In regards to firewalls, an ACL is a set of rules that applies to a list of network names, IP addresses, and port numbers. These rules can be configured to control inbound and outbound traffic. This is a bit different than ACLs with respect to operating systems, which we cover in Chapter 11, "Access Control Methods and Models," but the same basic principles apply: Basically, one entity is granted or denied permission to another entity. If you decide that a specific type of traffic should be granted access to your network, you would explicitly allow that traffic as a rule within an ACL. If on the other hand you decide that a specific type of traffic should not be granted access, you would explicitly deny that traffic within an ACL. And finally, if a type of network traffic is not defined in the firewall's rule set, it should be stopped by default. This is the concept of implicit deny and is usually a default rule found in a firewall's ACL. It is often added automatically to the end of a firewall's rule set (ACLs) and is also known as "block all."

Firewall rules should be specific. Here's an example of a firewall rule:

deny TCP any any port 53

This rule can be used to restrict DNS zone transfers (as they run on top of TCP and use port 53), but other DNS traffic will still function properly. The rule is specific; it gives the transport layer protocol to be filtered, and the exact port, and also states that it applies to *any* computer's IP address on the inbound and outbound side. Be careful with firewall rules and ACLs; they need to be written very cautiously so as not to filter required traffic.

NOTE Traffic can also be passed to other computers and servers, or to specific ports. For a quick tutorial on setting up virtual servers and port forwarding on a typical SOHO router/firewall, see the following link: http://www.davidlprowse.com/articles/?p=916.

A lot of today's firewalls have two types of firewall technologies built into them: SPI and NAT. However, you also should be aware of a couple other types of firewall methodologies:



Packet filtering: Inspects each packet passing through the firewall and accepts or rejects it based on rules. However, there are two types: stateless packet inspection and stateful packet inspection (also known as SPI or a stateful firewall). A stateless packet filter, also known as pure packet filtering, does not

retain memory of packets that have passed through the firewall; due to this, a stateless packet filter can be vulnerable to IP spoofing attacks. But a firewall running stateful packet inspection is normally not vulnerable to this because it keeps track of the state of network connections by examining the header in each packet. It can distinguish between legitimate and illegitimate packets. This function operates at the network layer of the OSI model.

- NAT filtering: Also known as NAT endpoint filtering, filters traffic according to ports (TCP or UDP). This can be done in three ways: by way of basic endpoint connections, by matching incoming traffic to the corresponding outbound IP address connection, or by matching incoming traffic to the corresponding IP address and port.
- Application-level gateway (ALG): Applies security mechanisms to specific applications, such as FTP or BitTorrent. It supports address and port translation and checks whether the type of application traffic is allowed. For example, your company might allow FTP traffic through the firewall, but might decide to disable Telnet traffic (probably a wise choice). The ALG checks each type of packet coming in and discards Telnet packets. Although this adds a powerful layer of security, the price is that it is resource-intensive, which could lead to performance degradation.
- Circuit-level gateway: Works at the session layer of the OSI model, and applies security mechanisms when a TCP or UDP connection is established; it acts as a go-between for the transport and application layers in TCP/IP. After the connection has been made, packets can flow between the hosts without further checking. Circuit-level gateways hide information about the private network, but they do not filter individual packets.

A firewall can be set up in several different physical configurations. For example, in Chapter 6, "Network Design Elements," we discussed implementing a DMZ. This could be done in a back-to-back configuration (two firewalls surrounding the DMZ), as shown in Figure 8-2, or as a 3-leg perimeter configuration.

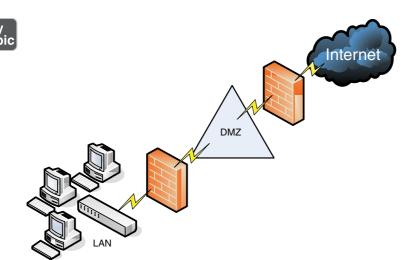


Figure 8-2 Back-to-Back Firewall/DMZ Configuration

Generally, there will be one firewall with the network and all devices and computers residing "behind" it. By the way, if a device is "behind" the firewall, it is also considered to be "after" the firewall, and if the device is "in front of" the firewall, it is also known as being "before" the firewall. Think of the firewall as the drawbridge of a castle. When you are trying to gain admittance to the castle, the drawbridge will probably be closed. You would be in front of the drawbridge, and the people inside the castle would be behind the drawbridge. This is a basic analogy but should help you to understand the whole "in front of" and "behind" business as it relates to data attempting to enter the network and devices that reside on your network.

Logging is also important when it comes to a firewall. Firewall logs should be the first thing you check when an intrusion has been detected. You should know how to access the logs and how to read them. For example, Figure 8-3 shows two screen captures: The first displays the Internet sessions on a basic SOHO router/ firewall, and the second shows log events such as blocked packets. Look at the blocked Gnutella packet that is pointed out. I know it is a Gnutella packet because the inbound port on my firewall that the external computer is trying to connect to shows as port 6346; this associates with Gnutella. Gnutella is an older P2P filesharing network. None of the computers on this particular network use or are in any way connected to the Gnutella service. These external computers are just random clients of the Gnutella P2P network trying to connect to anyone possible.

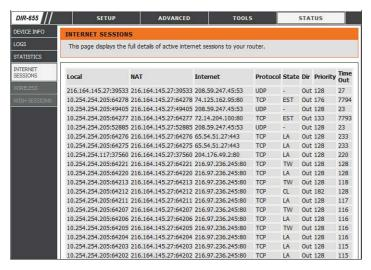




Figure 8-3 SOHO Router/Firewall Internet Sessions

It's good that these packets have been blocked, but maybe you don't want the IP address shown (24.253.3.20) to have any capability to connect to your network at all. To eliminate that IP, you could add it to an inbound filter or to an ACL.

So far, we have discussed host-based firewalls (in Chapter 3) and, just now, network-based firewalls. However, both of these firewalls can also fall into the category of application firewall. If either type runs protocols that operate on the application layer of the OSI model, then it can be classified as an application firewall. That means that it can control the traffic associated with specific applications. This is

something a stateful network firewall cannot do, as this function operates at the application layer of the OSI model. Many host-based firewalls fall into this category, but when it comes to network-based firewalls, it varies. A basic SOHO router with built-in firewalling capabilities would usually not fall into the application firewall category. However, more advanced network appliances from companies such as Barracuda, Citrix, Fortinet, and Smoothwall do fall into this category. This means that they allow for more in-depth monitoring of the network by controlling the input, output, and access to applications and services all the way up through the application layer of the OSI model. These appliances might also be referred to as *network-based application layer firewalls*. Now that's a mouthful—just be ready for multiple terms used by companies and technicians.

Going a step further, some of the aforementioned network appliances have tools that are designed to specifically protect HTTP sessions from XSS attacks and SQL injection. These types of tools are known as **web application firewalls**. WAFs can help to protect the servers in your environment.

NOTE A firewall appliance needs more than one network adapter so that it can connect to more than one network; this is known as a *multihomed connection*. It might be dual-homed (two adapters), or perhaps it has more, maybe three network adapters, in case you want to implement a DMZ or another perimeter security technique.

Firewalls are often considered to be all-in-one devices, but actually they provide specific functionality as discussed in this section. Still, it is common to hear people refer to a firewall when they are really talking about another technology, or even another device. For example, many SOHO users have an all-in-one multifunction network device. This device has four ports for wired connections, plus a wireless antenna; it connects all the computers to the Internet, and finally has a firewall built-in. Because some users consider this to be simply a firewall, you should teach them about the benefits of disabling SSID broadcasting, and enabling MAC filtering. By disabling Service Set Identifier (SSID) broadcasting, the average user cannot connect wirelessly to the device. An attacker knows how to bypass this, but it is an important element of security that you should implement after all trusted computers have been connected wirelessly. MAC filtering denies access to any computer that does not have one of the MAC addresses you list, another powerful tool that we will cover more in Chapter 9, "Securing Network Media and Devices."

To make matters a bit more confusing, a firewall can also act as, or in combination with, a proxy server, which we discuss in the following section.

Proxy Servers

A **proxy server** acts as an intermediary for clients, usually located on a LAN, and the servers that they want to access, usually located on the Internet. By definition, *proxy* means go-between, or mediator, acting as such a mediator in between a private network and a public network. The proxy server evaluates requests from clients and, if they meet certain criteria, forwards them to the appropriate server. There are several types of proxies, including a couple you should know for the exam:



- IP proxy: Secures a network by keeping machines behind it anonymous; it does this through the use of NAT. For example, a basic four-port router can act as an IP proxy for the clients on the LAN it protects. An IP proxy can be the victim of many of the network attacks mentioned in Chapter 6, especially DoS attacks. Regardless of whether the IP proxy is an appliance or a computer, it should be updated regularly, and its log files should be monitored periodically and audited according to organization policies.
- Caching proxy: Attempts to serve client requests without actually contacting the remote server. Although there are FTP and SMTP proxies, among others, the most common caching proxy is the HTTP proxy, also known as a web **proxy**, which caches web pages from servers on the Internet for a set amount of time. Examples of caching proxies include WinGate (for Windows systems) and Squid (commonly used on Linux-based systems). An example of a caching proxy is illustrated in Figure 8-4. For example, let's say a co-worker of yours (Client A) accessed www.google.com, and that she was the first person to do so on the network. This client request will go through the HTTP proxy and be redirected to Google's web server. As the data for Google's home page comes in, the HTTP proxy will store or cache that information. When another person on your network (Client B) makes a subsequent request for www.google.com, the bulk of that information will come from the HTTP proxy instead of from Google's web server. This is done to save bandwidth on the company's Internet connection and to increase the speed at which client requests are carried out. Most HTTP proxies check websites to verify that nothing has changed since the last request. Because information changes quickly on the Internet, a time limit of 24 hours is common for storing cached information before it is deleted. Web browsers make use of a **proxy auto-configuration (PAC)** file, which defines how the browser can automatically choose a proxy server. The file itself and the embedded JavaScript function pose a security risk in that the file can be exploited and modified, ultimately redirecting the user to unwanted (and potentially malicious) websites. Consider disabling PAC files and auto-configuration in general within client web browsers.

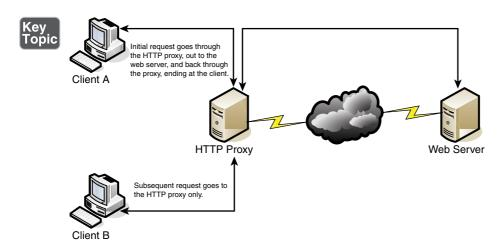


Figure 8-4 Illustration of an HTTP Proxy in Action

Other types of proxies are available to apply policies, block undesirable websites, audit employee usage, and scan for malware. One device or computer might do all these things or just one or two. It depends on the software used or appliance installed. Reverse proxies can also be implemented to protect a DMZ server's identity or to provide authentication and other secure tasks. This is done when users on the Internet are accessing server resources on your network. Generally, a proxy server has more than one network adapter so that it can connect to the various networks it is acting as a mediator for. Each of the network adapters in a proxy should be periodically monitored for improper traffic and for possible network attacks and other vulnerabilities. A proxy server might be the same device as a firewall, or it could be separate. Because of this, a multitude of network configurations are possible. Proxy servers, especially HTTP proxies, can be used maliciously to record traffic sent through them; because most of the traffic is sent in unencrypted form, this could be a security risk. A possible mitigation for this is to chain multiple proxies together in an attempt to confuse any onlookers and potential attackers.

Most often, a proxy server is implemented as a *forward proxy*. This means that clients looking for websites, or files via an FTP connection, pass their requests through to the proxy. However, there is also a *reverse proxy*, where *multiple* HTTP or FTP servers use a proxy server and send out content to one or more clients. These HTTP and FTP servers could be located in a server farm or similar grouping, and the reverse proxy might also undertake the role of load balancer in this situation. A reverse proxy can act as another layer of defense for an organization's FTP or HTTP servers. An *application proxy* might be used as a reverse proxy; for example, Microsoft's Web Application Proxy, which enables remote users to connect to the organization's internal network to access multiple servers. These are often multipurpose by design, allowing for HTTP, FTP, e-mail, and other types of data

connections. However, it could be that you have a single application stored on several servers. Those servers can work together utilizing clustering technology. The clustering might be controlled by the servers themselves or, more commonly, a load balancer can be installed in front of the servers that distributes the network load among them. That load balancer in effect acts as a reverse proxy.

Regardless of the type of proxy used, it will often modify the requests of the "client computer," whatever that client is, providing for a level of anonymity. But in some cases, you might need a proxy that does not modify requests. This is known as a *transparent proxy*. While it allows for increased efficiency, there is less protection for the client system.

Another example of a proxy in action is Internet content filtering. An Internet content filter, or simply a content filter, is usually applied as software at the application layer and can filter out various types of Internet activities such as websites accessed, e-mail, instant messaging, and more. It often functions as a content inspection device, and disallows access to inappropriate web material (estimated to be a big percentage of the Internet!) or websites that take up far too much of an organization's Internet bandwidth. Internet content filters can be installed on individual clients, but by far the more efficient implementation is as an individual proxy that acts as a mediator between all the clients and the Internet. These proxy versions of content filters secure the network in two ways: one, by forbidding access to potentially malicious websites, and two, by blocking access to objectionable material that employees might feel is offensive. It can also act as a URL filter; even if employees inadvertently type an incorrect URL, they can rest assured that any objectionable material will not show up on their display.

Internet filtering appliances analyze just about all the data that comes through them, including Internet content, URLs, HTML tags, metadata, and security certificates such as the kind you would automatically receive when going to a secure site that starts with https. (However, revoked certificates and certificate revocation lists, or CRLs, will not be filtered because they are only published periodically. More on certificates and CRLs is provided in Chapter 15, "PKI and Encryption Protocols.") Some of these appliances are even capable of malware inspection. Another similar appliance is the web security gateway. Web security gateways (such as Forcepoint, previously known as Websense) act as go-between devices that scan for viruses, filter content, and act as data loss prevention (DLP) devices. This type of content inspection/content filtering is accomplished by actively monitoring the users' data streams in search of malicious code, bad behavior, or confidential data that should not be leaked outside the network.

As you can see, many, many options for security devices are available for your network, and many vendors offer them. Based on price, you can purchase all kinds of devices, from ones that do an individual task, to ones that are combinations of

everything we spoke about so far, which are also known as *all-in-one security appli-ances* or unified threat management (UTM) devices (discussed in the upcoming "NIDS Versus NIPS" section).

NOTE Proxies, content filters, and web security gateways are examples of servers that probably face the Internet directly. These "Internet-facing servers" require security controls before they are installed. The two most important security controls are to keep the application up to date, and to review and apply vendor-provided hardening documentation. Remember to do these things before putting the proxy server (or other Internet-facing servers) in a live environment.

Honeypots and Honeynets

Honeypots and honeynets attract and trap potential attackers to counteract any attempts at unauthorized access of the network. This isolates the potential attacker in a monitored area and contains dummy resources that look to be of value to the perpetrator. While an attacker is trapped in one of these, their methods can be studied and analyzed, and the results of those analyses can be applied to the general security of the functional network.

A **honeypot** is generally a single computer but could also be a file, group of files, or an area of unused IP address space, whereas a **honeynet** is one or more computers, servers, or an area of a network; a honeynet is used when a single honeypot is not sufficient. Either way, the individual computer, or group of servers, will *usually* not house any important company information. Various analysis tools are implemented to study the attacker; these tools, along with a centralized group of honeypots (or a honeynet), are known collectively as a honeyfarm.

One example of a honeypot in action is the spam honeypot. Spam e-mail is one of the worst banes known to a network administrator; a spam honeypot can lure spammers in, enabling the network administrators to study the spammers' techniques and habits, thus allowing the network admins to better protect their actual e-mail servers, SMTP relays, SMTP proxies, and so on, over the long term. It might ultimately keep the spammers away from the real e-mail addresses, because the spammers are occupied elsewhere. Some of the information gained by studying spammers is often shared with other network admins or organizations' websites dedicated to reducing spam. A spam honeypot could be as simple as a single e-mail address or as complex as an entire e-mail domain with multiple SMTP servers.

Of course, as with any technology that studies attackers, honeypots also bear risks to the legitimate network. The honeypot or honeynet should be carefully firewalled off from the legitimate network to ensure that the attacker can't break through.

Often, honeypots and honeynets are used as part of a more complex solution known as a network intrusion detection system, discussed following a short review of data loss prevention.

Data Loss Prevention (DLP)

We mentioned DLP in Chapter 3. Let's discuss it briefly now as it relates to networks. **Data loss prevention (DLP)** systems are designed to protect data by way of content inspection. They are meant to stop the leakage of confidential data, often concentrating on communications. As such, they are also referred to as data leak prevention (DLP) devices, information leak prevention (ILP) devices, and extrusion prevention systems. Regardless, they are intended to be used to keep data from leaking past a computer system or network and into unwanted hands.

In network-based DLP, systems deal with data in motion and are usually located on the perimeter of the network. If data is classified in an organization's policy as confidential and not to be read by outsiders, the DLP system detects it and prevents it from leaving the network. Network-based DLP systems can be hardware-based or software-based. An example of a network-based DLP system would be one that detects and prevents the transfer of confidential e-mail information outside the network. Organizations such as Check Point offer DLP solutions, and there are some free open source applications as well. Going further, there are cloud-based DLP solutions available. But it all depends on where you store your data. If you store some or all of your data on the cloud, or if you have a large bring your own device (BYOD) or choose your own device (CYOD) population, then cloud-based DLP becomes an important part of your security strategy. Because the data—and the security of that data—is now external from the company, planning becomes even more vital. Some key elements of the security mindset include: 1) planning for the mitigation of security risks; 2) adequate understanding of the cloud-based provider, where and how data is stored, and their service-level agreement (SLA); 3) in-depth analysis of code and the types of data that will be stored in the cloud; and 4) strong authentication, auditing, and logging. If all this is planned for and implemented properly, it can build the organization's confidence in the cloud, which can lead to a smoother transition, and ultimately reduce risk. However, all this becomes a bigger conversation: We'll talk more about general mindsets when dealing with cloudbased companies in Chapter 16, "Redundancy and Disaster Recovery," and Chapter 18, "Policies and Procedures."

As for DLP, the monitoring of possible leaked information could become a privacy concern. Before implementing a system of this nature, it is important to review your organization's privacy policies. Leaks can still occur due to poor implementation of DLP systems, so it is essential to plan what type of DLP solution your organization needs, exactly how it will be installed, and how it will be monitored.

NIDS Versus NIPS

It's not a battle royale, but you should be able to differentiate between a network intrusion *detection* system (NIDS) and a network intrusion *prevention* system (NIPS) for the exam. Previously, in Chapter 4, "OS Hardening and Virtualization," we discussed host-based intrusion detection systems (or HIDSs). Although a great many attacks can hamper an individual computer, just as many network attacks could possibly take down a server, switch, router, or even an entire network. Network-based IDSs were developed to detect these malicious network attacks, and network-based IPSs were developed in an attempt to prevent them.

NIDS

A network intrusion detection system (NIDS) by definition is a type of IDS that attempts to detect malicious network activities, for example, port scans and DoS attacks, by constantly monitoring network traffic. It can also be instrumental in rogue machine detection, including rogue desktops, laptops, and mobile devices, as well as rogue access points, DHCP servers, and network sniffers. Examples of NIDS solutions include open-source products such as Snort (https://www.snort.org/), Bro (https://www.bro.org/), and many other commercial hardware and software-based products. A NIDS should be situated at the entrance or gateway to your network. It is not a firewall but should be used with a firewall. Because the NIDS inspects every packet that traverses your network, it needs to be fast; basically, the slower the NIDS, the slower the network. So, the solution itself, the computer/device it is installed on, and the network connections of that computer/device all need to be planned out accordingly to ensure that the NIDS does not cause network performance degradation.

Figure 8-5 illustrates how a NIDS might be implemented on a network. Often it is placed in front of a firewall. The NIDS detects attacks and anomalies and alerts the administrator if they occur, whereas the firewall does its best to prevent those attacks from entering the network. However, a NIDS could be placed behind the firewall, or you might have multiple NIDS points strategically placed around the network. If the NIDS is placed in front of the firewall, it generates a lot more administrator alerts, but these can usually be whittled down within the firmware or software of the device running the NIDS. Regardless of where the NIDS is located, a network administrator should monitor traffic from time to time; to do so, the computer, server, or appliance that has the NIDS installed should have a network adapter configured to work in **promiscuous mode**. This passes all traffic to the CPU, not just the frames addressed to it.



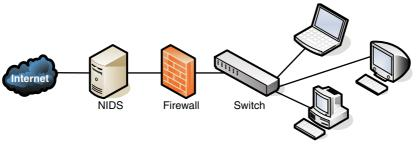


Figure 8-5 Illustration of NIDS Placement in a Network

The beauty of a NIDS is that you might get away with one or two NIDS points on the network, and do away with some or all the HIDS installed on individual computers, effectively lowering the bottom line while still doing a decent job of mitigating risk. A couple of disadvantages of a NIDS, aside from possible network performance issues, are that it might not be able to read encrypted packets of information and will not detect problems that occur on an individual computer. Therefore, to secure a network and its hosts, many organizations implement a mixture of NIDS and HIDS. If a NIDS is placed in front of the firewall, it is subject to attack; therefore, it should be monitored and updated regularly. Some NIDS solutions will auto-update. Finally, the biggest disadvantage of a NIDS is that it is passive, meaning it only *detects* attacks; to protect against, or *prevent*, these attacks, you need something active, you need a NIPS.

NIPS

A network intrusion prevention system (NIPS) is designed to inspect traffic and, based on its configuration or security policy, either remove, detain, or redirect malicious traffic that it becomes aware of. The NIPS (as well as the NIDS) is considered to be an *application-aware device*, meaning it can divine different types of packets, define what application they are based on, and ultimately permit or disallow that traffic on the network. More and more companies are offering NIPS solutions in addition to, or instead of, NIDS solutions. Examples of NIPS solutions include Check Point security appliances (https://www.checkpoint.com), and the aforementioned Snort, which is actually a NIDS/NIPS software package that should be installed on a dual-homed or multihomed server. Not only can a NIPS go above and beyond a NIDS by removing or redirecting malicious traffic, it can also redirect a recognized attacker to a single computer known as a padded cell, which contains no information of value and has no way out.

Like a NIDS, a NIPS should sit inline on the network, often in front of the firewall, although it could be placed elsewhere, depending on the network segment it protects and the network architecture. Whereas many NIPS solutions have two connections only and are known as perimeter solutions, other NIPS appliances have up to 16 ports enabling many points of detection on the network—these would be known as network "core" devices. Regardless of the solution you select, as packets pass through the device, they are inspected for possible attacks. These devices need to be accurate and updated often (hopefully automatically) to avoid the misidentification of legitimate traffic, or worse, the misidentification of attacks. If the NIPS blocks legitimate traffic, it would be known as a **false positive**, and effectively could deny service to legitimate customers, creating a self-inflicted denial-of-service of sorts.

If the IPS does not have a particular attack's signature in its database, and lets that attack through thinking it is legitimate traffic, it is known as a **false negative**, also bad for obvious reasons! Many IPS systems can monitor for attack signatures and anomalies. More information on signatures can be found in Chapter 4 and Chapter 13, "Monitoring and Auditing." Another type of error that can occur with NIDS and NIPS is a subversion error; this is when the NIDS/NIPS has been altered by an attacker to allow for false negatives, ultimately leading to attacks creeping into the network. This can be deadly because the NIDS/NIPS often is the first point of resistance in the network. To protect against this, some devices have the capability to hide or mask their IP address. They might also come with an internal firewall. It is also important to select an IPS solution that has a secure channel for the management console interface.

One advantage of newer NIPS solutions is that some of them can act as protocol analyzers by reading encrypted traffic and stopping encrypted attacks. In general, the beauty of a NIPS compared to a host-based IPS (HIPS) is that it can protect non-computer-based network devices such as switches, routers, and firewalls. However, the NIPS is considered a single point of failure because it sits inline on the network. Due to this, some organizations opt to install a bypass switch, which also enables the NIPS to be taken offline when maintenance needs to be done.

A vital NIPS consideration is whether to implement a fail-close or fail-open policy—in essence, deciding what will happen if the NIPS fails. Fail-close means that all data transfer is stopped, while fail-open means that data transfer (including potential attacks) are passed through. Let's consider an example. Say that the NIPS was protecting an individual server (or router), and had a certain level of control over that system. Now let's say that the NIPS failed. In a fail-close scenario, it would disconnect the system that it is protecting, stopping all data transfer. This is unacceptable to some organizations that require near 100 percent uptime. These organizations are willing to accept additional risk, and therefore are more receptive to a fail-open scenario. However, in this case, if the NIPS fails, it continues to pass all traffic to the "protected" system, which could include possible attacks. Sometimes, fail-open scenarios are necessary. In these cases, defense in depth is the

best strategy. For instance, you might opt to have a firewall filter the bulk of traffic coming into the network, but have the IPS filter only specific traffic, reducing the chances of IPS failure. This layered approach can offer greater security with less chance of attacks passing through, but often comes with increased cost and administration.

Summary of NIDS Versus NIPS

Table 8-1 summarizes NIDS versus NIPS.



Table 8-1 Summary of NIDS Versus NIPS

Type of System	Summary	Disadvantage/Advantage	Example
NIDS	Detects malicious network activities	Pro: Only a limited number of NIDSs are necessary on a network.	Snort Bro IDS
		Con: Only detects malicious activities.	
NIPS	Detects, removes,	Pro: Detects and mitigates malicious activity.	Check Point
detains, and redirects traffic		Pro: Can act as a protocol analyzer.	Systems solutions
		Con: Uses more resources.	
		Con: Possibility of false positives and false negatives.	

The Protocol Analyzer's Role in NIDS and NIPS

You might be familiar already with protocol analyzers such as Wireshark (previously Ethereal) or Network Monitor. These are loaded on a computer and are controlled by the user in a GUI environment; they capture packets, enabling the user to analyze them and view their contents. However, some NIDS/NIPS solutions are considered to be full protocol analyzers with no user intervention required. The protocol analyzer is built into the NIDS/NIPS appliance. It decodes application layer protocols, such as HTTP, FTP, or SMTP, and forwards the results to the IDS or IPS analysis engine. Then the analysis engine studies the information for anomalous or behavioral exploits. This type of analysis can block many exploits based on a single signature. This is superior to basic signature pattern recognition (without protocol analysis), because with signature-based IDS/IPS solutions, many signatures have to be constantly downloaded and stored in the device's database, and they don't enable dynamic understanding of new attacks. However, as with any powerful analysis, like protocol analysis, a premium is placed on processing power, and the price of these types of IDS/IPS solutions will undoubtedly be higher.

NOTE There are also wireless versions of IDS: WIDS and WIPS. They monitor the radio spectrum for unauthorized access and rogue access points. However, these names might be incorporated into the concept of NIDS and NIPS by some organizations. Regardless, be sure to use an IDS (or IPS) for your wired and wireless connections!

Unified Threat Management

A relatively newer concept, unified threat management (UTM) is the culmination of everything we discussed in this chapter so far. As early as the year 2000, it was realized that the firewall was no longer enough to protect an organization's network. Other devices and technologies such as NIDS/NIPS systems, content filters, anti-malware gateways, data leak prevention, and virtual private networks were added to the network in order to better protect it. However, with all these extra devices and technologies come added cost and more administration. And so, UTM providers simplify the whole situation by offering all-in-one devices that combine the various levels of defense into one solution. The all-in-one device might also be referred to as a next-generation firewall (NGFW). Companies such as Cisco, Fortinet, and Sophos (to name a few) offer UTM and NGFW solutions; often this is a single device that sits last on the network before the Internet connection. They usually come with a straightforward web-based GUI, which is good news for the beleaguered security administrator who might be burning the midnight oil researching the latest attacks and prevention methods. There's a caveat to all this, and it is a common theme in network security: a single point of defense is a single point of failure. Get past the UTM, and your job as an attacker is done. Secondary and backup UTM devices, as well as server-based HIDSs, strike a balance and create a certain level of defense in depth, while still retaining a level of simplicity. Another consideration is that UTMs should be quick. If they are to take the place of several other devices, then their data processing and traffic flow requirements will be steep. The smart network administrator/security administrator will consider a device that exceeds their current needs and then some.

It was important to discuss each of the tools and technologies separately in this chapter so that you understand how to work with each. But keep in mind that many of these technologies are consolidated into a single solution, a trend that will likely continue as we move forward.

Chapter Summary

Well, it goes without saying that there are many potential attackers who would "storm the castle." The question presents itself: Have you performed your due diligence in securing your computer networking kingdom?

If you answered yes, then it most likely means you have implemented some kind of unified threat management solution; one that includes a firewall, content filter, anti-malware technology, IDS/IPS, and possibly other network security technologies. This collaborative effort makes for a strong network perimeter. The firewall is at the frontlines, whether it is part of a UTM or running as a separate device. Its importance can't be stressed enough, and you can't just implement a firewall; it has to be configured properly with your organization's policies in mind. ACLs, stateful packet inspection, and network address translation should be employed to solidify your firewall solution.

If you answered no, then prepare ye for more metaphorical expression. Remember that enemy forces are everywhere. They are lying in wait just outside your network, and they can even reside within your network—for example, the malicious insider, that dragon who has usurped the mountain and is perhaps in control of your precious treasure...your data. Analogies aside, this is all clear and present danger—it is *real*, and should be enough to convince you to take strong measures to protect your network.

Often, the act of securing the network can also provide increased efficiency and productivity. For example, a proxy server can act to filter content, and can provide anonymity, but also saves time and bandwidth for commonly accessed data. A honeypot can trap an attacker, thus securing the network, but the secondary result is that network bandwidth is not gobbled up by the powerful attacker. However, the same act can have the opposite effect. For example, a NIDS that is installed to detect anomalies in packets can slow down the network if it is not a powerful enough model. For increased efficiency (and lower all-around cost), consider an all-in-one device such as a UTM, which includes functionality such as firewalling, IDS/IPS, AV, VPN, and DLP. Just make sure it has the core processing and memory required to keep up with the amount of data that will flow through your network.

If you can find the right balance of security and performance while employing your network security solution, it will be analogous to your network donning the aegis, acting as a powerful shield against network attacks from within and without.

Chapter Review Activities

Use the features in this section to study and review the topics in this chapter.

Review Key Topics

Review the most important topics in the chapter, noted with the Key Topic icon in the outer margin of the page. Table 8-2 lists a reference of these key topics and the page number on which each is found.



Table 8-2 Key Topics for Chapter 8

Description	Page Number
Diagram of a basic firewall	257
Types of firewalls	258
Back-to-back firewall/DMZ configuration	260
Types of proxies	263
Illustration of an HTTP proxy in action	264
Illustration of NIDS placement in a network	269
Summary of NIDS versus NIPS	271
	Diagram of a basic firewall Types of firewalls Back-to-back firewall/DMZ configuration Types of proxies Illustration of an HTTP proxy in action Illustration of NIDS placement in a network

Define Key Terms

Define the following key terms from this chapter, and check your answers in the glossary:

network perimeter, access control list, explicit allow, explicit deny, implicit deny, packet filtering, stateful packet inspection, application-level gateway, circuit-level gateway, application firewall, web application firewall, proxy server, IP proxy, HTTP proxy (web proxy), proxy auto-configuration (PAC), Internet content filter, web security gateway, honeypot, honeynet, data loss prevention (DLP), network intrusion detection system (NIDS), promiscuous mode, network intrusion prevention system (NIPS), false positive, false negative, unified threat management (UTM)

Complete the Real-World Scenarios

Complete the Real-World Scenarios found on the companion website (www.pearsonitcertification.com/title/9780789758996). You will find a PDF containing the scenario and questions, and also supporting videos and simulations.

Review Questions

Answer the following review questions. Check your answers with the correct answers that follow.

- 1. Which tool would you use if you want to view the contents of a packet?
 - A. TDR
 - B. Port scanner
 - C. Protocol analyzer
 - **D.** Loopback adapter
- 2. The honeypot concept is enticing to administrators because
 - **A.** It enables them to observe attacks.
 - **B.** It traps an attacker in a network.
 - C. It bounces attacks back at the attacker.
 - **D.** It traps a person physically between two locked doors.
- **3.** James has detected an intrusion in his company network. What should he check first?
 - **A.** DNS logs
 - **B.** Firewall logs
 - **C.** The Event Viewer
 - **D.** Performance logs
- **4.** Which of the following devices should you employ to protect your network? (Select the best answer.)
 - A. Protocol analyzer
 - **B.** Firewall
 - c. DMZ
 - **D.** Proxy server
- **5.** Which device's log file will show access control lists and who was allowed access and who wasn't?
 - A. Firewall
 - **B.** Smartphone
 - **C.** Performance Monitor
 - **D.** IP proxy

- **6.** Where are software firewalls usually located?
 - **A.** On routers
 - B. On servers
 - C. On clients
 - **D.** On every computer
- **7.** Where is the optimal place to have a proxy server?
 - **A.** In between two private networks
 - **B.** In between a private network and a public network
 - **C.** In between two public networks
 - **D.** On all of the servers
- **8.** A coworker has installed an SMTP server on the company firewall. What security principle does this violate?
 - A. Chain of custody
 - **B.** Use of a device as it was intended
 - **C.** Man trap
 - **D.** Use of multifunction network devices
- 9. You are working on a server and are busy implementing a network intrusion detection system on the network. You need to monitor the network traffic from the server. What mode should you configure the network adapter to work in?
 - A. Half-duplex mode
 - B. Full-duplex mode
 - **C.** Auto-configuration mode
 - **D.** Promiscuous mode
- **10.** Which of the following displays a single public IP address to the Internet while hiding a group of internal private IP addresses?
 - **A.** HTTP proxy
 - **B.** Protocol analyzer
 - **c.** IP proxy
 - **D.** SMTP proxy
 - E. PAC

11.	-	ur ISP blocks objectionable material, what device would you guess has implemented?
	A.	Proxy server
		Firewall
	C.	Internet content filter
	D.	NIDS
12.	Of th	ne following, which is a collection of servers that was set up to attract kers?
	A.	DMZ
	В.	Honeypot
	C.	Honeynet
	D.	VLAN
13.	Whi	ch of the following will detect malicious packets and discard them?
	A.	Proxy server
	В.	NIDS
	C.	NIPS
	D.	PAT
14.		ch of the following will an Internet filtering appliance analyze? (Select the best answers.)
	A.	Content
	В.	Certificates
	C.	Certificate revocation lists
	D.	URLs
15.		ch of the following devices would detect but not react to suspicious behav- n the network? (Select the most accurate answer.)
	A.	NIPS
	В.	Firewall
	C.	NIDS
	D.	HIDS

E. UTM

- **16.** One of the programmers in your organization complains that he can no longer transfer files to the FTP server. You check the network firewall and see that the proper FTP ports are open. What should you check next?
 - A. ACLs
 - B. NIDS
 - **c.** AV definitions
 - **D.** FTP permissions
- **17.** Which of the following is likely to be the last rule contained within the ACLs of a firewall?
 - **A.** Time of day restrictions
 - B. Explicit allow
 - **C.** IP allow any
 - **D.** Implicit deny
- **18.** Which of the following best describes an IPS?
 - **A.** A system that identifies attacks
 - **B.** A system that stops attacks in progress
 - **C.** A system that is designed to attract and trap attackers
 - **D.** A system that logs attacks for later analysis
- **19.** What is a device doing when it actively monitors data streams for malicious code?
 - **A.** Content inspection
 - B. URL filtering
 - C. Load balancing
 - **D.** NAT
- **20.** Allowing or denying traffic based on ports, protocols, addresses, or direction of data is an example of what?
 - **A.** Port security
 - B. Content inspection
 - C. Firewall rules
 - D. Honeynet

- **21.** Which of the following should a security administrator implement to limit web-based traffic that is based on the country of origin? (Select the three best answers.)
 - A. AV software
 - **B.** Proxy server
 - C. Spam filter
 - **D.** Load balancer
 - **E.** Firewall
 - F. URL filter
 - **G.** NIDS
- **22.** You have implemented a technology that enables you to review logs from computers located on the Internet. The information gathered is used to find out about new malware attacks. What have you implemented?
 - **A.** Honeynet
 - **B.** Protocol analyzer
 - C. Firewall
 - **D.** Proxy
- **23.** Which of the following is a layer 7 device used to prevent specific types of HTML tags from passing through to the client computer?
 - A. Router
 - B. Firewall
 - C. Content filter
 - **D.** NIDS
- **24.** Your boss has asked you to implement a solution that will monitor users and limit their access to external websites. Which of the following is the best solution?
 - A. NIDS
 - **B.** Proxy server
 - **C.** Block all traffic on port 80
 - D. Honeypot

- **25.** Which of the following firewall rules only denies DNS zone transfers?
 - A. deny IP any any
 - B. deny TCP any any port 53
 - C. deny UDP any any port 53
 - D. deny all dns packets

Answers and Explanations

- 1. C. A protocol analyzer has the capability to "drill" down through a packet and show the contents of that packet as they correspond to the OSI model. A TDR is a time-domain reflectometer, a tool used to locate faults in cabling. (I threw that one in for fun. It is a Network+ level concept, so you security people should know it!) A port scanner identifies open network ports on a computer or device; we'll discuss that more in Chapters 12 and 13. A loopback adapter is a device that can test a switch port or network adapter (depending on how it is used).
- **2. A.** By creating a honeypot, the administrator can monitor attacks without sustaining damage to a server or other computer. Don't confuse this with a honeynet (answer B), which is meant to attract and trap malicious attackers in an entirely false network. Answer C is not something that an administrator would normally do, and answer D is defining a man trap.
- 3. B. If there was an intrusion, James should check the firewall logs first. DNS logs in the Event Viewer and the performance logs will most likely not show intrusions to the company network. The best place to look first is the firewall logs.
- **4. B.** Install a firewall to protect the network. Protocol analyzers do not help to protect a network but are valuable as vulnerability assessment and monitoring tools. Although a DMZ and a proxy server could possibly help to protect a portion of the network to a certain extent, the best answer is firewall.
- 5. A. A firewall contains one or more access control lists (ACLs) defining who is enabled to access the network. The firewall can also show attempts at access and whether they succeeded or failed. A smartphone might list who called or e-mailed, but as of the writing of this book does not use ACLs. Performance Monitor analyzes the performance of a computer, and an IP proxy deals with network address translation, hiding many private IP addresses behind one public address. Although the function of an IP proxy is often built into a firewall, the best answer would be firewall.

- **6. C.** Software-based firewalls, such as Windows Firewall, are normally running on the client computers. Although a software-based firewall could also be run on a server, it is not as common. Also, a SOHO router might have a built-in firewall, but not all routers have firewalls.
- **7. B.** Proxy servers should normally be between the private network and the public network. This way they can act as a go-between for all the computers located on the private network. This applies especially to IP proxy servers but might also include HTTP proxy servers.
- 8. B. SMTP servers should not be installed on a company firewall. This is not the intention of a firewall device. The SMTP server should most likely be installed within a DMZ.
- **9. D.** To monitor the implementation of NIDS on the network, you should configure the network adapter to work in promiscuous mode; this forces the network adapter to pass all the traffic it receives to the processor, not just the frames that were addressed to that particular network adapter. The other three answers have to do with duplexing—whether the network adapter can send and receive simultaneously.
- **10. C.** An IP proxy displays a single public IP address to the Internet while hiding a group of internal private IP addresses. It sends data back and forth between the IP addresses by using network address translation (NAT). This functionality is usually built into SOHO routers and is one of the main functions of those routers. HTTP proxies store commonly accessed Internet information. Protocol analyzers enable the capture and viewing of network data. SMTP proxies act as a go-between for e-mail. PAC stands for proxy auto-config, a file built into web browsers that allows the browser to automatically connect to a proxy server.
- **11. C.** An Internet content filter, usually implemented as content-control software, can block objectionable material before it ever gets to the user. This is common in schools, government agencies, and many companies.
- **12. C.** A honeynet is a collection of servers set up to attract attackers. A honeypot is usually one computer or one server that has the same purpose. A DMZ is the demilitarized zone that is in between the LAN and the Internet. A VLAN is a virtual LAN.
- **13. C.** A NIPS, or network intrusion prevention system, detects and discards malicious packets. A NIDS only detects them and alerts the administrator. A proxy server acts as a go-between for clients sending data to systems on the Internet. PAT is port-based address translation.

- **14. A, B, and D.** Internet filtering appliances will analyze content, certificates, and URLs. However, certificate revocation lists will most likely not be analyzed. Remember that CRLs are published only periodically.
- 15. C. A NIDS, or network intrusion detection system, will detect suspicious behavior but most likely will not react to it. To prevent it and react to it, you would want a NIPS. Firewalls block certain types of traffic but by default do not check for suspicious behavior. HIDS is the host-based version of an IDS; it checks only the local computer, not the network. A UTM is an all-inclusive security product that will probably include an IDS or IPS—but you don't know which, so you can't assume that a UTM will function in the same manner as a NIDS.
- **16. A.** Access control lists can stop specific network traffic (such as FTP transfers) even if the appropriate ports are open. A NIDS will detect traffic and report on it but not prevent it. Antivirus definitions have no bearing on this scenario. If the programmer was able to connect to the FTP server, the password should not be an issue. FTP permissions might be an issue, but since you are working in the firewall, you should check the ACL first; then later you can check on the FTP permissions, passwords, and so on.
- 17. D. Implicit deny (block all) is often the last rule in a firewall; it is added automatically by the firewall, not by the user. Any rules that allow traffic will be before the implicit deny/block all on the list. Time of day restrictions will probably be stored elsewhere but otherwise would be before the implicit deny as well.
- **18. B.** An IPS (intrusion prevention system) is a system that prevents or stops attacks in progress. A system that only identifies attacks would be an IDS. A system designed to attract and trap attackers would be a honeypot. A system that logs attacks would also be an IDS or one of several other devices or servers.
- **19. A.** A device that is actively monitoring data streams for malicious code is inspecting the content. URL filtering is the inspection of the URL only (for example, https://www.comptia.org). Load balancing is the act of dividing up workload between multiple computers; we'll discuss that more in Chapter 16, "Redundancy and Disaster Recovery." NAT is network address translation, which is often accomplished by a firewall or IP proxy.
- **20. C.** Firewall rules (ACLs) are generated to allow or deny traffic. They can be based on ports, protocols, IP addresses, or which way the data is headed. Port security deals more with switches and the restriction of MAC addresses that

- are allowed to access particular physical ports. Content inspection is the filtering of web content, checking for inappropriate or malicious material. A honeynet is a group of computers or other systems designed to attract and trap an attacker.
- **21. B, E, and F.** The security administrator should implement a proxy server, a firewall, and/or a URL filter. These can all act as tools to reduce or limit the amount of traffic based on a specific country. AV software checks for, and quarantines, malware. Spam filters will reduce the amount of spam that an e-mail address or entire e-mail server receives. A load balancer spreads out the network load to various switches, routers, and servers. A NIDS is used to detect anomalies in network traffic.
- **22. A.** A honeynet has been employed. This is a group of computers on the Internet, or on a DMZ (and sometimes on the LAN), that is used to trap attackers and analyze their attack methods, whether they are network attacks or malware attempts. A protocol analyzer captures packets on a specific computer in order to analyze them but doesn't capture logs per se. A firewall is used to block network attacks but not malware. A proxy is used to cache websites and act as a filter for clients.
- **23. C.** A content filter is an application layer (layer 7) device that is used to prevent undesired HTML tags, URLs, certificates, and so on, from passing through to the client computers. A router is used to connect IP networks. A firewall blocks network attacks. A NIDS is used to detect anomalous traffic.
- **24. B.** You should implement a proxy server. This can limit access to specific websites, and monitor who goes to which websites. Also, it can often filter various HTML and website content. A NIDS is used to report potentially unwanted data traffic that is found on the network. Blocking all traffic on port 80 is something you would accomplish at a firewall, but that would stop all users from accessing any websites that use inbound port 80 (the great majority of them!). A honeypot is a group of computers used to lure attackers in and trap them for later analysis.
- **25. B.** The firewall rule listed that only denies DNS zone transfers is deny TCP any any port 53. As mentioned in Chapter 7, "Networking Protocols and Threats," DNS uses port 53, and DNS zone transfers specifically use TCP. This rule will apply to any computer's IP address initiating zone transfers on the inbound and outbound sides. If you configured the rule for UDP, other desired DNS functionality would be lost. Denying IP in general would have additional unwanted results. When creating a firewall rule (or ACL), you need to be very specific so that you do not filter out desired traffic.



Index

Numbers	knowledge factors, 322
3-leg perimeter DMZ (Demilitarized	LDAP, 333, 344 LEAP, 332
Zones), 183 3DES (Data Encryption Standard), 486, 489	localized authentication, 329-337, 344 MFA, 327
10 tape rotation backup scheme, 565 802.1X, 344 authentication procedure, 331 connection components, 331 EAP, 330-332	MS-CHAP, 338 multifactor authentication, 337, 589 mutual authentication, 334 networks, 72 nonces, 235 PAM, Kerberos, 336 PEAP, 330-332
AAA (Accounting, Authentication, Authorization) accounting, 6, 221 authentication, 5-7, 327 captive portals, 337 CHAP, 338-339, 345 cloud security, 195 context-aware authentication, 328	physical security, 321 possession factors, 322 RADIUS, 221, 343-345 reduced sign-ons, 328 remote authentication, 337-345 Remote Desktop Services, 336-337 servers, 72, 331 SSO, 328-329 TACACS+, 220, 343-345
deauthentication attacks. See Wi-Fi, disassociation attacks definition, 321 Diameter port associations, 221 EAP, 330-332 extranets, 185 HMAC, 499 identification, 321 inherence factors, 322 intranets, 185 Kerheros, 220, 334-336, 344	web of trust, 529 authorization, 5 biometric readers, 326-327, 345 definition, 321 Diameter port associations, 221 FIM, 328 fingerprint readers/scanners, 326 RADIUS port associations, 221 ABAC (Attribute-Based Access Control), 365-366

accepting	SACL, 372
cookies, 136	user access recertification, 374
risk, 398	policies
access (unauthorized), 6	Account Lockout Threshold Policy, 382
access control	Default Domain Policy, 379
ABAC, 365-366	passwords, 379-383
ACL, permissions, 371	RBAC, 364-366
Administrator accounts, 378	SACL, 372
Bell-LaPadula, 364	separation of duties, 368
Biba, 364	UAC, 383-384
CAPTCHA, 383	users, 369
centralized access control, 366	access recertification, 374
Clark-Wilson, 364	Account Expiration dates, 370
Ctrl+Alt+Del at logon, 379	ADUC, 369
DAC, 361-365	multiple user accounts, 371
DACL, 372	passwords, 376-377
decentralized access control, 366	time-of-day restrictions, 370
files/folders	usernames, 376-377
copying, 376	Account Expiration dates, 370
moving, 376	Account Lockout Threshold Policy, 382
groups, 371	accounting
guest accounts, 378	AAA, 6
implicit deny, 366	Diameter, port associations with, 221
job rotation, 368	RADIUS, port associations with, 221
least privilege, 367	ACK packets
MAC, 366	SYN floods, 227
data labeling, 363	TCP/IP hijacking, 232
lattice-based access control, 364	ACL (Access Control Lists)
rule-based access control, 364	DACL, 372
mobile devices, 75	firewall rules, 258
passwords, 376-378	permissions, 371
permissions	routers, 179
ACL, 371	SACL, 372
DACL, 372	active interception, malware delivery, 28
inheritance, 374-375	active reconnaissance (security analysis),
Linux file permissions, 373	403
NTFS permissions, 372, 376	ActiveX controls, 137
privilege creep, 374	acts (legislative policies), 616-617
propagating, 375	ad blocking, browser security, 135

ad filtering, 58	air gaps, 600-601	
ad hoc networks, WAP, 299-300	aisles (HVAC), facilities security, 597	
adapters (network)	ALE (Annualized Loss Expectancy),	
multiple network adapters, 559	quantitative risk assessment, 400-401	
redundancy planning, 558-559	alerts, performance baselining, 440	
adaptive frequency hopping, 306	ALG (Application-Level Gateways), 259	
add-ons	algorithms	
ActiveX controls, 137	3DES, 486, 489	
malicious add-ons, 138	AES, 482, 487-489	
managing, 138	asymmetric algorithms, 483	
addresses (email), preventing/	Diffie-Hellman key exchange, 491	
troubleshooting spam, 40	RSA, 490	
administration	Blowfish, 489	
account passwords, 378	CBC, 482	
centrally administered management systems,	ciphers, 480	
92	DEA, 486	
CVE, 200-201	defining, 480	
guest accounts, passwords, 378	DES, 486, 489	
HIDS, 57	ECC, 492-493	
offboarding, 76	ECDHE, 492	
onboarding, 76	genetic algorithms, 496	
removable media controls, 63	HMAC, 499	
rootkits, 24	IDEA, 486	
Alureon rootkits, 26	MD5, 498	
definition of, 26	password hashing	
Evil Maid Attack, 26	birthday attacks, 503	
preventing/troubleshooting, 41	key stretching, 504	
security plans, 7	LANMAN hashing, 500-501	
administration interface (WAP), 295-296	NTLM hashing, 501-502	
ADUC (Active Directory Users and	NTLMv2 hashing, 502	
Computers), 369	pass the hash attacks, 502-503	
adware, 23	RC	
AES (Advanced Encryption Standard), 64, 298, 482, 487-489	RC4, 488-489	
agents, SNMP, 444	RC5, 489	
aggregation switches, 177	RC6, 489	
agile model (SDLC), 146	RIPEMD, 499	
agreements, copies of (DRP), 570	RSA, 490	
AH (Authentication Headers), IPsec, 534	SHA, 498-499	
111 (Liumentication Headers), 11 see, 337	symmetric algorithms, 481-482	

3DES, 486	anti-spyware, 35-37
AES, 487-489	antivirus software
Blowfish, 489	preventing/troubleshooting
DEA, 486	Trojans, 35
DES, 486, 489	viruses, 31, 34
IDEA, 486	worms, 35
RC, 488-489	Safe Mode, 34
Threefish, 489	anycast IPv6 addresses, 181
Twofish, 489	AP (Access Points)
Threefish, 489	Bluetooth AP, 306
Twofish, 489	evil twins, 297
all-in-one security appliances, 266	isolating, WAP, 303
altered host files, 237, 241	Rogue AP, 296
alternative controls. <i>See</i> compensating controls	WAP, wireless network security ad hoc networks, 299-300
Alureon rootkits, 24-26	administration interface, 295-296
always-on VPN (Virtual Private Network),	AP isolation, 303
342	brute-force attacks, 299, 305
analytical monitoring tools	encryption, 297-299, 303
Computer Management, 445	evil twins, 297
keyloggers, 447	firewalls, 302
net file command, 446	MAC filtering, 302
netstat command, 446	placement of, 300
openfiles command, 445	PSK, 298
static and dynamic analytical tools, 447	rogue AP, 296
analyzing	SSID, 296
data, incident response procedures, 631	VPN, 300
passwords, 417-420	wireless point-to-multipoint layouts, 301
protocols, 415	WLAN controllers, 303
risk, IT security frameworks, 635	WPS, 299
security, active/passive reconnaissance, 402-403	WLAN AP, 306
Angry IP Scanner, 414	Apache servers, 201
anomaly-based monitoring, 436-437	application-aware devices, 269
ANT sensors (HVAC), facilities security,	Application layer (OSI model), 174
598	applications (apps)
anti-malware	arbitrary code execution, 155
software, 8	back office applications, securing, 143
updates, 108	backdoor attacks, 22, 29, 153, 159
	backdoors, 288-289

backward compatibility, 91	passwords, 147
blacklisting, 73, 92	patches, 148
buffer overflows, 153, 159	permissions, 147
code injections, 156-159	principle of defense in depth, 147
containerization, 112	principle of least privilege, 147
directory traversals, 158-159	quality assurance policies, 147
DLL injections, 158	SDLC, 145-148
encryption, 71, 78	secure code review, 146
Excel, securing, 143	secure coding concepts, 144
firewalls, 261	testing methods, 149-152
geotagging, 74	threat modeling, 147
HTTPS connection, 71-72	trusting user input, 147
immutable systems, 146	vulnerabilities/attacks, 153-159
input validation, 150-151	proxies, 264
integer overflows, 154	RCE, 155, 159
key management, 72	removing, 90-91
LDAP injections, 157	security
logs, 452	back office applications, 143
memory leaks, 154	DevOps, 146-148
MMS attacks, 73	encryption, 71, 78
mobile apps, security, 143	Excel, 143
network authentication, 72	firewalls, 261
NoSQL injections, 157	mobile apps, 143
null pointer dereferences, 154	network authentication, 72
OS hardening, 90-92	Outlook, 143
Outlook, securing, 143	patch management, 142
patch management, 142	policy implementation, 140
privilege escalation, 287-288	SDLC, 145-148
programming	secure coding concepts, 144
ASLR, 155	server authentication, 72
authenticity, 148	UAC, 140
CIA triad, 146	Word, 143
code checking, 148	server authentication, 72
code signing, 148	service ports, 219
DevOps, 146-148	SMS attacks, 73
error-handling, 148	SQL injections, 156
integrity, 148	transitive trust, 72
minimizing attack surface area, 147	uninstalling, preventing/troubleshooting
obfuscation, 148	spyware, 36

unnecessary applications, removing, 90-91	IT security frameworks, 635
user input, 147	managing vulnerabilities, 405-410
whitelisting, 73, 92	network mapping, 411-412
Word, securing, 143	network sniffers, 415-417
XML injections, 157	OVAL, 408-409
XSRF, 156, 159	password analysis, 417-420
XSS, 156, 159	penetration testing, 407-408
zero day attacks, 158-159	vulnerability scanning, 412-414
APT (Advanced Persistent Threats), 11, 22	asymmetric algorithms, 483
arbitrary code execution, 155	Diffie-Hellman key exchange, 491
archive.org, 202	RSA, 490
armored viruses, 21	attack guards, 227
ARO (Annualized Rate of Occurrence),	attack surface, reducing, 94, 147
quantitative risk assessment, 400-401	attack vectors, malware delivery, 26
ARP poisoning, 238, 241	attacks/vulnerabilities, programming
ARP spoofing, 177	arbitrary code execution, 155
ASLR (Address Space Layout	backdoor attacks, 22, 29, 153, 159
Randomization), 155	buffer overflows, 153, 159
assessing	code injections, 156-159
impact, 399	directory traversals, 158-159
risk	DLL injections, 158
definition, 397-398	integer overflows, 154
impact assessment, 399	LDAP injections, 157
qualitative risk management, 399, 402	memory leaks, 154
qualitative risk mitigation, 400	NoSQL injections, 157
quantitative risk management, 400-402	null pointer dereferences, 154
residual risk, 398	RCE, 155, 159
risk acceptance, 398	SQL injections, 156
risk avoidance, 398	XML injections, 157
risk management, 397-399	XSRF, 156, 159
risk reduction, 398	XSS, 156, 159
risk registers, 399	zero day attacks, 158-159
risk transference, 398	attestation, BIOS, 62
security analysis, 402-403	auditing
security controls, 404-405	audit trails, 451
vulnerabilities, 406, 410	computer security audits, 448
defining vulnerabilities, 396	files, 448-450
general vulnerabilities/basic prevention methods table, 409-410	independent security auditors, 448

logging	knowledge factors, 322
application logs, 452	LDAP, 333-344
audit trails, 451	LEAP, 332
DFS Replication logs, 452	localized authentication, 329
DNS Server logs, 452	802.1X, 330-332, 344
file maintenance/security, 455-457	Kerberos, 334-336, 344
firewall logs, 453	LDAP, 333, 344
Syslog, 454-455	mutual authentication, 334
system logs, 452	Remote Desktop Services, 336-337
viewing security events, 450	MFA, 327
manual auditing, 448	MS-CHAP, 338
monitoring and, 434	multifactor authentication, 337, 589
SIEM, 460	mutual authentication, 334
system security settings, 457-460	networks, 72
AUP (Acceptable Use Policies), 618, 622	nonces, 235
authentication, 7, 327	PAM, Kerberos, 336
AAA, 5	PEAP, 330-332
captive portals, 337	physical security, 321
CHAP, 345	possession factors, 322
MS-CHAP, 338	RADIUS
RAS authentication, 338-339	port associations with, 221
cloud security, 195	RADIUS federation, 343-345
context-aware authentication, 328	reduced sign-ons, 328
deauthentication attacks. See Wi-Fi,	remote authentication
disassociation attacks	RADIUS, 343-345
definition, 321	RAS, 337-340, 344
Diameter, port associations with, 221	TACACS+, 343-345
EAP	VPN, 340-342
EAP-FAST, 332	Remote Desktop Services, 336-337
EAP-MD5, 332	servers, 72, 331
EAP-TLS, 332	SSO, 328-329
EAP-TTLS, 332	TACACS+, 220, 343-345
LEAP, 332	web of trust, 529
PEAP, 330-332	authenticators (802.1X), 331
extranets, 185	authenticity, programming security, 148
HMAC, 499	authorization
identification, 321	AAA, 5
inherence factors, 322	biometric readers, 326-327, 345
intranets, 185	definition, 321
Kerberos, 220, 334-336, 344	

Diameter, port associations with, 221	DRP, 569-570
FIM, 328	fire, 567
fingerprint readers/scanners, 326	flood, 568
RADIUS, port associations with, 221	loss of building, 568
automated monitoring, 435	power loss (long-term), 568
automated systems, war-dialing, 587	theft/malicious attacks, 568
automatically updating browsers, 128	generators
automating cyber-crime. See crimeware	considerations for selecting, 554
availability	types of, 553
CIA triad, 5, 146	hard disks, 107
VoIP, 191	redundancy planning
avoiding risk, 398	backup generators, 553-554
awareness training, 7, 621-622	battery backups, 552
_	data, 555-558
В	employees, 562
back office applications, securing, 143	fail-closed, 549
Back Orifice backdoor attacks, 22, 29	fail-open, 549
back-to-back firewall/DMZ configurations,	failover redundancy, 548
259	networks, 558-561
back-to-back perimeter networks, 184	power supplies, 549-551
backdoors	single points of failure, 547-548
backdoor attacks, 22, 29, 153, 159	standby generators, 553
malware delivery, 29	succession planning, 562
RAT, 29	websites, 561
wired network/device security, 288-289	unsavable computers, malware, 40
backups, 8	backward compatibility, 91
battery backups, 552	badware, 37
data, 557	baiting, social engineering attacks, 589-591
10 tape rotation backup scheme, 565	banner grabbing, 414
differential data backups, 563-565	baselining, 105
disaster recovery, 562-566	alerts, 440
full data backups, 563	baseline reporting, 438
grandfather-father-son backup scheme, 565	Performance Monitor, 439
incremental data backups, 563-564	standard loads, 438
snapshot backups, 566	System Monitor, 440
Towers of Hanoi backup scheme, 566	battery backups, 552
disaster recovery	battery-inverter generators, 554
data backups, 562-566	BCC (Blind Carbon Copy), preventing/
drills/exercises, 570	troubleshooting spam, 40

BCP (Business Continuity Plans), 569	Bluetooth
behavior-based monitoring, 436-437	adaptive frequency hopping, 306
Bell-LaPadula access control model, 364	AP, 306
BER (Basic Encoding Rules) format,	bluejacking, 69, 306
certificates, 524	bluesnarfing, 69, 306-307
BIA (Business Impact Analysis), BCP, 569	frequency hopping, 306
Biba access control model, 364	NFC, 306
biometric readers, physical security,	boot order, BIOS, 61
326-327, 345	boot sector viruses, 20, 34
BIOS (Basic Input/Output System)	botnets
attestation, 62	malware delivery, 28
boot order, 61	mobile devices, 68, 77
external ports, disabling, 61	ZeroAccess botnet, 28
flashing, 60	bots, 22
measured boot option, 62	BPA (Business Partner Agreements),
passwords, 60	623-624
root of trust, 62	bridges, 178
secure boot option, 61	broadcast storms, 441
updates, 108	brownouts (power supplies), 550
birthday attacks, 503	browsers
bit torrents, malware delivery, 27	automatically updating, 128
BitLocker, disk encryption, 64-65	choosing, 127-128
black book phone number encryption,	company requirements, 128
477-480	functionality, 129
black-box testing, 149	HTTP connections, 71
black hats, 9	HTTPS connections, 71-72
Blackhole exploit kits, 27	MITB attacks, 233-234, 240
blackhole lists, 230	OS, determining, 128
blackholes, 230	PAC files, 263
blacklists	pop-up blockers, 53, 57-59
applications, 92	preventing/troubleshooting spyware, 35
OS hardening, 92	recommendations, 127-128
preventing/troubleshooting spam, 40	security, 129
blackouts (power supplies), 550	ad-blocking, 135
blind hijacking, 233	add-ons, 137-138
block ciphers, 482, 489	advanced security settings, 138-139
blocking cookies, 136	content filtering, 133-134
Blowfish, 489	cookies, 136-137
blue hats, 10	LSO, 137

OCSP, 528

mobile devices, 135	social engineering and, 527
passwords, 139	validating certificates, 525
policy implementation, 129, 131	verifying certificates with RA, 527
pop-up blocking, 135	VeriSign certificates, 72, 525
proxy servers, 133-134	web of trust, 529
security zones, 135	cable loops, switches, 177
temporary files, 138	cabling
updates, 135	coaxial cabling, 290-292
user training, 133	data emanation, 292-294
updates, 128, 135	fiber-optic cabling, 290, 294
vulnerabilities/fixes, 128	interference
brute-force attacks	crosstalk, 291-292
password cracking, 419	EMI, 290
WAP, 299, 305	RFI, 291
buffer overflows, 153, 159	PDS, 295
buildings	STP cabling, 292, 599
loss of (disaster recovery), 568	twisted-pair cabling, 290
security	crosstalk, 291-292
fire suppression, 594-596	wiretapping, 293
HVAC, 597-600	UTP cabling, 292
shielding, 598-600	wired network/device security, 290-295
vehicles, 600-601	wiretapping, 293-294
butt sets, wiretapping, 293	wiring closets, 294
BYOD (Bring Your Own Device), mobile device security, 74-78	CAC (Common Access Cards). See smart cards
_	caching proxies, 263-264
<u>C</u>	Caesar Cipher, 478
CA (Certificate Authorities)	Cain & Abel, password cracking, 417-418
chain of trust, 528	California SB 1386, 617
CRL, 527	CallManager, privilege escalation, 288
CSR, 525	CAM (Content Addressable Memory)
horizontal organization, 528	tables, MAC flooding, 176
key escrow, 528	Camtasia 9, 91
key recovery agents, 528	Camtasia Studio 8, 91
mapping certificates, 527	CAN (Controller Area Networks), vehicles
pinning certificates, 526-527	and facilities security, 600
revoking certificates	CAPTCHA (Completely Automated Public
CRL, 527	Turing test to tell Computers and Humans Apart), 383

captive portals, 337	mapping, 527
capturing	pinning, 526-527
network traffic, incident response proce-	PKI, 522-525, 528
dures, 631	revoking, 527-528
packets, 415, 440	validation, 525
screenshots, incident response procedures,	verifying with RA, 527
631	VeriSign certificates, 72, 525
system images, incident response proce-	web of trust, 529
dures, 630	post-certification process, 655
video, incident response procedures, 631	public key cryptography, 484
cardkey systems, 324	chain of custody (evidence collection), 629
carrier unlocking, mobile devices, 69	change management policies, 619, 622
CASB (Cloud Access Security Brokers), 197	CHAP (Challenge-Handshake
	Authentication Protocol), 345
CBC (Cipher Block Chaining), 482 CBC-MAC (Cipher Block Chaining	MS-CHAP, 338
Message Authentication Code) protocol,	PPTP and, 533
298	RAS authentication, 338-339
CCI (Co-Channel Interference). See cross-	session theft, 232
talk	cheat sheets, exam preparation, 649-650
CCMP (Counter Mode with Cipher Block	checkpoints, VM disk files, 114
Chaining Message Authentication Code	Christmas Tree attacks, 228
Protocol), 298	chromatic dispersion, 294
CCTV (Closed-Circuit Television), 323	CIA triad, 4
cell phones. See mobile devices	availability, 5
cellular networks, 308	confidentiality, 5
centralized access control, 366	integrity, 5
centrally administered management	secure code review, 146
systems, 92	CIDR (Classless Interdomain Routing),
CER (Canonical Encoding Rules) format,	187
certificates, 524	cipher locks, 324
CER (Crossover Error Rates), biometric	ciphers
readers, 326 certificates	algorithms as, 480
	block ciphers, 482, 489
digital certificates	Caesar Cipher, 478
CA, 525	defining, 480
chain of trust, 523, 528	RC
CRL, 527	RC4, 488-489
CSR, 525	RC5, 489
key escrow, 528	RC6, 489
key recovery agents, 528	

stream ciphers, 482	FTP servers, 202-203
one-time pads, 493-494	network controllers, 199
RC4, 488-489	web servers, 200-202
Vernam ciphers. See one-time pads	services, 197
circuit-level gateways, 259	social media and, 197
Cisco routers, 178	XaaS, 194
Clark-Wilson access control model, 364	clusters, 561
clean desk policy, 592	cluster tips, 626
clearing (data removal), 626	data remanence, 626
clear-text passwords, 443	failover clusters, 560
CLI (Command-Line Interface), closing	load-balancing clusters, 560
open ports, 224	coaxial cabling, 290-292
clickjacking, 233	code checking, programming security, 148
client-side attacks, 236	code injections, 159
closets (wiring), 294	DLL injections, 158
cloud computing	LDAP injections, 157
community clouds, 194	NoSQL injections, 157
CSP, 194	SQL injections, 156
definition, 192	XML injections, 157
DLP systems, 59	XSRF, 156
hybrid clouds, 194	XSS, 156
IaaS, 193	code signing, programming security, 148
MaaS, 194	coding
P2P networks and, 198	ASLR, 155
PaaS, 193	authenticity, 148
private clouds, 194	CIA triad, 146
public clouds, 194	code checking, 148
SaaS, 193	code signing, 148
SECaaS, 193	DevOps, 146-148
security	error-handling, 148
authentication, 195	integrity, 148
CASB, 197	minimizing attack surface area, 147
data access security, 196	obfuscation, 148
encryption, 196	passwords, 147
passwords, 195	patches, 148
programming standardization, 196	permissions, 147
server defense	principle of defense in depth, 147
email servers, 199-200	principle of least privilege, 147
file servers, 198-199	quality assurance policies, 147

SDLC	XSS, 156, 159
agile model, 146	zero day attacks, 158-159
principles of, 146-148	cold and hot aisles (HVAC), facilities secu-
V-shaped model, 145	rity, 597
waterfall model, 145	cold sites, 561
secure code review, 146	collecting/preserving evidence (incident
secure coding concepts, 144	response procedures), 629, 632-633
testing methods	collisions, MD5, 498
black-box testing, 149	command-line scripting, network attacks,
compile-time errors, 150	235
dynamic code analysis, 152	community clouds, 194
fuzz testing, 152	company policies
gray-box testing, 149	data sensitivity
input validation, 150-151	classifying data, 615
penetration tests, 149	DHE, 616
runtime errors, 150	legislative policies, 616-617
sandboxes, 149	equipment recycling/donation policies, ISA,
SEH, 150	625
static code analysis, 151-152	example of, 614-615
stress testing, 149	personal security policies, 617
white-box testing, 149	AUP, 618, 622
threat modeling, 147	awareness training, 621-622
trusting user input, 147	change management policies, 619, 622
vulnerabilities/attacks	due care policies, 621-623
arbitrary code execution, 155	due diligence, infrastructure security, 621-623
backdoor attacks, 22, 29, 153, 159	due process policies, 621-623
buffer overflows, 153, 159	mandatory vacations, 620-622
code injections, 156-159	offboarding, 620
directory traversals, 158-159	onboarding, 620, 623
DLL injections, 158	privacy policies, 618
integer overflows, 154	separation of duties/job rotation policies,
LDAP injections, 157	619, 622
memory leaks, 154	user education, 621-622
NoSQL injections, 157	vendor policies, 623
null pointer dereferences, 154	BPA, 623-624
RCE, 155, 159	ISA, 624
SQL injections, 156	MoU, 624
XML injections, 157	SLA, 623-624
XSRF, 156, 159	

compatibility (backward), 91	contracts
compensating controls, 405	BPA, 623-624
compile-time errors, 150	ISA, 624
compliance	MoU, 624
GRC, 617	SLA, 623-624
licensing compliance violations, 632	cookies
CompTIA exams	accepting/blocking, 136
exam preparation checklist, 647-650	definition of, 136
grading scale, 647	Flash cookies. See LSO
post-certification process, 655	persistent cookies, 136
registration, 650	privacy alerts, 136
taking exams, 651-654	session hijacking, 137
Computer Management, 445	session theft, 232
computers	tracking cookies, 137
maintaining, 108-109	XSS, 137
security audits, 448	COOP (Continuity of Operations Plan).
confidence tricks (cons), social engineer-	See BCP
ing, 588	COPE (Corporate Owned, Personally
confidential information, classifying (data	Enabled) mobile devices, security, 74
sensitivity), 615	copying files/folders, 376
confidentiality (CIA triad), 5, 146	corrective controls, 405
configuration baselines, 105	cracking passwords, 417-420
configuring	crashes. See system failure
managing configurations, 102	crimeware, 27. See also malware
PAC files, 263	critical systems/data, hierarchical lists of
routers, secure configurations, 178	(DRP), 570
conserving hard disk space, 91	critical updates, 98
console (WAP). See administration	CRL (Certificate Revocation Lists), 527
interface	cross-site scripting. See XSS
consolidating services, 144	crosstalk, cabling, 291-292
contacts, DRP, 569	cryptanalysis attacks (password cracking
containerization (applications), 112	method), 419
containment phase (incident response	cryptography. See also encryption
procedures), 628	asymmetric key algorithms, 483
content filtering, 58	black book phone number encryption,
browsers, 133-134	477-480
Internet, 265	Caesar Cipher, 478
routers, 179	ciphers
context-aware authentication, 328	algorithms as, 480
contingency planning. See BCP; ITCP	block ciphers, 482, 489

defining, 480	D
stream ciphers, 482	PAG (P)
defining, 477, 480	DAC (Discretionary Access Control), 361-365
ECC, 492-493	DACL (Discretionary Access Control
ECDHE, 492	Lists), 372
hash functions	damage/loss control (incident response
HMAC, 499	procedures), 630
MD5, 498	Darkleech, 201
RIPEMD, 499	darknet, 198
SHA, 498-499	data access security, cloud security, 196
keys	data analysis, incident response proce-
defining, 480-481	dures, 631
DEK, 488	data at rest, defining, 477
Diffie-Hellman key exchange, 484, 491	data backups, 8, 557
KEK, 488	10 tape rotation backup scheme, 565
key stretching, 504	differential data backups, 563-565
managing, 484-485	disaster recovery, 562
MEK, 488	10 tape rotation backup scheme, 565
PKI, 521-528	differential data backups, 563-565
private key cryptography, 481	full data backups, 563
public key cryptography, 481-484	grandfather-father-son backup scheme, 565
quantum cryptography, 493	incremental data backups, 563-564
steganography, defining, 485	snapshot backups, 566
symmetric key algorithms, 481-482	Towers of Hanoi backup scheme, 566
CryptoLocker, 23, 26	full data backups, 563
cryptoprocessors. See HSM	grandfather-father-son backup scheme, 565
CSO (Chief Security Officers), disaster	incremental data backups, 563-564
recovery planning, 570	snapshot backups, 566
CSP (Cloud Service Providers), 194	Towers of Hanoi backup scheme, 566
CSR (Certificate Signing Requests), 525	data centers, mantraps, 589
CSU (Channel Service Units), 179	data disclosure acts, 616-617
Ctrl+Alt+Del at logon, 379	data emanation, 292-294
custody, chain of (evidence collection), 629	data encryption, 8, 476
CVE (Common Vulnerabilities and	3DES, 486, 489
Exposures), 200-201	AES, 482, 487-489
cyber-crime, automating. See crimeware	asymmetric algorithms, 483
cyber-criminals, 11	Blowfish, 489
CYOD (Choose Your Own Device), mobile device security, 74	CBC, 482
device security, 14	

algorithms as, 480 pass the hash attacks, 502-503	
block ciphers, 482, 489 PGP, 494-495	
defining, 480 PKI	
stream ciphers, 482 CA, 525-528	
cryptography certificates, 522-524, 528	
black book phone number encryption, defining, 521	
477-480 IPsec, 534-535	
Caesar Cipher, 478 L2TP, 534	
defining, 477, 480 PPTP, 533	
hash functions, 498-499 S/MIME, 530-531	
quantum cryptography, 493 SSH, 532-533	
data at rest, defining, 477 SSL/TLS, 531-532	
data in transit, defining, 477 PRNG, 495	
data in use, defining, 477 RC	
DEA, 486 <i>RC4</i> , 488-489	
defining, 480 RC5, 489	
DES, 486, 489 RC6, 489	
Diffie-Hellman key exchange, 484, 491-492 RSA, 490	
ECB, block ciphers, 482 steganography, defining, 485	
ECC, 492-493 symmetric algorithms, 481-482	
ECDHE, 492 Threefish, 489	
IDEA, 486 Twofish, 489	
keys web of trust, 529	
defining, 480-481 data exfiltration, 378	
DEK, 488 data handling (DHE), sensitive data, 6	16
Diffie-Hellman key exchange, 484, 491 data in transit, defining, 477	
KEK, 488 data in use, defining, 477	
key stretching, 504 data labeling, MAC, 363	
managing, 484-485 Data Link layer (OSI model), 174	
MEK, 488 data redundancy, RAID	
<i>PKI</i> , <i>521-528</i> RAID 0, 555	
private key cryptography, 481 RAID 0+1, 556	
public key cryptography, 481-484 RAID 1, 556-557	
one-time pads, 493-494 RAID 5, 556-557	
password hashing RAID 6, 556-558	
birthday attacks, 503 RAID 10, 556	
key stretching, 504 data remanence, 8, 626	
LANMAN hashing, 500-501 data removal, 8	
NTLM hashing, 501-502	

clearing, 626	FTP servers, 26
destroying storage media (physical data	instant messaging, 26
removal), 627	keyloggers, 27
purging, 626	logic bombs, 29
data sensitivity	media-based delivery, 27
classifying data, 615	memory cards, 27
data handling (DHE), 616	optical discs, 27
legislative policies, 616-617	P2P networks, 27
data storage segmentation, mobile devices,	privilege escalation, 29
75	smartphones, 27
data validation. See input validation	software, 26
databases (relational)	threat vectors, 26
normalization, 157	time bombs, 29
RDBMS, 156-157	typosquatting, 27
DDoS (Distributed Denial-of-Service)	URL hijacking, 27
attacks, 229-230, 240	USB flash drives, 27
DEA (Data Encryption Algorithm), 486	user error, 27
deauthentication attacks (Wi-Fi).	websites, 27
See disassociation attacks (Wi-Fi)	zip files, 26
decentralized access control, 366	zombies, 28
default accounts, wired network/device	DER (Distinguished Encoding Rules)
security, 286	format, certificates, 524
Default Domain Policy, 379	DES (Data Encryption Standard), 486, 489
defense in depth, 9, 147	designing networks
defragmenting hard disks, 107	back-to-back perimeter networks, 184
DEK (Data Encryption Keys), 488	bridges, 178
deleting data	cellular networks, 308
clearing, 626	cloud computing
destroying storage media (physical data removal), 627	community clouds, 194
purging, 626	CSP, 194
delivery systems (malware)	definition, 192
active interception, 28	hybrid clouds, 194
attack vectors, 26	IaaS, 193
backdoors, 29	MaaS, 194
	P2P networks and, 198
bit torrents, 27 botnets, 28	PaaS, 193
	private clouds, 194
Easter eggs, 30 email, 26	public clouds, 194
email, 20 exploit kits, 27	SaaS, 193
expiral kits //	,

SECaaS, 193	closing open ports, 224
security, 195-203	dynamic ports, 218
services, 197	FTP servers, 223
social media and, 197	inbound ports, 219
XaaS, 194	IP addresses and, 222
CSU, 179	outbound ports, 219
DMZ	port zero security, 224
3-leg perimeter DMZ, 183	private ports, 218
back-to-back perimeter networks, 184	ranges, 218
documenting network design, 309	registered ports, 218
DSU, 179	scanning for open ports, 223
extranets, 184-185	TCP, 217-221
firewalls, back-to-back perimeter networks,	TCP reset attacks, 225
184	UDP, 217-221
Internet, 183	unnecessary ports, 224
intranets, 184-185	well-known ports, 218
IP addresses, ports and, 222	protocols and port associations
LAN	associated protocols table, 219-221
routers, 178	Diameter, 221
VLAN, 188-189	DNS, 220
WAN versus, 182	FCIP, 221
modems, 190-191	FTP, 219, 225
NAC, 185-186	HTTP, 220
NAT	IMAP, 220
firewall effect, 180	iSCSI, 221
IPv4 addresses, 180-182	Kerberos, 220
IPv6 addresses, 181-182	L2TP, 221
private IPv4 addresses, 180	LDAP, 221
private IPv6 addresses, 181-182	Ms-sql-s, 221
public IPv4 addresses, 180	NetBIOS, 220
static NAT, 180	NNTP, 220
OSI model, 173	POP3, 220
layers of, 174	PPTP, 221
TCP/IP model versus, 175	RADIUS, 221
PAT, IPv4 addresses, 180	RDP, 221
PBX equipment, 191	RPC, 220
ports	RTP, 222
application service ports, 219	SMB, 221
associated protocols table, 219-221	

SMTP, 220	WAN
SNMP, 220	LAN versus, 183
SNMPTRAP, 220	routers, 178
SSH, 219	wired network/device security, 285
Syslog, 221	backdoors, 288-289
TACACS+, 220	cabling, 290-295
Telnet, 220	default accounts, 286
TFTP, 220	network attacks, 289
routers	passwords, 286-287
ACL, 179	privilege escalation, 287-288
Cisco routers, 178	remote ports, 289
content filtering, 179	Telnet, 289
firewalls, 178	wireless network security
IPS, 179	Bluetooth, 306-307
secure configurations, 178	cellular networks, 308
secure VPN connectivity, 179	documenting network design, 309
SOHO routers, 178-179	geofences, 308
SATCOM, 308	GPS, 308
subnetting, 186-187	NFC, 306-307
switches, 175	RFID, 307
aggregation switches, 177	SATCOM, 308
00 0	third-party wireless adapter connections,
ARP spoofing, 177	296
DHCP starvation attacks, 177	VPN, 300
fail-open mode, 176	WAP, 295-305
looping, 177	wireless protocols, 298
MAC flooding, 176, 189	wireless transmission vulnerabilities, 304-305
MAC spoofing, 176-177	destroying storage media (data removal),
physical tampering, 177	627
port security, 176-177	detecting rootkits, 24
STP, 177	detective controls, 405
TCP/IP model versus OSI model, 175	device drivers, updates, 99
telephony	DevOps, 146-148
modems, 190-191	DFS (Distributed File System) Replication
PBX equipment, 191	logs, 452
VoIP, 191	DHCP snooping, 177
VLAN, 188-189	DHCP starvation attacks, 177
VoIP, 191	DHE (Data-Handling Electronics), sensi-
VPN, WAP, 300	tive data, 616
	DHTML (Dynamic HTML), hover ads, 59

Diameter, port associations with, 221	directory traversals, 158-159
dictionary attacks (password cracking	disabling
method), 419	default accounts, 286
differential data backups, 563-565	external ports, 61
Diffie-Hellman key exchange, 484, 491-492	guest accounts, 286
digital certificates	hardware, virtualization, 115
CA, 525	LSO, 137
CRL, 527	services, 95-97
CSR, 525	SSID broadcasting, 262
key escrow, 528	disassociation attacks (Wi-Fi), 305
key recovery agents, 528	disaster recovery
mapping, 527	data backups, 562
pinning, 526-527	10 tape rotation backup scheme, 565
PKI	differential data backups, 563-565
BER format, 524	full data backups, 563
CA, 525	grandfather-father-son backup scheme, 565
CER format, 524	incremental data backups, 563-564
chain of trust, 523, 528	snapshot backups, 566
DER format, 524	Towers of Hanoi backup scheme, 566
dual-sided certificates, 523	drills/exercises, 570
DV certificates, 522	DRP
EV certificates, 522	agreements, copies of, 570
multidomain certificates, 523	BCP, 569
OV certificates, 522	contacts, 569
P12/PFX format, 524	critical systems/data, hierarchical lists of,
PEM format, 524	570
SAN field, 523	drills/exercises, 570
single-sided certificates, 523	impact determination, 569
wildcard certificates, 523	fire, 567
X.509 standard, 522	flood, 568
revoking	loss of building, 568
CRL, 527	power loss (long-term), 568
OCSP, 528	theft/malicious attacks, 568
validation, 525	disaster-tolerant disk systems, RAID, 558
verifying with RA, 527	disk duplexing, 556
VeriSign certificates, 72, 525	disk encryption
web of trust, 529	BitLocker, 64-65
digital signatures, public key cryptography,	FDE, 64
484	SED, 64

diversion theft, social engineering attacks,	Fraggle, 227, 239
586, 590	ping floods, 226, 239
DLL injections, 158	Smurf attacks, 226, 239
DLP (Data Loss Prevention), 59, 267	SYN floods, 227, 239
DMZ (Demilitarized Zones)	UDP flood attacks, 227
3-leg perimeter DMZ, 183	Xmas attacks, 228
back-to-back configurations, 259	fork bombs, 229
back-to-back perimeter networks, 184	permanent DoS attacks, 229
firewalls, 259	POD, 228, 239
DNS (Domain Name Servers)	spoofed MAC addresses, 305
amplification attacks, 230, 240	teardrop attacks, 229, 239
blackholes, 230	dot dot slash attacks. See directory
domain name kiting, 238, 241	traversals
logs, 452	double-tagging attacks, 189
pharming, 237	downgrade attacks, 532
poisoning, 236, 241	drive lock passwords, 61
port associations with, 220	driver updates, 99
sinkholes, 230	DRM (Digital Rights Management),
unauthorized zone transfers, 237, 241	jailbreaking, 288
zone transfers, 258	drones, facilities security, 601
DNSBL (DNS Blackhole Lists), 230	DRP (Disaster Recovery Plans)
documentation (file network), 309	agreements, copies of, 570
domain controllers	BCP, 569
IE domain controller-managed policies,	contacts, 569
131-132	critical systems/data, hierarchical lists of,
KDC, tickets, 334	570
domains	drills/exercises, 570
Default Domain Policy, 379	impact determination, 569
name kiting, 238, 241	DSU (Data Service Units), 179
donating/recycling equipment policies, 625	dual-sided certificates, 523
door access, physical security	due care policies, 621-623
cardkey systems, 324	due diligence, infrastructure security,
cipher locks, 324	621-623
mantraps, 326	due process policies, 621-623
proximity sensors, 325	dumpster diving, social engineering
security tokens, 325	attacks, 588-590 duties
smart cards, 325	segregation of, 405
DoS (Denial-of-Service) attacks	
flood attacks, 226	separation of, 619, 622 DV (Domain Validation) certificates, 522
	Dv (Domain vandation) certificates, 322

DyFuCA (Internet Optimizer), 26	email servers, security, 199-200
dynamic and static analytical monitoring tools, 447	emergency response detail (incident response procedures), 629
dynamic code analysis, 152	EMI (Electromagnetic Interference),
dynamic ports, 218	cabling, 290
_	EMP (Electromagnetic Pulses), 599
<u>E</u>	employees
EAP (Extensible Authentication Protocol),	awareness training, 621-622
330-332	clean desk policy, 592
Easter eggs, malware delivery, 30	educating, 591-593, 621-622
eavesdropping, social engineering attacks,	first responders (incident response proce-
588-590	dures), 629
ECB (Electronic Codebook), block ciphers,	offboarding, 620
482	onboarding, 620, 623
ECC (Elliptic Curve Cryptography),	personal security policies, 617
492-493	AUP, 618, 622
ECDHE (Elliptic Curve Diffie-Hellman	awareness training, 621-622
Ephemeral), 492	change management policies, 619, 622
educating users, 591-593, 621-622	due care policies, 621-623
elite hackers, 10 email	due diligence, infrastructure security, 621-623
address links, preventing/troubleshooting	due process policies, 621-623
spam, 40	mandatory vacations, 620-622
BCC, preventing/troubleshooting spam, 40	offboarding, 620
blacklists, preventing/troubleshooting spam,	onboarding, 620, 623
40	privacy policies, 618
identity theft emails, 26	separation of duties/job rotation policies,
lottery scam emails, 26	619, 622
malware delivery, 26	user education, 621-622
open mail relays, preventing/troubleshoot-	PII, 616-617, 622
ing spam, 39	succession planning, 562
S/MIME, 530-531	vacations, 620-622
spam, 25	vetting, 592
definition of, 26	emulators, 111
preventing/troubleshooting, 41	encryption, 8, 476
spam honeypots, 266	3DES, 486, 489
SSL/TLS, 531-532	AES, 64, 487, 482, 489
whitelists, preventing/troubleshooting	applications (apps), 71, 78
spam, 40	asymmetric key algorithms, 483
- '	Blowfish, 489
	DIOWIISH, TO?

CBC, 482	MEK, 488
ciphers	PKI, 521-528
algorithms as, 480	private key cryptography, 481
block ciphers, 482, 489	public key cryptography, 481-484
defining, 480	mobile devices, 67
stream ciphers, 482	one-time pads, 493-494
cloud security, 196	password hashing, 500
cryptography	birthday attacks, 503
black book phone number encryption,	key stretching, 504
477-480	LANMAN hashing, 500-501
Caesar Cipher, 478	NTLM hashing, 501-502
defining, 477, 480	NTLMv2 hashing, 502
hash functions, 498-499	pass the hash attacks, 502-503
quantum cryptography, 493	PGP, 494-495
data at rest, defining, 477	PKI
data in transit, defining, 477	CA, 525-528
data in use, defining, 477	certificates, 522-524, 528-530
DEA, 486	defining, 521
defining, 480	IPsec, 534-535
DES, 486, 489	L2TP, 534
Diffie-Hellman key exchange, 484, 491-492	PPTP, 533
ECB, block ciphers, 482	S/MIME, 531
ECC, 492-493	SSH, 532-533
ECDHE, 492	SSL/TLS, 531-532
encrypted viruses, 20	PRNG, 495
FTP servers, 202	RC
full device encryption, mobile devices, 70	RC4, 488-489
hard drives	RC5, 489
BitLocker, 64-65	RC6, 489
FDE, 64	RSA, 490
SED, 64	steganography, defining, 485
IDEA, 486	symmetric key algorithms, 481-482
keys	Threefish, 489
defining, 480-481	Twofish, 489
DEK, 488	USB devices, 63
Diffie-Hellman key exchange, 484, 491	viruses, preventing/troubleshooting, 33
KEK, 488	WAP, 297-299, 303
key stretching, 504	web of trust, 529
managing, 484-485	whole disk encryption, 108
	• •

end-of-chapter questions, exam	post-certification process, 655
preparation, 648	taking exams, 651-654
endpoint DLP systems, 59	registering for, 650
enumeration, 414	Excel (MS), securing, 143
ephemeral mode	exception-handling, SEH, 150
Diffie-Hellman key exchange, 492	expenses/man hours, tracking (incident
ECDHE, 492	response procedures), 632
equipment recycling/donation policies, 625	explicit allow firewall rule (ACL), 258
eradication phase (incident response pro-	explicit deny firewall rule (ACL), 258
cedures), 628	exploit kits, malware delivery, 27
ERP (Enterprise Resource Planning), IT	exposing sensitive data, 151
security frameworks, 635	external ports, disabling, 61
error-handling	extranets, 184-185
compile-time errors, 150	_
programming security, 148	F
runtime errors, 150	F2F (Friend-to-Friend) networks, 198
SEH, 150	facilities
escrow, certificate keys, 528	loss of (disaster recovery), 568
ESP (Encapsulating Security Payloads),	·
IPsec, 535	security
Ethernet	fire suppression, 594-596
ARP poisoning, 238, 241	HVAC, 597-600
FCoE, 221	shielding, 598-600
NAS, 63-64	vehicles, 600-601
Ethernet switching. See switches	fail-closed, redundancy planning, 549
ethical hackers, 9	fail-open, redundancy planning, 549
EV (Extended Validation) certificates, 522	fail-open mode, switches, 176
events (security)	failover clusters, 560
audit trails, 451	failover redundancy, 548
failure to see events in security logs, 450	failure-resistant disk systems, RAID, 557
incidents versus, 627	failure-tolerant disk systems, RAID, 558
SIEM, 460	failures
evidence, collecting/preserving (incident response procedures), 629, 632-633	single points of (redundancy planning), 547-548
Evil Maid Attacks, 26	system failure, 6
evil twins, WAP, 297	false acceptances, biometric readers, 326,
exams	345
preparing for	false negatives
exam preparation checklist, 647-650	IDS, 56
grading scale, 647	IPS, 270

talse positives	fingerprint readers/scanners, physical secu-
IDS, 56	rity, 326
NIPS, 270	fingerprinting, 403
false rejection, biometric readers, 326, 345	fire
Faraday cages, 292, 303, 599	disaster recovery, 567
fault tolerance, 557	suppression
FCIP (Fiber Channel over IP), port asso-	fire extinguishers, 594-595
ciations with, 221	special hazard protection systems, 596
FCoE (Fibre Channel over Ethernet), 221	sprinkler systems, 595-596
FDE (Full Disk Encryption), 64	FireFox, secure connections, 525
FEXT (Far End Crosstalk), 292	firewalls
fiber-optic cabling, 290, 294	back-to-back perimeter networks, 184
file servers, security, 198-199	closing open ports, 224
file systems, OS hardening, 105-106	firewall effect, NAT, 180
fileless malware, 24	flood guards, 227
files/folders	IPFW, 54
auditing, 448-450	iptables, 54
copying, 376	logs, 453
IT folder	network perimeter security
advanced security settings, 459-460	ACL firewall rules, 258
permissions, 458	ALG, 259
log file maintenance/security, 455-457	application firewalls, 261
moving, 376	back-to-back firewall/DMZ configurations
net file command, analytical monitoring,	259
446	basic implementation diagram, 256
openfiles command, analytical monitoring,	circuit-level gateways, 259
445	firewall logs, 260
filters	multihomed connections, 262
ad filtering, 58	NAT filtering, 259
content filters, 58, 179	packet filtering, 258
Internet content filtering, 265	SOHO router/firewall Internet sessions,
NAT filtering, 259	260
packet filtering, 258	SPI, 258
Spam filters, 38	web application firewalls, 262
stateless packet filters, spoofing attacks, 259	NGFW, 532
web security gateways, 265	personal firewalls, 53
FIM (Federated Identity Management),	IPFW, 54
328	iptables, 54
final network documentation, 309	PF, 54

SOHO router/firewall configuration, 55	log file maintenance/security, 455-457
Windows Firewall, 54	moving, 376
ZoneAlarm, 54	net file command, analytical monitoring,
PF, 54	446
routers, 178	openfiles command, analytical monitoring,
SOHO routers, 178	445
spam firewalls, 38	forensics, incident response procedures
updates, 108	data analysis, 631
WAP, 302	licensing reviews, 632
Windows Firewall, 31, 54	network traffic, 631
ZoneAlarm, 54	OOV, 630-631
first responders (incident response proce-	screenshots, 631
dures), 629	system images, 630
FIT (Failure In Time), quantitative risk	tracking man hours/expenses, 632
assessment, 402	video, 631
Flash	witness statements, 631
cookies. See LSO	fork bombs, 229
malicious add-ons, 138	forward proxies, 264
pop-up ads, 59	Fraggle, 227, 239
flash drives, encryption, 63	frequency hopping, 306
Flash Player Settings Manager, disabling	FTP (File Transfer Protocol), 225
LSO, 137	port associations with, 219
flashing, BIOS, 60	servers
flood attacks	malware delivery, 26
Fraggle, 227, 239	ports and, 223
MAC flooding, 176, 189	protocol analysis, 443
ping floods, 226, 239	security, 202-203
Smurf attacks, 226, 239	FTPS (FTP Secure), 225
SYN floods, 227, 239	full data backups, 563
UDP flood attacks, 227	full device encryption, mobile devices, 70
Xmas attacks, 228	fuzz testing, 152
	1422 testing, 152
flood guards, 227	ruzz testing, 152
flood guards, 227 floods, disaster recovery, 568	G
	G
floods, disaster recovery, 568	gas-engine generators, 553
floods, disaster recovery, 568 Fluke, 417	gas-engine generators, 553 Gates, Bill, 588
floods, disaster recovery, 568 Fluke, 417 folders/files	gas-engine generators, 553 Gates, Bill, 588 gateways
floods, disaster recovery, 568 Fluke, 417 folders/files auditing, 448-450	gas-engine generators, 553 Gates, Bill, 588 gateways ALG, 259
floods, disaster recovery, 568 Fluke, 417 folders/files auditing, 448-450 copying, 376	gas-engine generators, 553 Gates, Bill, 588 gateways

generators	GRE (Generic Routing Encapsulation),
backup generators	342
considerations for selecting, 554	Group Policies
types of, 553	GPMC, 133
battery-inverter generators, 554 fuel sources, 554	Import Policy From window (Windows Server), 104
·	Local Group Policy Editor, 103
gas-powered generators, 553	OS hardening, 102-104
permanently installed generators, 553	groups, access control, 371
portable generators, 553	guessing (password cracking method), 418
power output, 554	guest accounts, disabling, 286
standby generators, 553	gg,g,g,
starting, 554	Н
uptime, 554	
genetic algorithms, 496	hackers. See also threat actors
geofences, 308	black hats, 9
geotagging, 74, 308	blue hats, 10
GinMaster Trojan, 67	elite hackers, 10
glass-box testing. See white-box testing	ethical hackers, 9
GLB (Gramm-Leach-Bliley) act, 617	gray hats, 10
Gnutella, firewall logs, 260	thinking like a hacker, 9
Google, name change hoax, 588	white hats, 9
GPG (GNU Privacy Guard) and PGP, 495	Hackers, 361
GPMC (Group Policy Management	hacktivists, 11
Console), 133	Hanoi backup scheme, Towers of, 566
GPS (Global Positioning Systems)	happy birthday attacks, 503
geofences, 308	hard disks
geotagging, 74, 308	backups, 107
mobile devices, 70	conserving disk space, 91
wireless network security, 308	data removal
GPT rootkits, preventing/troubleshooting,	clearing, 626
38	destroying storage media (physical data
grading scale, CompTIA exams, 647	removal), 627
grandfather-father-son backup scheme,	purging, 626
565	defragmenting, 107
gray-box testing, 149	drive lock passwords, 61
gray hats, 10	encryption
grayware, 23	BitLocker, 64-65
GRC (Governance, Risk and Compliance), 617	FDE, 64

SED, 64	Windows
whole disk encryption, 108	Programs and Features window, 91
fault tolerance, 557	starting/stopping services, 95-97
maintaining, 109	Windows Update, 98-99
OS hardening, 106-108	Windows XP, 94
restore points, 107	hashing
hardening OS, 89	defining, 496-497
applications	hash functions
backward compatibility, 91	cryptographic hash functions, 498-499
blacklisting, 92	defining, 497
removing, 90-91	HMAC, 499
whitelisting, 92	MD5, 498
attack surface, reducing, 94	one-way function, 498
baselining, 105	password hashing
centrally administered management systems,	birthday attacks, 503
92	key stretching, 504
configuration management, 102	LANMAN hashing, 500-501
file systems, 105-106	NTLM hashing, 501-502
Group Policies, 102-104	NTLMv2 hashing, 502
hard disks, 91, 106-108	pass the hash attacks, 502-503
hotfixes, 99-100	process of, 497
least functionality, 90	RIPEMD, 499
Linux, starting/stopping services, 95-97	SHA, 498-499
macOS/OS X, starting/stopping services, 96-97	system images, incident response procedures, 630
messaging, 90	HAVA (Help America Vote Act of 2002),
patches, 99-102	617
remote control programs, 90	hazard protection systems, 596
Remote Desktop Connection, 90	headers
Remote Desktop Services, 93	AH, IPsec, 534
security templates, 103-104	manipulation, 441
services	heuristic analysis, 437
disabling, 95-97	HIDS (Host-based Intrusion Detection
Remote Desktop Services, 93	Systems), 53-55
removing, 90-91	Trend Micro OSSEC, 56
TOS, 97	Tripwire, 57
updates, 98-99	Verisys, 57
whitelisting applications, 92	

hierarchical CA organization, 528	I
hierarchical lists of critical systems/data, DRP, 570	IA (Information Assurance). See risk,
high availability, RAID arrays, 63	assessment; risk, management
high-energy EMP (Electromagnetic Pulses), 599	IaaS (Infrastructure as a Service), 193 ICMP flood attacks. See ping floods
hijacking sessions, XSS, 137	IDEA (International Data Encryption
HIPAA (Health Insurance Portability and	Algorithm), 486
Accountability Act), 616	identification
HIPS (Host Intrusion Prevention Systems),	authentication schemes, 321
270	biometric readers, 326-327, 345
HMAC (Hash-based Message	cardkey systems, 324
Authentication Code), 499	definition, 321
hoaxes, social engineering attacks, 587, 590	FIM, 328
honeynets, 266	fingerprint readers/scanners, 326
honeypots, 266	identity proofing, 322
horizontal privilege escalation, 288	identity theft emails, 26
host files, DNS servers, 237, 241	photo ID, 324
hosted hypervisors, 112	security tokens, 325
HOSTS files, preventing/troubleshooting spyware, 37	smart cards, 325 verifying. See authentication
hot and cold aisles (HVAC), facilities security, 597	identification phase (incident response procedures), 628
hot sites, 561	IDF (Intermediate Distribution Frame)
hotfixes, OS hardening, 99-100	rooms, wire closets, 294
hover ads (DHTML), 59	IDPS (Intrusion Detection and Prevention
HSM (Hardware Security Modules), 65-66	Systems), 57
HTTP (Hypertext Transfer Protocol)	IDS (Intrusion Detection Systems)
connections, 71	false negatives, 56
port associations with, 220	false positives, 56
proxies. See proxy servers	HIDS, 53-55
response packets, header manipulation, 441	Trend Micro OSSEC, 56
HTTPS (HTTP Secure), 71-72, 532	Tripwire, 57
HVAC (Heating, Ventilation, Air	Verisys, 57
Conditioning), facilities security, 597	NIDS, 55
ANT sensors, 598	placement within networks, 269
SCADA, 598-600	promiscuous mode, 268
shielding, 599	protocol analyzers, 271
hybrid clouds, 194	signature-based detection, 56
Hyper-V, 114	statistical anomaly detection, 56
hypervisors, 111-112	WIDS, 272

IE (Internet Explorer)	system ımages, 630
domain controller-managed policies,	tracking man hours/expenses, 632
131-132	video, 631
Internet Explorer Maintenance Security,	witness statements, 631
130-131	identification phase, 628
security settings, 130	initial incident management process, 629
IF-THEN statements, genetic algorithms,	lessons learned phase, 628
496	need-to-know, 633
imaging	preparation phase, 628
OOV, 630-631	recovery phase, 628
systems, 109, 630	incremental data backups, 563-564
IMAP (Internet Message Access Protocol),	information security
port associations with, 220	anti-malware, 8, 108
immutable systems, 146	authentication, 7
impact analysis (business), BCP, 569	backups, 8
impact assessment, 399	data removal, 8
impact determination, DRP, 569	defense in depth, 9
implicit deny (access control), 366	î .
implicit deny firewall rule (ACL), 258	encryption, 8
Import Policy From window (Windows	malware, 6
Server), 104	security plans, 7
in-band management, 444	social engineering, 6
inbound ports, 219	system failure, 6
incident management, 627	unauthorized access, 6
incident response procedures	user awareness, 7
chain of custody (evidence collection), 629	infrastructure security, due diligence, 621-623
collecting/preserving evidence, 629, 632-633	
containment phase, 628	inherence factors (authentication), 322
damage/loss control, 630	inheritance (permissions), 374-375
emergency response detail, 629	initial incident management process (incident response procedures), 629
eradication phase, 628	input validation, 150-151
events versus incidents, 627	installing, 36
forensics	instanting, 30
data analysis, 631	malware delivery, 26
licensing reviews, 632	•
network traffic, 631	OS hardening, 90
OOV, 630-631	spim, 25
screenshots, 631	integer overflows, 154
	integrity (CIA triad), 5, 146-148

interference	IPv4
cabling	addresses, 180-182
crosstalk, 291-292	firewall effect, 180
EMI, 290	IPv6 addresses, 181-182
RFI, 291	IronKey, 63
surveys, 302	ISA (Interconnection Security
internal information, classifying (data sen-	Agreements), 624
sitivity), 615	iSCSI (Internet Small Computer Systems Interface), port associations with, 221
Internet	ISP (Internet Service Providers), redun-
content filtering, 265	dancy planning, 559
messaging, 73	ISSO (Information Systems Security
network design, 183	Officers), disaster recovery planning,
Internet Explorer	570
Internet Optimizer, 23-26	IT folder
Maintenance Security, 130-131	advanced security settings, 459-460
Internet protocol suite. See TCP/IP	permissions, 458
intranets, 184-185	IT security frameworks
IP addresses	ERP, 635
ports and, 222	reference frameworks, 634 risk analysis, 635
spoofing attacks, 231	vulnerability assessments, 635
IP proxies, 263	ITCP (IT Contingency Planning), 569
IP spoofing attacks, 179	IV attacks, 304
IPFW (IP Firewall), 54	J - K
IPS (Intrusion Prevention Systems), 57	<u> </u>
false negatives, 270	jailbreaking, 135. See also privilege,
HIPS, 270	escalation
NIPS, 268-269	DRM, 288
false positives, 270	mobile devices, 75
protocol analyzers, 271	jamming surveys, 302
routers, 179	job rotation
WIPS, 272	access control, 368
IPsec (Internet Protocol Security)	separation of duties policies, 619, 622
AH, 534	
ESP, 535	VDC (V - D'ac'l d'a Cara) d'Isra
SA, 534	KDC (Key Distribution Center), tickets, 334
SA, 534 transport mode, 535	334
	334 KEK (Key Encryption Keys), 488
transport mode, 535	334

port associations with, 220	LANMAN hashing, 500-501
vulnerabilities, 199	LDAP (Lightweight Directory Access
keyloggers, 27, 447	Protocol), 333-344
keys	injections, 157, 199
certificate keys, 528	port associations with, 221
cryptography	LEAP (Lightweight Extensible
asymmetric key algorithms, 483	Authentication Protocol), 332
defining, 480-481	least functionality, 90
DEK, 488	least privilege
Diffie-Hellman key exchange, 484,	access control, 367
491-492	principle of, 147
KEK, 488	legislative policies, 616-617
key stretching, 504	lessons learned phase (incident response
managing, 484-485	procedures), 628
MEK, 488	licensing
PKI, 521-535	compliance violations, 632
private key cryptography, 481, 490	reviewing, incident response procedures,
public key cryptography, 481-484, 490-493	linemanls handsets. See butt sets
QKD, 493	links (email), preventing/troubleshooting
symmetric algorithms, 481-482	spam, 40
web of trust, 529	Linux
managing, 72, 484-485	file permissions, 373
Knoppix, 35-37	netstat command, analytical monitoring, 447
knowledge factors (authentication), 322	OS hardening, starting/stopping services, 95-97
ı	patch management, 102
-	SELinux, 57
L2TP (Layer 2 Tunneling Protocol), 534	System Monitor, 440
port associations with, 221	tcpdump packet analyzer, 443
VPN connections, 340-342	virus prevention/troubleshooting tools, 35
LAN (Local Area Networks)	vulnerability scanning, 414
bridges, 178	LM hashes. See LANMAN hashing
broadcast storms, 441	load-balancing clusters, 560
routers, 178	Local Group Policy
split tunneling, 342	browser security, 129
VLAN, 188	LANMAN hashing, 501
MAC flooding, 189	Local Group Policy Editor, 103
VLAN hopping, 189	localized authentication, 329
WAN versus, 182	802.1X, 344

authentication procedure, 331	data labeling, 363
connection components, 331	filtering, WAP, 302
EAP, 330-332	flooding, 176, 189
Kerberos, 334-336, 344	lattice-based access control, 364
LDAP, 333, 344	rule-based access control, 364
mutual authentication, 334	spoofing, 176-177, 305
Remote Desktop Services, 336-337	macOS/OS X
locking systems, vehicles and facilities security, 601	OS hardening, starting/stopping services, 96-97
lockout programs, mobile devices, 70	patches, 101-102
logic bombs, malware delivery, 29	macro viruses, 20
logins	maintenance
Ctrl+Alt+Del at logon, 379	computers, 108-109
SSO, 328-329	hard disks, 109
logs application logs, 452	Internet Explorer Maintenance Security,
audit trails, 451	
DFS Replication logs, 452	malicious add-ons, 138 malicious attacks/theft, disaster recovery
DNS Server logs, 452	568
file maintenance/security, 455-457 firewall logs, 260, 453	malicious insiders, social engineering attacks, 585, 590
network traffic logs, incident response pro-	malvertising, 23
cedures, 631	malware, 6, 19. See also crimeware
non-repudiation, 450	adware, 23
security events, failure to see events, 450	anti-malware
Syslog, 454-455	software, 8
system logs, 452	updates, 108
long-term power loss, disaster recovery, 568	APT, 22
looping switches, 177	badware, 37
loss/damage control (incident response	delivery systems
procedures), 630	active interception, 28
loss of building, disaster recovery, 568	attack vectors, 26
lottery scam emails, 26	backdoors, 29
Love Bug viruses, 25	bit torrents, 27
LSO (Locally Shared Objects), 137	botnets, 28
, , ,	Easter eggs, 30
M	email, 26
M. C.M	exploit kits, 27
MaaS (Monitoring as a Service), 194	FTP servers, 26
MAC (Mandatory Access Control), 366	instant messaging, 26

keyloggers, 27	spim, 25
logic bombs, 29	spyware, 23-24
media-based delivery, 27	definition of, 26
memory cards, 27	Internet Optimizer, 26
optical discs, 27	preventing/troubleshooting, 35-37, 41
P2P networks, 27	symptoms of, 36
privilege escalation, 29	tracking cookies, 137
smartphones, 27	Trojans
software, 26	definition of, 25
threat vectors, 26	GinMaster Trojan, 67
time bombs, 29	MITB attacks, 233-234, 240
typosquatting, 27	PlugX Trojans, 25
URL hijacking, 27	preventing/troubleshooting, 35, 41
USB flash drives, 27	<i>RAT</i> , 22, 29
user error, 27	time bombs, 29
websites, 27	ZeroAccess botnet, 28
zip files, 26	unsavable computers, 40
zombies, 28	viruses
grayware, 23	armored viruses, 21
malvertising, 23	boot sector viruses, 20, 34
mobile devices, 67, 77	definition of, 25
non-malware, 24	encrypted viruses, 20
ransomware, 22	Love Bug virus, 25
CryptoLocker, 23, 26	macro viruses, 20
definition of, 26	metamorphic viruses, 21
preventing/troubleshooting, 35	multipartite viruses, 21
rootkits	polymorphic viruses, 20
Alureon rootkits, 24-26	preventing/troubleshooting, 31-35, 41
definition of, 26	program viruses, 20
detecting, 24	stealth viruses, 21
Evil Maid Attacks, 26	symptoms of, 33-34
preventing/troubleshooting, 38, 41	virus hoaxes, 21
spam, 25	worms
definition of, 26	definition of, 25
filters, 38	Nimda, 21
firewalls, 38	Nimda worm, 25
identity theft emails, 26	preventing/troubleshooting, 35, 41
lottery scam emails, 26	man hours/expenses, tracking (incident
preventing/troubleshooting, 38-41	response procedures), 632

management controls, 404	media gateways, 191
managing	media-based malware delivery, 27
add-ons, 138	MEK (Master Encryption Keys), 488
application patches, 142	memory
change management policies, 619, 622	ASLR, 155
configurations, 102	buffer overflows, 153, 159
group policies, GPMC, 133	CAM tables, MAC flooding, 176
in-band management, 444	integer overflows, 154
incidents, 627	memory leaks, 154
keys (cryptography), 484-485	null pointer dereferences, 154
out-of-band management, 444	RDBMS, stored procedures, 156-157
patches, 101-102	memory cards, malware delivery, 27
risk, 397-399	messaging (instant)
vulnerabilities	malware delivery, 26
general vulnerabilities/basic prevention	MMS attacks, 73
methods table, 409-410	OS hardening, 90
OVAL, 408-409	SMS attacks, 73
penetration testing, 407-408	spim, 25
process of, 405-406	metamorphic viruses, 21
Mandatory Security Policy. See MAC	MFA (Multifactor Authentication), 327
mandatory vacations, 620-622	Microsoft domains, KDC tickets, 334
mantraps	Microsoft Edge, policy settings, 130
multifactor authentication, 589	Microsoft Security Bulletins, Kerberos
physical security, 326	vulnerabilities, 199
manual auditing, 448	minimizing attack surface, 94, 147
manual monitoring, 435	mirroring ports, 442
many-to-one mapping (certificates), 527	MITB (Man-in-the-Browser) attacks,
mapping	233-234, 240
certificates, 527	mitigating risk, 400
networks, 411-412	MITM (Man-in-the-Middle) attacks, 28,
MBR (Master Boot Records) rootkits, pre-	233, 240
venting/troubleshooting, 38	mobile apps, security, 143
MBSA (Microsoft Baseline Security	mobile devices, 66
Analyzer), 101	access control, 75
MD5 (Message-Digest algorithm 5), 498	application security, 78
MDF (Main Distribution Frame) rooms,	application blacklisting, 73
wire closets, 294	application whitelisting, 73
MDM (Mobile Device Management), 75	geotagging, 74
measured boot option, BIOS, 62	HTTPS connections, 71-72

key management, 72	keyloggers, 447
MMS attacks, 73	net file command, 446
server/network authentication, 72	netstat command, 446
SMS attacks, 73	openfiles command, 445
transitive trust, 72	static and dynamic analytical tools, 447
bluejacking, 69	anomaly-based monitoring, 436-437
bluesnarfing, 69	auditing and, 434
botnets, 68, 77	automated monitoring, 435
browser security, 135	behavior-based monitoring, 436-437
BYOD, 74-78	manual monitoring, 435
carrier unlocking, 69	performance baselining
COPE, 74	alerts, 440
crosstalk, 291	baseline reporting, 438
CYOD, 74	Performance Monitor, 439
encryption, 67	standard loads, 438
full device encryption, 70	System Monitor, 440
GPS tracking, 70, 74	protocol analyzers
jailbreaking, 75, 135	broadcast storms, 441
lockout programs, 70	network adapters, 440
malware, 67, 77	packet capturing, 440
MDM, 75	TCP/IP handshakes, 441
offboarding, 76	Wireshark, 441-442
onboarding, 76	session monitoring, Computer
passwords, 67, 71	Management, 445
rooting, 75, 135	signature-based monitoring, 435-437
sanitizing, 70	SNMP, 443-445
screen locks, 71	motion detectors, physical security, 323
sideloading, 75	MoU (Memorandums of Understanding),
SIM cloning, 68, 77	624
social engineering attacks, 68	moving files/folders, 376
storage segmentation, 75	MPLS (Multiprotocol Label Switching),
theft of, 70-71, 77	MC CHAP (Mineral G. Cl. Harris
wireless attacks, 69-70, 77	MS-CHAP (Microsoft-Challenge Handshake Authentication Protocol),
modems	RAS authentication, 338
network design, 190-191	Ms-sql-s, port associations with, 221
war-dialing, 190	MTBF (Mean Time Between Failures),
monitoring	quantitative risk assessment, 401-402
analytical monitoring tools	MTTF (Mean Time To Failure), quantita
Computer Management, 445	tive risk assessment, 402

MTTR (Mean Time To Repair), quantita-	blackholes, 230
tive risk assessment, 402	client-side attacks, 236
multicast IPv6 addresses, 181	command-line scripting and, 235
multidomain certificates, 523	DDoS attacks, 229-230, 240
multifactor authentication, 337, 589	DNS servers, 236-238, 241
multihomed connections, 262	DoS attacks, 226-229, 239
multipartite viruses, 21	null sessions, 235, 241
multiple user accounts, 371	phishing attacks, 231
mutual authentication, 334	replay attacks, 234-235, 241
	session hijacking, 232-234, 240
N	sinkholes, 230
NAC (Network Access Control), 185-186	spoofing attacks, 231-232, 240
NAS (Network Attached Storage), 63	transitive access, 236, 241
NAT (Network Address Translation), 180	wired network/device security, 289
filtering, 259	authentication, 72
firewall effect, 180	back-to-back perimeter networks, 184
IPv4 addresses, 180-182	bridges, 178
IPv6 addresses, 181-182	cellular networks, 308
static NAT, 180	cloud computing
native hypervisors, 112	community clouds, 194
NCAS (National Cyber Awareness	CSP, 194
System), mobile device security, 67	definition, 192
Ncat, 414	hybrid clouds, 194
need-to-know (incident response proce-	IaaS, 193
dures), 633	MaaS, 194
Nessus, 414	P2P networks and, 198
net file command, analytical monitoring,	PaaS, 193
446	private clouds, 194
NetBIOS, port associations with, 220	public clouds, 194
NetBus, 22	SaaS, 193
Netcat, 414-415	SECaaS, 193
netstat command, analytical monitoring,	security, 195-203
446	services, 197
network controllers, security, 199	social media and, 197
Network layer (OSI model), 174	XaaS, 194
networks	connections, redundancy planning, 558
adapters, 440, 558-559	CSU, 179
attacks	DLP systems, 59
ARP poisoning, 238, 241	

DMZ	NIPS, 268-271
3-leg perimeter DMZ, 183	proxy servers, 263-265
back-to-back perimeter networks, 184	SSID broadcasting, disabling, 262
documenting network design, 309	UTM, 272
DSU, 179	web security gateways, 265
enumerators, 414	WIDS, 272
extranets, 184-185	WIPS, 272
firewalls, back-to-back perimeter networks,	ports
184	application service ports, 219
Internet, 183	associated protocols table, 219-221
intranets, 184-185	
IP addresses and ports, 222	closing open ports, 224
LAN	dynamic ports, 218
routers, 178	FTP servers, 223
VLAN, 188-189	inbound ports, 219
WAN versus, 182	IP addresses and, 222
mapping, 411-412	outbound ports, 219
modems, 190-191	port zero security, 224
NAC, 185-186	private ports, 218
NAS, 63	protocol associations, 219-221
NAT	ranges, 218
firewall effect, 180	registered ports, 218
IPv4 addresses, 180-182	scanning for open ports, 223
IPv6 addresses, 181-182	TCP, 217-221, 225
private IPv4 addresses, 180	UDP, 217-221
private IPv6 addresses, 181-182	unnecessary ports, 224
public IPv4 addresses, 180	well-known ports, 218
static NAT, 180	protocols and port associations
OSI model, 173	associated protocols table, 219-221
layers of, 174	Diameter, 221
TCP/IP model versus, 175	DNS, 220
PAT, IPv4 addresses, 180	FCIP, 221
PBX equipment, 191	FTP, 219, 225
perimeter security, 254-255	HTTP, 220
DLP, 267	IMAP, 220
firewalls, 256-262	iSCSI, 221
HIPS, 270	Kerberos, 220
honeynets, 266	L2TP, 221
honeypots, 266	LDAP, 221
NIDS, 268-271	MS-sql-s, 221
	1110 3qv 3, 221

NetBIOS, 220	honeynets, 266
NNTP, 220	honeypots, 266
POP3, 220	NIDS, 268-271
PPTP, 221	NIPS, 268-271
RADIUS, 221	proxy servers, 263-265
RDP, 221	SSID broadcasting, disabling, 262
RPC, 220	UTM, 272
RTP, 222	web security gateways, 265
SMB, 221	WIDS, 272
SMTP, 220	WIPS, 272
SNMP, 220	sniffers, 415-417
SNMPTRAP, 220	subnetting, 186-187
SSH, 219	switches, 175
Syslog, 221	aggregation switches, 177
TACACS+, 220	ARP spoofing, 177
Telnet, 220	DHCP starvation attacks, 177
TFTP, 220	fail-open mode, 176
redundancy planning	looping, 177
ISP, 559	MAC flooding, 176, 189
network adapters, 558-559	MAC spoofing, 176-177
network connections, 558	physical tampering, 177
servers, 560-561	port security, 176-177
switches, 559	STP, 177
routers	TCP/IP model versus OSI model, 175
ACL, 179	telephony
Cisco routers, 178	modems, 190-191
content filtering, 179	PBX equipment, 191
firewalls, 178	VoIP, 191
IPS, 179	traffic, incident response procedures, 631
secure configurations, 178	transitive trust, 72
secure VPN connectivity, 179	VLAN, 188-189
SOHO routers, 178-179	VoIP, 191
SAN, NAS, 64	VPN, WAP, 300
SATCOM, 308	WAN
security, 254-255	LAN versus, 183
air gaps, 600-601	routers, 178
DLP, 267	wired network/device security, 285
firewalls, 256-262	backdoors, 288-289
HIPS, 270	cabling, 290-295

default accounts, 286	NNTP (File Transfer Protocol), port asso-
network attacks, 289	ciations with, 220
passwords, 286-287	non-promiscuous mode, network adapters,
privilege escalation, 287-288	440
remote ports, 289	non-repudiation, 6, 450
Telnet, 289	nonces, 235, 504
wireless network security	normalization, relational databases, 157
Bluetooth, 306-307	NoSQL injections, 157
cellular networks, 308	NTFS (NT File System) permissions, 372,
documenting network design, 309	376
geofences, 308	NTLM hashing, 501-502
GPS, 308	NTLMv2 hashing, 502
NFC, 306-307	null pointer dereferences, 154
RFID, 307	null sessions, 235, 241
SATCOM, 308	0
third-party wireless adapter connections, 296	obfuscation, programming security, 148
VPN, 300	OCSP (Online Certificate Status Protocol),
WAP, 295-305	528
wireless protocols, 298	offboarding, 76, 620
wireless transmission vulnerabilities, 304-305	on-demand VPN (Virtual Private Networks), 535
NEXT (Near End Crosstalk), 292	onboarding, 76, 620, 623
NFC (Near Field Communication),	one-time pads, 493-494
306-307	one-to-one mapping, 180, 527
NGFW (Next Generation Firewalls), 532	one-way functions, hashes as, 498
NIDS (Network Intrusion Detection	OOV (Order of Volatility)
Systems), 55	imaging media, 630-631
placement within networks, 269	incident response procedures, 630-631
promiscuous mode, 268	open mail relays, preventing/troubleshoot-
protocol analyzers, 271	ing spam, 39
Nimda worm, 21, 25	open ports
NIPS (Network Intrusion Prevention	closing, 224
Systems), 268-269	scanning for, 223
false positives, 270	openfiles command, analytical monitoring,
protocol analyzers, 271	445
NIST penetration testing, 408	operational controls, 404
Nmap, 413	optical discs, malware delivery, 27
NMS (Network Management System), SNMP, 444	Orange Book, 361, 364

organizational policies	hotfixes, 99-100
data sensitivity	least functionality, 90-91
classifying data, 615	Linux, starting/stopping services, 95-97
DHE, 616	macOS/OS X, starting/stopping services,
legislative policies, 616-617	96-97
example of, 614-615	messaging, 90
personal security policies, 617	patches, 99-102
AUP, 618, 622	reducing attack surface, 94
awareness training, 621-622	remote control programs, 90
change management policies, 619, 622	Remote Desktop Connection, 90
due care policies, 621-623	Remote Desktop Services, 93
due diligence, infrastructure security,	removing applications, 90-91
621-623	removing services, 90-91
due process policies, 621-623	security templates, 103-104
equipment recycling/donation policies, 625	TOS, 97
mandatory vacations, 620-622	updates, 98-99
offboarding, 620	whitelisting applications, 92
onboarding, 620, 623	Windows, starting/stopping services, 95-97
privacy policies, 618	Windows Programs and Features window,
separation of duties/job rotation policies,	91
619, 622	Windows Update, 98-99
user education, 621-622	Windows XP, 94
vendor policies, 623-624	privilege escalation, 287-288
organized crime, 11	updates, 108
organizing CA horizontally, 528	OS GUI, closing open ports, 224
OS	OS X
fingerprinting, 403	OS hardening, starting/stopping services,
hardening, 89	96-97
backward compatibility of applications, 91	patch management, 102
baselining, 105	patches, 101-102
blacklisting applications, 92	OSI (Open Systems Interconnection)
centrally administered management	model, network design, 173
systems, 92	layers of, 174
configuration management, 102	TCP/IP model versus, 175
disabling services, 95-97	OSINT (Open Source Intelligence), social engineering, 584
file systems, 105-106	OSSEC, 56
Group Policies, 102-104	OSSTMM (Open Source Security Testing
hard disk space, conserving, 91 hard disks, 106-108	Methodology Manual), penetration testing, 408

out-of-band management, 444	cloud security, 195
outbound ports, 219	complexity of, 381
Outlook, securing, 143	cracking, 417-420
OV (Organizational Validation) certifi-	data exfiltration, 378
cates, 522	default accounts, 286
OVAL (Open Vulnerability and	drive lock passwords, 61
Assessment Language), 408-409	guest accounts, 378
P	hashing
<u>r</u>	birthday attacks, 503
P2P networks	key stretching, 504
cloud computing and, 198	LANMAN hashing, 500-501
malware delivery, 27	NTLM hashing, 501-502
P12/PFX (P12 Personal Information	NTLMv2 hashing, 502
Exchange) format, certificates, 524	pass the hash attacks, 502-503
PaaS (Platform as a Service), 193	length of, 381
PAC (Proxy Auto-Configuration) files, 263	mobile devices, 67, 71
packets	nonce, 504
capturing, 415, 440	policies, 379-383
filtering, 258	programming security, 147
headers	strong passwords, 286-287
manipulating, 441	wired network/device security, 286-287
session theft, 232	PAT (Port Address Translation), IPv4
HTTP response packets, header manipula-	addresses, 180
tion, 441	patches
sniffers, 443	managing, 101-102, 142
SPI, 258	OS hardening, 99-102
PAM (Pluggable Authentication Modules),	programming security, 148
Kerberos, 336	PayPal, VeriSign certificates, 525
pass the hash attacks, 502-503	PBX (Private Branch Exchange) equip-
passive optical splitters, fiber-optic cabling,	ment, network design, 191
294	Pcap. See packets, capturing
passive reconnaissance (security analysis), 403	PDS (Protected Distribution Systems), cabling, 295
passwords, 376-377	PEAP (Protected Extensible
Administrator accounts, 378	Authentication Protocol), 330-332
analyzing, 417-40	PEM (Privacy-enhanced Electronic Mail)
BIOS, 60	format, certificates, 524
browser security, 139	penetration tests, 149, 407-408
clear-text passwords, 443	people, succession planning, 562

performance baselining	due process policies, 621-623
alerts, 440	mandatory vacations, 620-622
baseline reporting, 438	offboarding, 620
Performance Monitor, 439	onboarding, 620, 623
standard loads, 438	privacy policies, 618
System Monitor, 440	separation of duties/job rotation policies
Performance Monitor, 439, 445	619, 622
peripherals (wireless), 66	user education, 621-622
permanent DoS attacks, 229	PF (Packet Filters), 54
permanently installed generators, 553	PFS (Perfect Forward Secrecy), 492
permissions	PGP (Pretty Good Privacy), 494-495
ACL, 371	pharming, 237
DACL, 372	PHI (Protected Health Information),
inheritance, 374-375	616-617
IT folder, 458	phishing attacks, 231, 586, 590
Linux file permissions, 373	phone number encryption, 477-480
NTFS permissions, 372, 376	phone phishing. See vishing
privilege creep, 374	photo ID, 324
programming security, 147	PHP scripts, exploit kits, 27
propagating, 375	Physical layer (OSI model), 174
SACL, 372	physical security, 7
user access recertification, 374	authentication, 321
persistence (penetration testing), 407	biometric readers, 326-327, 345
persistent cookies, 136	CCTV, 323
personal firewalls, 53	door access
IPFW, 54	cardkey systems, 324
iptables, 54	cipher locks, 324
PF, 54	mantraps, 326
SOHO router/firewall configuration, 55	proximity sensors, 325
Windows Firewall, 54	security tokens, 325
ZoneAlarm, 54	smart cards, 325
personal security policies, 617	fingerprint readers/scanners, 326
AUP, 618, 622	mantraps, 589
awareness training, 621-622	motion detectors, 323
change management policies, 619, 622	server rooms, 323
due care policies, 621-623	user safety, 324
due diligence, infrastructure security,	video surveillance, 323
621-623	piggybacking, social engineering attacks

PII (Personally Identifiable Information),	wildcard certificates, 523
616-617, 622	X.509 standard, 522
ping floods, 226, 239	defining, 521
pinning certificates, 526-527	IPsec
pivots (penetration testing), 407	AH, 534
PIV (Personal Identity Verification) cards.	ESP, 535
See smart cards	SA, 534
PKI (Public Key Infrastructure)	transport mode, 535
CA	tunneling mode, 535
certificate mapping, 527	L2TP, 534
certificate pinning, 526-527	PPTP, 533
certificate validation, 525	S/MIME, 530-531
certificate verification with RA, 527	SSH, 532-533
chain of trust, 528	SSL/TLS, 531-532
CRL, 527	PlugX RAT, 22
CSR, 525	PlugX Trojans, 25
horizontal organization, 528	PNAC (Port-based Network Access
key escrow, 528	Control), 802.1X, 330
key recovery agents, 528	POD (Ping of Death), 228, 239
revoking certificates, 527-528	Poirot, Hercule, 435
VeriSign certificates, 72, 525	policies
web of trust, 529	access control
certificates	Account Lockout Threshold Policy, 382
BER format, 524	Default Domain Policy, 379
CA, 525	passwords, 379-383
CER format, 524	Account Lockout Threshold Policy, 382
chain of trust, 523, 528	Default Domain Policy, 379
DER format, 524	equipment recycling/donation policies, 625
dual-sided certificates, 523	legislative policies, 616-617
DV certificates, 522	organizational policies
EV certificates, 522	data sensitivity, 615-617
multidomain certificates, 523	equipment recycling/donation policies, 625
OV certificates, 522	example of, 614-615
P12/PFX format, 524	personal security policies, 617-623
PEM format, 524	vendor policies, 623-624
SAN field, 523	passwords, 379-383
single-sided certificates, 523	personal security policies, 617
validation, 525	AUP, 618, 622
web of trust, 529	awareness training, 621-622

change management policies, 619, 622	outbound ports, 219
due care policies, 621-623	PAT, IPv4 addresses, 180
due diligence, infrastructure security,	PNAC, 802.1X, 330
621-623	port zero security, 224
due process policies, 621-623	private ports, 218
mandatory vacations, 620-622	registered ports, 218
offboarding, 620 onboarding, 620, 623	remote ports, wired network/device security 289
privacy policies, 618	RTP and port associations, 222
separation of duties/job rotation policies,	scanning, 413
619, 622	SNMP, 444
user education, 621-622	switch port security, 176-177
privacy policies, 618	TCP, 217-221, 225
procedures versus, 613	twisted-pair networks, wiretapping, 293
vendor policies	UDP, 217-221
BPA, 623-624	well-known ports, 218
ISA, 624	WinDump, 443
MoU, 624	possession factors (authentication), 322
SLA, 623-624	post-certification process, 655
policy implementation, applications, 140	power supplies
polymorphic viruses, 20	backup generators
POP3, port associations with, 220	considerations for selecting, 554
pop-under ads, 59	types of, 553
pop-up blockers, 53, 57-59, 135	battery backups, 552
portable generators, 553	blackouts, 550
ports	brownouts, 550
application service ports, 219	disaster recovery, 568
associated protocols table, 219-221	failures, 550
dynamic ports, 218	redundancy planning, 549-550
external ports, disabling, 61	backup generators, 553-554
FTP servers, 223	battery backups, 552
inbound ports, 219	standby generators, 553
IP addresses and, 222	UPS, 551-552
mirroring, 442	sags, 550
NAC, 186	spikes, 550
open ports	standby generators, 553
closing, 224	surges, 550
scanning for, 223	UPS, 551-552
unnecessary ports, 224	

PPTP (Point-to-Point Tunneling	private IPv4 addresses, 180
Protocol), 533	private key cryptography, 481, 490
port associations with, 221	private ports, 218
VPN connections, 340-342	privilege
practice exams, 649	creep, 374
pre-action sprinkler systems, 596	de-escalation, 288
Premiere Pro, 91	escalation. See also jailbreaking
preparation phase (incident response procedures), 628	horizontal privilege escalation, 288 malware delivery, 29
preparing for exams	SOHO routers, 288
exam preparation checklist, 647-650	vertical privilege escalation, 288
grading scale, 647	wired network/device security, 287-288
post-certification process, 655	principle of least privilege, 147
taking exams, 651-654	PRNG (Pseudorandom Number
Presentation layer (OSI model), 174	Generator), 495
preserving evidence (incident response	Pro Tools, 91
procedures), 629, 632-633	procedures
pretexting, social engineering attacks, 584,	incident response procedures, 627
590	chain of custody (evidence collection), 629
preventing/troubleshooting	collecting/preserving evidence, 629,
ransomware, 35	632-633
rootkits, 38, 41	containment phase, 628
spam, 38-41	damage/loss control, 630
spyware, 35-37, 41	emergency response detail, 629
Trojans, 35, 41	eradication phase, 628
viruses, 41	events versus incidents, 627
antivirus software, 31, 34	forensics, 630-632
encryption, 33	identification phase, 628
Linux-based tools, 35	initial incident management process, 629
Windows Firewall, 31	lessons learned phase, 628
Windows Update, 31	need-to-know, 633
worms, 35, 41	preparation phase, 628
preventive controls, 404	recovery phase, 628
principle of defense in depth, 147	witness statements, 631
principle of least privilege, 147	policies versus, 613
Privacy Act of 1974, 616-618	process VM (Virtual Machines), 111
privacy policies, 618	program viruses, 20
private clouds, 194	programming
private information, classifying (data sensitivity), 615	ASLR, 155

authenticity, 148	vulnerabilities/attacks
CIA triad, 146	arbitrary code execution, 155
cloud security, 196	backdoor attacks, 22, 29, 153, 159
code checking, 148	buffer overflows, 153, 159
code signing, 148	code injections, 156-159
DevOps, 146-148	directory traversals, 158-159
error-handling, 148	DLL injections, 158
integrity, 148	integer overflows, 154
minimizing attack surface area, 147	LDAP injections, 157
obfuscation, 148	memory leaks, 154
passwords, 147	NoSQL injections, 157
patches, 148	null pointer dereferences, 154
permissions, 147	RCE, 155, 159
principle of least privilege, 147	SQL injections, 156
quality assurance policies, 147	XML injections, 157
SDLC	XSRF, 156, 159
agile model, 146	XSS, 156, 159
principles of, 146-148	zero day attacks, 158-159
V-shaped model, 145	Programs and Features window
waterfall model, 145	(Windows), OS hardening, 91
secure code review, 146	promiscuous mode
secure coding concepts, definition of, 144	network adapters, 440
testing methods	NIDS, 268
black-box testing, 149	propagating permissions, 375
compile-time errors, 150	proprietary information, classifying (data
dynamic code analysis, 152	sensitivity), 615
fuzz testing, 152	protocol analyzers, 415
gray-box testing, 149	broadcast storms, 441
input validation, 150-151	network adapters, 440
penetration tests, 149	NIDS, 271
runtime errors, 150	packet capturing, 440
sandboxes, 149	TCP/IP handshakes, 441
SEH, 150	Wireshark, 441-442
static code analysis, 151-152	protocols, port associations with
stress testing, 149	associated protocols table, 219-221
white-box testing, 149	Diameter, 221
threat modeling, 147	DNS, 220
trusting user input, 147	FCIP, 221
-	FTP, 219, 225

HTTP, 220	public IPv4 addresses, 180
IMAP, 220	public key cryptography, 481-483
iSCSI, 221	certificates, 484
Kerberos, 220	digital signatures, 484
L2TP, 221	ECC, 492-493
LDAP, 221	ECDHE, 492
MS-sql-s, 221	RSA, 490
NetBIOS, 220	public networks, split tunneling, 342
NNTP, 220	punch blocks, wiretapping, 293
POP3, 220	purging (data removal), 626
PPTP, 221	
RADIUS, 221	Q - R
RDP, 221	QKD (Quantum Key Distribution), 493
RPC, 220	qualitative risk assessment, 399, 402
RTP, 222	quality assurance policies, 147
SMB, 221	quantitative risk assessment, 400-402
SMTP, 220	quantum cryptography, 493
SNMP, 220	questions (end-of-chapter), exam prepara-
SNMPTRAP, 220	tion, 648
SSH, 219	101, 010
Syslog, 221	
TACACS+, 220	RA (Registration Authority), certificate
Telnet, 220	verification, 527
TFTP, 220	race condition exploits, 408
proximity sensors, physical security, 325	RADIUS (Remote Authentication Dial-In
proxy servers, 133-134	User Service)
application proxies, 264	port associations with, 221
caching proxies, 263-264	RADIUS federation, 343-345
forward proxies, 264	RAID (Redundant Array of Independent
HTTP proxies, 263	Disks)
Internet content filtering, 265	high availability, 63
IP proxies, 263	RAID 0, 555
PAC files, 263	RAID 0+1, 556
reverse proxies, 264	RAID 1, 556-557
transparent proxies, 265	RAID 5, 556-557
pseudocodes. See error-handling	RAID 6, 556-558
PSK (Pre-Shared Keys), WAP, 298	RAID 10, 556
public clouds, 194	rainbow tables, 419, 498
public information, classifying (data sensitivity), 615	ransomware, 22

CryptoLocker, 23, 26	network connections, 558
definition of, 26	servers, 560-561
preventing/troubleshooting, 35	switches, 559
RAS (Remote Access Service), 337, 340,	power supplies, 549-550
344	backup generators, 553-554
CHAP, 338-339	battery backups, 552
MS-CHAP, 338	standby generators, 553
RAT (Remote Access Trojans), 22, 29,	UPS, 551-552
202-203	RAID, 555-558
RBAC (Role-Based Access Control),	single points of failure, 547-548
364-366	succession planning, 562
RC (Rivest Cipher)	websites, 561
RC4, 488-489	reference frameworks (IT security), 634
RC5, 489	registered ports, 218
RC6, 489	registering for exams, 650
RCE (Remote Code Execution), 155, 159	relational databases
RDBMS (Relatable Database Management System, 156-157	normalization, 157
RDP (Remote Desktop Protocol), port	RDBMS, 156-157
associations with, 221	remanence (data), 8
record time offset, 631	remote authentication
recovering certificate keys, 528	RADIUS, 343-345
recovery phase (incident response proce-	RAS, 337, 340, 344
dures), 628	CHAP, 338-339
recycling/donating equipment policies, 625	MS-CHAP, 338
Red Book, 362	TACACS+, 220, 343-345
Red Hat Enterprise, Kerberos and PAM,	VPN
336	always-on VPN, 342
Red October, 24	GRE, 342
reduced sign-ons, 328	illustration of, 340
reducing risk, 398	L2TP, 340-342
redundancy planning	PPTP, 340-342
data, 555-558	RRAS, 341
employees, 562	split tunneling, 342
fail-closed, 549	VPN concentrators, 342
fail-open, 549	remote control programs, OS hardening,
failover redundancy, 548	90
networks	Remote Desktop Connection, OS harden
ISP, 559	ing, 90
network adapters, 558-559	Remote Desktop Services, 93, 336-337

remote ports, wired network/device	risk transference, 398
security, 289	security analysis, 402-403
removable media controls, 63	security controls, 404-405
removable storage/media, 62-63	vulnerability assessment, 396, 406,
removing	410-420
applications, 90-91	vulnerability management, 405-410
data, 8	GRC, 617
clearing, 626	Rivest, Ron
destroying storage media (physical data	MD5, 498
removal), 627	RC, 488-489
purging, 626	RSA, 490
services, 90-91	RJ11 jacks, wiretapping, 293
unnecessary applications/services, 90-91	RJ45 jacks, wiretapping, 293
replay attacks, 234-235, 241	RJ45 wall plates, wiretapping, 293
residual risk, 398	rogue AP (Access Points), 296
restore points, hard disks, 107	Ron's Code. See RC
reverse proxies, 264	room security. See physical security
revoking certificates	root of trust, 62
CRL, 527	rooting, 75, 135
OCSP, 528	rootkits
RFI (Radio Frequency Interference),	Alureon rootkits, 24-26
cabling, 291	definition of, 26
RFID (Radio-Frequency Identification),	detecting, 24
307	Evil Maid Attacks, 26
RIPEMD (RACE Integrity Primitives Evaluation Message Digest), 499	preventing/troubleshooting, 38, 41
risk	routers
analysis, IT security frameworks, 635	ACL, 179
assessment	Cisco routers, 178
defining risk, 397-398	content filtering, 179
impact assessment, 399	firewalls, 178
qualitative risk assessment, 399, 402	IPS, 179
qualitative risk mitigation, 400	secure configurations, 178
quantitative risk assessment, 400-402	secure VPN connectivity, 179
residual risk, 398	SOHO firewall configuration, 55
risk acceptance, 398	SOHO routers
risk avoidance, 398	configuring, 55
, and the second	default accounts, 286
risk management, 397-399 risk reduction, 398	firewalls, 178
	firewalls and, 260
risk registers, 399	

privilege escalation, 288 secure VPN connectivity, 179 WIC, 179	SCADA (Supervisory Control and Data Acquisition), HVAC (facilities security), 598, 600
RPC (Remote Procedure Calls), port associations with, 220	scanning ports, 413
RPO (Recovery Point Objective), BCP, 569 RRAS (Routing and Remote Access	vulnerabilities, 412-414 SCCM (System Center Configuration Manager), 102
Service), VPN connections, 341 RSA (Rivest, Shamir, and Adleman), 490	scheduling incremental data backups, 563-564
RSA tokens. See security, tokens	Schneier, Bruce, 489
RTBH (Remotely Triggered Blackholes),	SCP (Secure Copy), 226
230	screen locks, mobile devices, 71
RTO (Recovery Time Objective), BCP, 569	screenshots, incident response procedures, 631
RTP (Real-time Transport Protocol) and	script kiddies, 11
ports, 222 runtime errors, 150	SCRM (Supply Chain Risk Management), 399
<u>s</u>	SDLC (Software Development Life Cycle) agile model, 146
S/MIME (Secure/Multipurpose Internet Mail Extensions), 530-531	principles of, 146-148 V-shaped model, 145
SA (Secure Associations), IPsec, 534	waterfall model, 145
SaaS (Software as a Service), 193	SECaaS (Security as a Service), 193
SACL (System Access Control Lists), 372 Safe Mode	secret information, classifying (data sensitivity), 615
antivirus software, 34	secure boot option, BIOS, 61
spyware, preventing/troubleshooting, 37	secure code review, 146
sags (power supplies), 550	secure coding concepts, definition of, 144
salting, cryptanalysis attacks, 419	secure VPN connectivity, routers, 179
SAN (Storage Area Networks), NAS, 64	security
SAN (Subject Alternative Name) field, cer-	analysis, 402
tificates, 523	active reconnaissance, 403
sandboxes, definition of, 149	passive reconnaissance, 403
sanitizing mobile devices (data removal),	controls
70, 626	compensating controls, 405
SATCOM (Satellite Communications),	corrective controls, 405
wireless network security, 308	detective controls, 405
SB 1386, 617	management controls, 404
	operational controls. 404

preventive controls, 404	separation of duties
technical controls, 404	access control, 368
events	job rotation policies, 619, 622
audit trails, 451	server clusters, 561
failure to see events in security logs, 450	failover clusters, 560
SIEM, 460	load-balancing clusters, 560
logs	server rooms
application logs, 452	physical security, 323
audit trails, 451	mantraps, 589
DFS Replication logs, 452	servers
DNS Server logs, 452	Apache servers
file maintenance/security, 455-457	CVE listings, 201
firewall logs, 453	Darkleech, 201
non-repudiation, 450	authentication, 72
security events, failure to see events, 450	authentication servers (802.1X), 331
Syslog, 454-455	back office applications, securing, 143
system logs, 452	banner grabbing, 414
plans, 7	DNS servers
postures, baseline reporting, 438	altered host files, 237, 241
protocols, 529	DNS poisoning, 236, 241
IPsec, 534-535	domain name kiting, 238, 241
L2TP, 534	pharming, 237
PPTP, 533	unauthorized zone transfers, 237, 241
S/MIME, 530-531	email servers, security, 199-200
SSH, 532-533	file servers, security, 198-199
SSL/TLS, 531-532	FTP servers
templates, OS hardening, 103-104	ports and, 223
tokens, 325	protocol analysis, 443
updates, 98	security, 202-203
security zones, browsers, 135	key management, 72
SED (Self-Encrypting Drives), 64	network controllers, security, 199
segregation of duties, 405	proxy servers
SEH (Structured Exception Handling), 150	application proxies, 264
SELinux, 57	caching proxies, 263-264
sensitive data	forward proxies, 264
classifying, 615	HTTP proxies, 263
data handling (DHE), 616	Internet content filtering, 265
exposure of, 151	IP proxies, 263
legislative policies, 616-617	PAC files, 263
	<i>y</i> ,

reverse proxies, 204	HVAC snielding, 599
transparent proxies, 265	STP cabling, 599
redundancy planning, clusters, 560-561	TEMPEST, 599-600
security	shoulder surfing, social engineering
email servers, 199-200	attacks, 588-590
file servers, 198-199	SHTTP (Secure Hypertext Transfer
FTP servers, 202-203	Protocol Secure), 532
network controllers, 199	sideloading mobile devices, 75
web servers, 200-202	SIEM (Security Information and Event
standard loads, 438	Management), 460
web servers, security, 200-202	signal emanation. See data emanation
Windows Server, network shares, 457	signal jammers (wireless), 302
service packs, updates, 98	signatures
services	IDS signature-based detection, 56
backward compatibility, 91	public key cryptography, 484
cloud computing, 197	signature-based monitoring, 435-437
consolidating, 144	SIM cloning, 68, 77
disabling, 95-97	simulations/videos, exam preparation, 648
OS hardening, 90-97	single points of failure, redundancy plan- ning, 547-548
Remote Desktop Services, 93	single-sided certificates, 523
removing, 90-91	sinkholes, 230
Session layer (OSI model), 174	SLA (Service-Level Agreements), 623-624
sessions	SLE (Single Loss Expectancy), quantitative
hijacking	risk assessment, 400-401
blind hijacking, 233	smart cards, physical security, 325
clickjacking, 233	smartphones, 66
MITB attacks, 233-234, 240	access control, 75
MITM attacks, 233, 240	application security, 78
session theft, 232, 240	application blacklisting, 73
TCP/IP hijacking, 232, 240	application whitelisting, 73
watering hole attacks, 234, 240	geotagging, 74
XSS, 137	HTTPS connections, 71-72
monitoring, Computer Management, 445	key management, 72
theft of, 28	MMS attacks, 73
SFTP (Secure FTP), 225	server/network authentication, 72
SHA (Secure Hash Algorithm), 498-499	SMS attacks, 73
sharing risk, 398	transitive trust, 72
shielding, facilities security, 598	bluejacking, 69
Faraday cages, 599	bluesnarfing, 69

botnets, 68, 77	SNMP (Simple Network Management
browser security, 135	Protocol), 220, 443-445
BYOD, 74-78	SNMPTRAP, port associations with, 220
carrier unlocking, 69	social engineering attacks, 6
COPE, 74	baiting, 589-591
CYOD, 74	CA and, 527
encryption, 67	confidence tricks (cons), 588
full device encryption, 70	defining, 584
GPS tracking, 70, 74	diversion theft, 586, 590
jailbreaking, 75, 135	dumpster diving, 588-590
lockout programs, 70	eavesdropping, 588-590
malware, 27, 67, 77	hoaxes, 587, 590
MDM, 75	malicious insiders, 585, 590
offboarding, 76	mobile devices, 68
onboarding, 76	OSINT, 584
passwords, 67, 71	phishing, 586, 590
rooting, 75, 135	piggybacking, 589-591
sanitizing, 70	pretexting, 584, 590
screen locks, 71	shoulder surfing, 588-590
sideloading, 75	tailgating, 589-591
SIM cloning, 68, 77	techniques/principles, 584
social engineering attacks, 68	war-dialing, 587
storage segmentation, 75	watering hole attacks, 589-591
theft of, 70-71, 77	social media, cloud computing and, 197
wireless attacks, 69-70	software
SMB (Server Message Blocks), port asso-	anti-malware, 8, 108
ciations with, 221	antivirus software
SMS attacks, 73	Safe Mode, 34
SMTP (Simple Mail Transfer Protocol)	Trojan prevention/troubleshooting, 35
port associations with, 220	virus prevention/troubleshooting, 31, 34
preventing/troubleshooting spam	worm prevention/troubleshooting, 35
open relays, 39	badware, 37
servers, 39	crimeware, 27
Smurf attacks, 226, 239	DevOps, 146-148
snapshots	firewalls, 53
backups, 566	IPFW, 54
VM disk files, 114	iptables, 54
sniffers (network), 415-417	PF, 54
	SOHO router/firewall configuration, 55

Windows Firewall, 54	secure VPN connectivity, 179
ZoneAlarm, 54	Solitaire, Easter Eggs, 30
malware, 6, 19	SOX (Sarbanes-Oxley) act, 616-617
adware, 23	SPA (Security Posture Assessments),
anti-malware, 8, 108	baseline reporting, 438
APT, 22	spam, 25
attack vectors, 26	definition of, 26
badware, 37	filters, 38
delivery of, 26-30	firewalls, 38
exploit kits, 27	honeypots, 266
grayware, 23	identity theft emails, 26
keyloggers, 27	lottery scam emails, 26
malvertising, 23	preventing/troubleshooting, 38-41
non-malware, 24	SPAN. See ports, mirroring
ransomware, 22-23, 35	spear phishing, 586, 590
rootkits, 24-26, 38, 41	special hazard protection systems, 596
spam, 25, 38-41	spectral analyzers, data emanations, 294
spim, 25	SPI (Stateful Packet Inspection), 258
spyware, 23-24, 35-37, 41	spikes (power supplies), 550, 599
threat vectors, 26	spim, 25
Trojans, 22, 25, 29, 35, 41, 67	split tunneling, 342
unsavable computers, 40	spoofing attacks, 231-232, 240
URL hijacking, 27	ARP spoofing, 177
viruses, 20-21, 25, 31-35, 41	IP spoofing attacks, 179
websites, 27	MAC spoofing, 176-177
worms, 21, 25, 35, 41	spoofed MAC addresses, 305
ransomware, worms, 26	stateless packet filters, 259
SLDC	switch spoofing, 189
agile model, 146	sprinkler systems
principles of, 146-148	pre-action sprinkler systems, 596
V-shaped model, 145	wet pipe sprinkler systems, 595
waterfall model, 145	spyware, 23-24
spyware, worms, 26	definition of, 26
use case analysis, 634	Internet Optimizer, 26
SOHO (Small Office/Home Office) routers	preventing/troubleshooting, 35-37, 41
configuring, 55	symptoms of, 36
default accounts, 286	tracking cookies, 137
firewalls, 55, 178, 260	SQL injections, 156
privilege escalation, 288	SSH (Secure Shell), 219, 532-533

SSID (Service Set Identifiers)	stress testing, 149
broadcasting, disabling, 262	stylometry and genetic algorithms, 496
WAP, 296	subnetting, 186-187
SSL pinning. See digital certificates,	SubSeven, 22
pinning	succession planning, 562
SSL/TLS (Secure Sockets Layer/Transport	supplicants (802.1X), 331
Layer Security), 531-532	surge protectors, 108
SSO (Single Sign-On), 328-329	surges (power supplies), 550
standard loads, servers, 438	surveys
standby generators, 553	interference, 302
statements (witness), incident response	jamming, 302
procedures, 631	wireless site surveys, 302
static and dynamic analytical monitoring	switches, 175
tools, 447	aggregation switches, 177
static code analysis, 151-152	ARP spoofing, 177
static NAT (Network Address Translation), 180	DHCP starvation attacks, 177
statistical anomaly detection (IDS), 56	fail-open mode, 176
stealth viruses, 21	looping, 177
steganography, defining, 485	MAC flooding, 176, 189
storage, 62	MAC spoofing, 176-177
destroying storage media (data removal),	physical tampering, 177
627	port security, 176-177
DLP systems, 59	redundancy planning, 559
flash drives, 63	STP, 177
hard drive encryption, 64-65	switch spoofing, 189
HSM, 65-66	symmetric algorithms, 481
mobile devices, storage segmentation, 75	3DES, 486
NAS, 63-64	AES, 487-489
removable storage/media, 62-63	block ciphers, 482
USB devices, 63	Blowfish, 489
stored procedures, 157	DEA, 486
STP (Shielded Twisted-Pair) cabling, 292,	DES, 486, 489
599	IDEA, 486
STP (Spanning Tree Protocol) switches,	RC, 488-489
177	stream ciphers, 482
stream ciphers, 482	Threefish, 489
one-time pads, 493-494	Twofish, 489
RC4, 488-489	SYN floods, 227, 239
	SYN packets, TCP/IP hijacking, 232

Syslog, 221, 454-455	onboarding, 76
system failure, 6	passwords, 67, 71
system files, OS hardening, 107	rooting, 75, 135
system images, 109, 630	sanitizing, 70
system logs, 452	screen locks, 71
System Monitor, 440	sideloading, 75
system security, auditing, 457-460	social engineering attacks, 68
system VM (Virtual Machines), 111	storage segmentation, 75
_	theft of, 70-71, 77
Т	wireless attacks, 69-70
tables (rainbow), 498 tablets, 66	TACACS+ (Terminal Access Controller Access-Control System Plus), 220, 343-345
access control, 75	tailgating, social engineering attacks,
application security, 78	589-591
application blacklisting, 73	taking exams, 651-654
application whitelisting, 73	TCP (Transmission Control Protocol)
geotagging, 74	ports, 217-221
HTTPS connections, 71-72	reset attacks, 225
key management, 72 MMS attacks, 73	TCP/IP (Transmission Control Protocol/ Internet Protocol)
server/network authentication, 72	fingerprinting, 403
SMS attacks, 73	handshakes, 441
transitive trust, 72	hijacking, 232, 240
bluejacking, 69	network design, OSI model versus TCP/IP
bluesnarfing, 69	model, 175
botnets, 68, 77	tcpdump packet analyzer, 443
browser security, 135	TCSEC (Trusted Computer System
BYOD, 74-78	Evaluation Criteria), 361
COPE, 74	teardrop attacks, 229, 239
CYOD, 74	technical controls, 404
encryption, 67	technical security plans, 7
full device encryption, 70	telephony
GPS tracking, 70, 74	modems, 190-191
jailbreaking, 75, 135	network design, 190-191
lockout programs, 70	VoIP, 191
malware, 67, 77	Telnet, 415
MDM, 75	port associations with, 220
offboarding, 76	remote network access, 289

TEMPEST (Transient ElectroMagnetic	tickets (KDC), 334
Pulse Emanations Standard), 293,	time bombs, malware delivery, 29
599-600	time-of-day restrictions, user accounts, 370
templates (security), OS hardening, 103-104	TKIP (Temporal Key Integrity Protocol), 298
temporary files	TOC (Time-of-Check) attacks, 408
OS hardening, 106	top secret information, classifying (data
securing, 138	sensitivity), 615
testing	torrents (bit), malware delivery, 27
penetration testing, 407-408	TOS (Trusted Operating Systems), 97
testing programs	TOU (Time-of-Use) attacks, 408
black-box testing, 149	Towers of Hanoi backup scheme, 566
compile-time errors, 150	tracking cookies, 137
dynamic code analysis, 152	training
fuzz testing, 152	awareness training, 7, 621-622
gray-box testing, 149	users, 7, 591-593
input validation, 150-151	transferring risk, 398
penetration tests, 149	transitive access, 236, 241
runtime errors, 150	transitive trust, 72
sandboxes, 149	transmitting malware
SEH, 150	active interception, 28
static code analysis, 151-152	attack vectors, 26
stress testing, 149	backdoors, 29
white-box testing, 149	bit torrents, 27
TFTP (Trivial File Transfer Protocol),	botnets, 28
port associations with, 220	Easter eggs, 30
theft	email, 26
disaster recovery, 568	exploit kits, 27
diversion theft, social engineering attacks,	FTP servers, 26
586, 590	instant messaging, 26
mobile devices, 70-71, 77	keyloggers, 27
threat actors. See also hackers	logic bombs, 29
APT, 11	media-based delivery, 27
cyber-criminals, 11	memory cards, 27
hactivists, 11	optical disks, 27
organized crime, 11	P2P networks, 27
script kiddies, 11	privilege escalation, 29
threat modeling, 147	smartphones, 27
threat vectors, malware delivery, 26	software, 26
Threefish, 489	,

threat vectors, 26	trust
time bombs, 29	chain of (certificates), 523, 528
typosquatting, 27	web of, 529
URL hijacking, 27	Trusted Network Interpretation standard,
USB flash drives, 27	362
user error, 27	trusting user input, 147
websites, 27	Trustworthy Computing principle, 30
zip files, 26	tunneling mode, IPsec, 535
zombies, 28	tunneling protocols
transparent proxies, 265	L2TP, 534
transparent testing. See white-box testing	PPTP, 533
Transport layer (OSI model), 174	twisted-pair cabling, 290
transport mode, IPsec, 535	crosstalk, 291-292
Trend Micro OSSEC, 56	wiretapping, 293
Triple DES (Data Encryption Standard).	Twofish, 489
See 3DES	typosquatting, 27
Tripwire, 57	Tzu, Sun, 2
Trojans	U
definition of, 25	<u> </u>
GinMaster Trojan, 67	UAC (User Account Control), 140,
MITB attacks, 233-234, 240	383-384
PlugX Trojans, 25	UAV (Unmanned Aerial Vehicles), facilities
preventing/troubleshooting, 35, 41	security, 601
RAT, 22, 29, 202-203	UDP (User Datagram Protocol)
time bombs, 29	flood attacks, 227
ZeroAccess botnet, 28	ports, 217-221
troubleshooting	UEFI (Unified Extensible Firmware
ransomware, 35	Interface), updates, 108
rootkits, 38, 41	UEFI/BIOS, malware and unsavable
spam, 38-41	computers, 40
spyware, 35-37, 41	unauthorized access, 6
Trojans, 35, 41	unauthorized zone transfers, DNS servers, 237, 241
viruses, 41	unicast IPv6 addresses, 181
antivirus software, 31, 34	uninstalling. See also installing
encryption, 33	
Linux-based tools, 35	applications, 36, 90-91
Windows Firewall, 31	services, 90-91 Unix
Windows Update, 31	
worms, 35, 41	tcpdump packet analyzer, 443
	vulnerability scanning, 414

unnecessary applications/services,	access recertification, 374
removing, 90-91	Account Expiration dates, 370
unsavable computers, malware, 40	ADUC, 369
updates	applications, trusting user input, 147
anti-malware, 8, 108	authentication, 7
BIOS, 108	awareness training, 7, 621-622
browsers, 128, 135	clean desk policy, 592
critical updates, 98	educating, 591-593, 621-622
driver updates, 99	first responders (incident response proce
firewalls, 108	dures), 629
OS hardening, 98-99, 108	groups, access control, 371
security updates, 98	malware delivery, 27
service packs, 98	multiple user accounts, 371
UEFI, 108	offboarding, 620
virtualization, 115	onboarding, 620, 623
Windows Update	passwords, 376-377
OS hardening, 98-99	personal security policies, 617
preventing/troubleshooting viruses, 31	AUP, 618, 622
UPS (Uninterruptible Power Supplies),	awareness training, 621-622
108, 551-552	change management policies, 619, 622
uptime (generators), 554	due care policies, 621-623
URI (Uniform Resource Identifiers),	due diligence, infrastructure security,
spoofing attacks, 231	621-623
URL (Uniform Resource Locators)	due process policies, 621-623
hijacking, 27	mandatory vacations, 620-622
spoofing attacks, 231	offboarding, 620
US-CERT (U.S. Computer Emergency	onboarding, 620, 623
Readiness Team), mobile device secu-	privacy policies, 618
rity, 67 USB devices	separation of duties/job rotation policies, 619, 622
encryption, 63	user education, 621-622
flash drives, malware delivery, 27	PII, 616-617, 622
use case analysis, 634	privilege creep, 374
users	safety, 324
access control	time-of-day restrictions, 370
Account Expiration dates, 370	training, 7, 591-593, 621-622
ADUC, 369	
group access control, 371	UAC, 140, 383-384 usernames, 376-377
multiple user accounts, 371	vacations, 620-622
time-of-day restrictions, 370	vacations, 020-022

verifying identification. See authentication	video
vetting, 592	exam preparation, 648
UTM (Unified Threat Management), 272	incident response procedures, 631
UTP (Unshielded Twisted-Pair) cabling, 292	record time offset, 631
292	video surveillance, physical security, 323 virtualization. <i>See also</i> VM (Virtual Machines)
<u>V</u>	
V-shaped model (SDLC), 145	application containerization, 112
V2 cards, SIM cloning, 69	definition of, 109
vacations (mandatory), 620-622	emulators, 111
validation	hardware, disabling, 115
CA, 525	Hyper-V, 114
certificates, 525	hypervisors, 111-112
DV certificates, 522	network security, 115
EV certificates, 522	updates, 115
identity validation, 322	virtual appliances, 111
input validation, 150-151	virtual escape protection, 115
OV certificates, 522	virtualization sprawl, 114
vehicles, facilities security	viruses
air gaps, 600-601	armored viruses, 21
CAN, 600	boot sector viruses, 20, 34
drones, 601	definition of, 25
locking systems, 601	encrypted viruses, 20
UAV, 601	Love Bug virus, 25
Wi-Fi, 601	macro viruses, 20
vendor policies	metamorphic viruses, 21
BPA, 623-624	multipartite viruses, 21
ISA, 624	polymorphic viruses, 20
MoU, 624	preventing/troubleshooting, 41
SLA, 623-624	antivirus software, 31, 34
verifying	encryption, 33
attestation, BIOS, 62	Linux-based tools, 35
certificates with RA, 527	Windows Firewall, 31
user identity. See authentication	Windows Update, 31
VeriSign certificates, 72, 525	program viruses, 20
Verisys, 57	stealth viruses, 21
Vernam ciphers. See one-time pads	symptoms of, 33-34
vertical privilege escalation, 288	virus hoaxes, 21
vetting employees, 592	vishing, 586, 590

MAC flooding, 189 CVE, 200-201
-,,
VLAN hopping, 189 definition, 396
VM (Virtual Machines), 110, 570 managing
disk files, 114 general vulnerabilities/basic prevention
monitoring, 115 methods table, 409-410
preventing/troubleshooting spyware, 36 OVAL, 408-409
process VM, 111 penetration testing, 407-408
securing, 113-114 process of, 405-406
security, 115 programming vulnerabilities/attacks
system VM, 111 arbitrary code execution, 155
virtualization sprawl, 114 backdoor attacks, 22, 29, 153, 159
virtual machine escape, 113 buffer overflows, 153, 159
VMM (Virtual Machine Manager). code injections, 156-159
See hypervisors directory traversals, 158-159
voice recognition software, 327 DLL injections, 158
VoIP (Voice over Internet Protocol), integer overflows, 154
network design, 191 LDAP injections, 157
VPN (Virtual Private Networks) memory leaks, 154
always-on VPN, 342 NoSQL injections, 157
GRE, 342 null pointer dereferences, 154
illustration of, 340 <i>RCE</i> , 155, 159
L2TP, 340-342, 534 SQL injections, 156
on-demand VPN, 535 XML injections, 157
PPTP, 340-342, 533 XSRF, 156, 159
RRAS, 341 XSS, 156, 159
secure VPN connectivity, routers, 179 zero day attacks, 158-159
split tunneling, 342 scanning, 412-414
VPN concentrators, 342
WAP, 300 W
vulnerabilities WAN (Wide Area Networks)
assessing, 406, 410 LAN versus, 183
definition of vulnerabilities, 396 routers, 178
IT security frameworks, 635 WAP (Wireless Access Points)
network mapping, 411-412 ad hoc networks, 299-300
network sniffers, 415-417 administration interface 295-296
password analysis, 417-420 AP isolation, 303
vulnerability scanning, 412-414 brute-force attacks, 299, 305
encryption, 297-299, 303

evil twins, 29/	LSO, 137
firewalls, 302	mobile devices, 135
MAC filtering, 302	passwords, 139
placement of, 300	policy implementation, 129-131
PSK, 298	pop-up blocking, 135
rogue AP, 296	proxy servers, 133-134
SSID, 296	security zones, 135
VPN, 300	temporary files, 138
wireless network security, 295-305	updates, 135
wireless point-to-multipoint layouts, 301	user training, 133
WLAN controllers, 303	updates, 128, 135
WPS, 299	vulnerabilities/fixes, 128
war-chalking, 304	web of trust, defining, 529
war-dialing, 190, 587	web proxies. See proxy servers
war-driving, 304	web resources, exam preparation, 649
warm sites, 561	web security gateways, 265
waterfall model (SDLC), 145	web servers
watering hole attacks, 234, 240, 589-591	exploit kits, 27
web application firewalls, 262	security, 200-202
web-based SSO (Single Sign-On), 329	web shells, FTP servers, 202-203
web browsers	websites
automatically updating, 128	cold sites, 561
choosing, 127-128	exam preparation, 649
company requirements, 128	hot sites, 561
functionality, 129	HTTP connections, 71
HTTP connections, 71	HTTPS connections, 71-72
HTTPS connections, 71-72	input validation, 150-151
MITB attacks, 233-234, 240	malware delivery, 27
OS, determining, 128	pop-up blockers, 53, 57-59
PAC files, 263	redundancy planning, 561
pop-up blockers, 53, 57-59	typosquatting, 27
preventing/troubleshooting spyware, 35	URL hijacking, 27
recommendations, 127-128	warm sites, 561
security	WEP (Wired Equivalent Privacy) protocol
ad-blocking, 135	298
add-ons, 137-138	wet pipe sprinkler systems, 595
advanced security settings, 138-139	whaling, 586, 590
content filtering, 133-134	white-box testing, 149
cookies, 136-137	white hats, 9

whitelists	Windows Programs and Features window,
applications, 73, 92	OS hardening, 91
OS hardening, 92	Windows Server
preventing/troubleshooting spam, 40 services, 92	domain controller-managed IE policies, 131-132
whole disk encryption, 108	Import Policy From window, 104
WIC (WAN Interface Cards), 179	network shares, 457
WiDi (Wi-Fi Direct), 66	security templates, 104
WIDS (Wireless Intrusion Detection	Windows Update, 31, 98-99
Systems), 272	Windows XP
Wi-Fi, 77	OS hardening, 94
bluejacking, 69	Solitaire, Easter eggs, 30
bluesnarfing, 69	WinDump, 443
disassociation attacks, 305	WinPcap
facilities security, 601	WinDump, 443
vehicle security, 601	Wireshark installation, 441
vulnerabilities, 70	WIPS (Wireless Intrusion Prevention
wildcard certificates, 523	Systems), 272
Windows	wired network/device security, 285
analytical monitoring	backdoors, 288-289
net file command, 446	cabling
netstat command, 446	crosstalk, 291-292
openfiles command, 445	data emanation, 292-294
Computer Management, 445	interference, 290-291
Group Policies, accessing, 103-104	PDS, 295
hotfixes, 100	wire closets, 294
OS hardening, starting/stopping services,	wiretapping, 293-294
95-97	default accounts, 286
patch management, 101-102	network attacks, 289
Performance Monitor, 445	passwords, 286-287
Windows 7, Internet Explorer	privilege escalation, 287-288
Maintenance Security, 131	remote ports, 289
Windows 10	Telnet, 289
Internet Explorer Maintenance Security,	wireless networks, 77
130-131	Bluetooth, 306
Local Group Policy, browser security, 129	AP, 306
Windows BitLocker, 63	bluejacking, 69, 306
Windows Defender, preventing/trouble-	bluesnarfing, 69, 306-307
shooting spyware, 35	frequency hopping, 306
Windows Firewall, 31, 54	

cellular networks, 308	wireless peripherals, 66
documenting network design, 309	wireless signal jammers, 302
facilities security, 601	wireless site surveys, 302
geofences, 308	Wireshark, 415-417, 441-442
GPS, 308	wiretapping, 293-294
NFC, 306-307	wiring closets, 294
RFID, 307	witness statements, incident response pro-
SATCOM, 308	cedures, 631
third-party wireless adapter connections,	WLAN (Wireless Local Area Networks)
296	AP, 306
vehicle security, 601	bridges, 178
vulnerabilities, 70	WLAN controllers, WAP, 303
WAP	Word (MS), securing, 143
ad hoc networks, 299-300	worms
administration interface, 295-296	definition of, 25
AP isolation, 303	Nimda, 21
brute-force attacks, 299, 305	Nimda worm, 25
encryption, 297-299, 303	preventing/troubleshooting, 35, 41
evil twins, 297	WPA (Wi-Fi Protected Access) protocol,
firewalls, 302	298
MAC filtering, 302	WPA2 (Wi-Fi Protected Access version 2)
placement of, 300	protocol, 298
PSK, 298	WPS (Wi-Fi Protected Setup), WAP, 299
rogue AP, 296	wraps, integer overflows, 154
SSID, 296	WTLS (Wireless Transport Layer
VPN, 300	Security) protocol, 298-299
wireless point-to-multipoint layouts, 301	WWN (World Wide Names), spoofing attacks, 232
wireless site surveys, 302	attacks, 232
WLAN controllers, 303	X - Y - Z
WPS, 299	
wireless protocols, 298	X.509 standard, certificates and, 522
wireless transmission vulnerabilities	XaaS (Anything as a Service), 194
brute-force attacks, 305	Xmas attacks, 228
IV attacks, 304	XML injections, 157
spoofed MAC addresses, 305	XSRF (Cross-Site Request Forgery), 156,
war-chalking, 304	159
war-driving, 304	XSS (Cross-Site Scripting), 137, 156, 159,
Wi-Fi disassociation attacks, 305	234

814 zero day attacks

zero day attacks, 158-159 ZeroAccess botnet, 28 Zimmerman, Philip, 495 zip files, malware delivery, 26 zombies, malware delivery, 28 zone transfers, 237, 241, 258 ZoneAlarm, 54